



Miles Craven



CAMBRIDGE UNIVERSITY PRESS

Cambridge, New York, Melbourne, Madrid, Cape Town, Singapore, São Paulo, Delhi

Cambridge University Press

The Edinburgh Building, Cambridge CB2 8RU, UK

www.cambridge.org

Information on this title: www.cambridge.org/9780521701983

© Cambridge University Press 2008

This publication is in copyright. Subject to statutory exception and to the provisions of relevant collective licensing agreements, no reproduction of any part may take place without the written permission of Cambridge University Press.

First published 2008

Printed in the United Kingdom at the University Press, Cambridge

A catalogue record for this publication is available from the British Library

ISBN-13 978-0-521-70198-3

Cambridge University Press has no responsibility for the persistence or accuracy of URLS for external or third-party internet websites referred to in this publication, and does not guarantee that any content on such websites is, or will remain, accurate or appropriate.

Contents

Map of the Acknowled Introductio	lgements	4 6 7
Soci	al and Travel	
Unti-	Where are you from?	10
Unite2	Do you need any help?	14
Upht3	I'll have pizza, please	18
Umft4	This is your room	22
Wmitts	One first class stamp	26
Unik6	I don't feel very well	30
Unite7	Your passport, please	34
图前的8	A single room, please	38
Umitt9	When is the next train?	42
型面於10	There's so much to see!	46
(तिक्छांक्छ	71	50
⊕ Worl	k and Study	
Umit11	I'll do it straight away	52
Umit 12	When can you deliver?	56
Umit 13	I'll put you through	60
Umit: 14	Are there any questions?	64
Umit 15	What's your opinion?	68
Umit 16	I'll hand it in tomorrow	72
Review	72	76
Append	Useful language	78
Append	Pronunciation features	84
Append	Speaking strategies	85
Append	Learning tips	86
Append	Type Presentation evaluation	88
Audioscrip	ot	89
Answer ke	by .	101

Map of the book

	Unit number	Title	Topic	How to
A LANGE TO SHAPE AND	1	Where are you from?	Meeting people	 introduce yourself in formal and informal situations ask and answer questions about basic personal information begin a social conversation and respond appropriately greet people and say goodbye in a variety of ways
	2	Do you need any help?	Shopping	 ask an assistant for help in a shop or market ask questions in a clothes shop (size, price, etc.) show you understand understand numbers and prices
	3	I'll have pizza, please	Food and eating out	 order a meal in a restaurant ask about dishes on the menu talk about food and express your opinion ask about food and describe different dishes
Social and Travel	4	This is your room	Staying with a family	 greet people and make introductions understand directions understand rules ask for permission talk about a study abroad experience and give your opinion
	5	One first class stamp	Banks, post offices, and bureaux de change	 ask about and understand services in a bank ask about services and send different types of mail in a post office accept or decline services change money, ask about exchange rates and commission
- 16 617	6	I don't feel very well	Health	 explain common health problems ask for medication and understand basic instructions at a chemist's express sympathy and give advice on health problems make an appointment and confirm important details
	7	Your passport, please	At an airport	 check in at an airport and go through immigration provide information and give clear answers ask for information about transport, facilities, etc. greet friends and people you don't know
	8	A single room, please	Hotels	 ask about services and facilities in a hotel check into a hotel and talk about your room make a complaint in a hotel

	Unit number	Title	Topic	How to
Social and Travel	9	When is the next train?	Travelling by train or bus	 ask about travel details understand the time ask for and give directions check information to make sure you understand
	10	There's so much to see!	Tourism	 ask for information at a Tourist Information Office make and respond to suggestions follow a guided tour talk about places you visit on holiday
Work and Study	11	I'll do it straight away	Helping customers and colleagues	 offer to help customers take messages and pass messages on understand and follow instructions politely ask people not to do something say goodbye to visitors
	12	When can you deliver?	Goods and services	 ask about products and services make and respond to requests place an order for a product compare products and choose between alternatives
	13	I'll put you through	Phone calls	 make and receive telephone calls take and leave messages spell names and addresses, and say telephone numbers leave voicemail messages
	14	Are there any questions?	Talks and presentations	 understand the organization of a presentation or talk recognize signposts that speakers use listen for stress on important words to help you understand talk about a presentation
	15	What's your opinion?	Seminars and expressing opinions	 ask for clarification, and explain what you mean agree and disagree with others give your opinion and ask other people's opinions interrupt someone to make a point
	16	I'll hand it in tomorrow	Class schedules	 ask about and understand schedules understand announcements about lectures understand instructions for homework apologize for delays

Acknowledgements

The author would like to thank all the Cambridge University Press team involved in the development of *Real Listening & Speaking* for their commitment, enthusiasm and outstanding support; especially Nóirín Burke, Roslyn Henderson, Caroline Thiriau, Linda Matthews and Martine Walsh. Very special thanks also to Sheila Dignen, Hilary Ratcliffe and Claire Thacker for their excellent editing, and to Bell International for the use of their wonderful facilities. Finally, I would like to thank Jessica for her love, patience and support, which make all things possible.

The author and publishers are grateful to the following reviewers for their valuable insights and suggestions:

Kathryn Alevizos, UK
Steve Banfield, United Arab Emirates
Vanessa Boutefeu, Portugal
Nigel Daly, Taiwan
Rui da Silva, London
Rosie Ganne, UK
Barbara Gardner, UK
Peter Gray, Japan
Jean Greenwood, UK
Hebe Gomez, Spain
Philip Lodge, United Arab Emirates
Dr Zbigniew Mozejko, Poland
Paul Seligson, UK
Raymond Sheehan, United Arab Emirates

The publishers are grateful to the following for permission to reproduce copyright photographs and material:

Key: I = left, c = centre, r = right, t = top, b = bottom
Alamy/©Janine Wiedel Photolibrary for p. 32 /©Krzysztof
Gapys for p. 38 (c) /©Ian Dagnall for p. 48 (tl) /©World
Pictures for p. 48 (bl) /©Up The Resolution for p. 64; Corbis
Images/©Jose Fuste Raga for p. 38 (l) /©Theo Allofs/Zefa
for p. 38 (r) /©Tom Grill for p. 47 /©MedioImages for p.
54; DHL for p. 56 (c); Dinodia@LinkIndia for p. 56 (l); Getty
Images/©Dorling Kindersley for p. 48 (r); Panos/©Marie
Dorigny/Editing for p. 69; Photolibrary/©Tony Robins for
p. 18 (t) /©PhotoDisc for p. 34; Punchstock/©Bananastock
for p. 10 (tl) /©Blend Images for p. 10 (tc) /©Image 100
for p. 25 /©Somos for p. 60 /©Bananastock for p. 72; Rex
for p. 48 (br), p. 56 (r); Shutterstock/©Kharidehal Abhirama
Ashwin for p. 10 (tr) /©David Burrows for p. 16, /©Kevin
Wang for p. 48 (tr).

Illustrations:

Kathy Baxendale pp. 28, 43b, 44, 46, 49; Mark Duffin pp. 15, 17, 18, 20, 24, 34, 42, 43t, 57, 59, 73; Stuart Holmes pp. 11, 29, 40, 52; Kamae Design pp. 23, 36, 39; Katie Mac pp. 14, 21, 30, 37; Laura Martinez pp. 12, 22, 26, 38, 55, 68; Julian Mosedale pp. 19, 35, 41, 66, 71; Valeryia Steadman pp. 10, 27, 31, 62, 74

Text design and page make-up: Kamae Design, Oxford

Cover design: Kamae Design, Oxford Cover photo: © Getty Images Picture research: Hilary Luckcock

Introduction

To the student

Who is Real Listening & Speaking 1 for?

You can use this book if you are a student at elementary level and you want to improve your English listening and speaking. You can use the book alone without a teacher or you can use it in a classroom with a teacher.

How will Real Listening & Speaking 1 help me with my listening and speaking?

Real Listening & Speaking 1 contains practical tasks to help you in everyday listening and speaking situations, e.g. at the shops, in a restaurant or travelling away from home. It also gives practice of listening and speaking in a range of work and study situations. It is designed to help you with listening and speaking tasks you will need to do when communicating in English, at home or abroad.

The exercises in each unit help you to develop useful listening skills such as listening for opinions, listening for details, and listening for the main idea. There are also lots of practical speaking strategies and tasks to help you improve your ability to communicate, and pronunciation activities too.

How is Real Listening & Speaking 1 organized?

The book has 16 units and is divided into two sections:

- Units 1-10 social and travel situations
- Units 11–16 work and study situations

Every unit has:

- Get ready to listen and speak: introduces you to the topic of the unit
- Learning tip: help you improve your learning
- Class bonus: is an exercise you can do with other students or friends
- Speaking strategy: gives you useful language and strategies for communicating
- Speak up!: gives you practice of speaking in real situations
- Extra practice: gives an extra exercise for more practice
- Can-do checklist: helps you think about what you learnt in the unit

Most units also have:

- Focus on: helps you study useful grammar or vocabulary
- Did you know?: gives you extra information about vocabulary, different cultures, or the topic of the unit
- Sound smart: helps you with pronunciation

After each main section there is a review unit. The reviews help you practise the skills you learn in each section.

At the back of the book you can find:

- Appendices: contain lists of Useful language for every unit and more ideas about how to improve your listening and speaking.
- Audioscript: includes everything that you can hear on the audio CDs and gives information about the nationalities of the speakers.
- Answer key: gives correct answers and possible answers for exercises that have more than one answer.

How can I use Real Listening & Speaking 1?

The book is in two sections; Social and Travel, and Work and Study. The units at the end of each section of the book are more difficult than the units at the beginning of each section. However, you do not need to do the units in order. It is better to choose the units that are most interesting for you and to do them in the order you prefer.

There are many different ways you can use this book. We suggest you work in this way:

- Look in the Contents list and find a unit that is useful for you
- Go to Appendix 1 and look at the Useful language for the unit you want to do. You can use a dictionary to help you understand the words and expressions.
- Do the Get ready to listen and speak section at the start of the unit. This will introduce you to the topic of the unit.
- Do the other exercises in the unit. At the end of each exercise check your answers in the Answer key (only in self-study edition).
- Try to do the listening exercises without looking at the audioscript. You can read the audioscript after you finish the exercises. Some exercises ask you to respond to what you hear. You can pause the CD to give you time to say your answer.
- If your answers are wrong, study the section again to see where you made mistakes.
- If you want to do more work on this topic, do the Extra practice activity.
- At the end of the unit, think about what you learnt and complete the Can do checklist.
- Go to Appendix 1 and look at the Useful Language for the unit again.

Introduction To the teacher

What is Cambridge English Skills?

Real Listening & Speaking 1 is one of 12 books in the Cambridge English Skills series. The series also contains Real Reading and Real Writing books and offers skills training to students from elementary to advanced level. All the books are available in with-answers and without-answers editions.

Level	Book	Author
	Real Reading 1 with answers	Liz Driscoll
	Real Reading 1 without answers	Liz Driscoll
Elementary CEF: A2	Real Writing 1 with answers and audio CD	Graham Palmer
Cambridge ESOL: KET NQF Skills for life: Entry 2	Real Writing 1 without answers	Graham Palmer
,	Real Listening & Speaking 1 with answers and audio CDs (2)	Miles Craven
	Real Listening & Speaking 1 without answers	Miles Craven
	Real Reading 2 with answers	Liz Driscoll
Desir August Fra	Real Reading 2 without answers	Liz Driscoll
Pre-intermediate CEF: B1	Real Writing 2 with answers and audio CD	Graham Palmer
Cambridge ESOL: PET NQF Skills for life: Entry 3	Real Writing 2 without answers	Graham Palmer
,	Real Listening & Speaking 2 with answers and audio CDs (2)	Sally Logan & Craig Thaine
	Real Listening & Speaking 2 without answers	Sally Logan & Craig Thaine
	Real Reading 3 with answers	Liz Driscoll
Intermediate to	Real Reading 3 without answers	Liz Driscoll
upper-intermediate CEF: B2	Real Writing 3 with answers and audio CD	Roger Gower
Cambridge ESOL: FCE	Real Writing 3 without answers	Roger Gower
NQF Skills for life: Level 1	Real Listening & Speaking 3 with answers and audio CDs (2)	Miles Craven
	Real Listening & Speaking 3 without answers	Miles Craven
	Real Reading 4 with answers	Liz Driscoll
	Real Reading 4 without answers	Liz Driscoll
Advanced CEF: C1	Real Writing 4 with answers and audio CD	Simon Haines
Cambridge ESOL: CAE NQF Skills for life: Level 2	Real Writing 4 without answers	Simon Haines
	Real Listening & Speaking 4 with answers and audio CDs (2)	Miles Craven
	Real Listening & Speaking 4 without answers	Miles Craven

Where are the teacher's notes?

The series is accompanied by a dedicated website containing detailed teaching notes and extension ideas for every unit of every book. Please visit www.cambridge.org/englishskills to access the *Cambridge English Skills* teacher's notes.

What are the main aims of Real Listening & Speaking 1?

- To encourage autonomous learning by focusing on learner training.
- To help students develop listening and speaking skills in accordance with the ALTE (Association of Language Testers in Europe) Can-do statements. These statements describe what language users can typically do at different levels and in different contexts. Visit www.alte.org for further information.

What are the key features of Real Listening & Speaking 1?

- It is aimed at elementary learners of English at level A2 of the Council of Europe's CEFR (Common European Framework of Reference for Languages).
- It contains 16 four-page units, divided into two sections:
 Social and Travel, and Work and Study.
- Real Listening and Speaking 1 units contain:
 - Get ready to listen and speak warm-up tasks to get students thinking about the topic
 - Learning tip boxes which give students advice on how to improve their listening and speaking, and their learning
 - Focus on activities which provide contextualized
 - Sound smart activities which focus on pronunciation practice in particular language or vocabulary areas
 - Class bonus communication activities for pairwork and group work so you can adapt the material to suit your classes
 - Did you know? boxes which provide notes on cultural or linguistic differences between English-speaking countries, or factual information on the topic of the unit
 - Can-do checklists at the end of every unit to encourage students to think about what they have learnt
- It covers a wide range of highly practical activities that give students the skills they need to communicate effectively in everyday situations.
- There are two review units to practise skills that have been introduced in the units.
- It has an international feel and contains a range of native and non-native English accents.
- It can be used as self-study material, in class, or as supplementary homework material.

What is the best way to use Real Listening & Speaking 1 in the classroom?

The book is designed so that there is no set way to work through the units. The units may be used in any order, although the more difficult units naturally appear near the end of the book, in the *Work and Study* section.

You can consult the unit-by-unit teachers' notes at www.cambridge.org/englishskills for detailed teaching ideas. However, as a general guide, different parts of the book can be approached in the following ways:

- Useful language: Use the Useful language lists in the Appendices to preteach or revise the vocabulary from the unit you are working on.
- Cet ready to listen and speak: It is a good idea to use this section as an introduction to the topic. Students can work on these exercises in pairs or groups. Many of the exercises require students to answer questions about their personal experience. These questions can be used as prompts for discussion. Some exercises contain a problem-solving element that students can work on together. Other exercises aim to clarify key vocabulary in the unit. You can present these vocabulary items directly to students.
- Learning tips: Focus on these and draw attention to them in an open class situation. An alternative approach is for you to create a series of discussion questions associated with the Learning tip. Students can discuss their ideas in pairs or small groups followed by open class feedback. The Learning tip acts as a reflective learning tool to help promote learner autonomy.
- Class bonuses: The material in these activities aims to provide freer practice. You can set these up carefully, then take the role of observer during the activity so that students carry out the task freely. You can make yourself available to help students or analyze the language they produce during the activity.
- Extra practice: These can be set as homework or out-ofclass projects for your students. Students can do some tasks in pairs during class time.
- Can-do checklists: Refer to these at the beginning of a lesson to explain to students what the lesson will cover, and again at the end so that students can evaluate their learning for themselves.
- Appendices: You may find it useful to refer your students to these.
- Audioscripts: Occasionally non-native speaker spoken errors are included in the audio material. They are labelled Did you notice? in the audioscript and can be used in the classroom to focus on common errors.

Umit 1

Where are you from?



Get ready to lis	ten and speak	
When you meet someor Tick ✓ the adjectives that	e you don't know, do you prefer to talk or to listen?	
sociable friendly	shy 🔲	
talkative polite	easy-going	
to Useful language p. 7		
- 3		7
	The second secon	

A Listening - Introducing yourself

1	Listen to conversations
	a and b. Write a or b next to
	the correct picture (1 or 2).

2	💶 Listen again and
	complete the sentences.

l'm Jake. Samantha. Vladimir Petrov. Yoko Shirai.

3 Which conversation (a or b) is





	Formal	Informa
c		\checkmark
d		
e		
f		
g		





Did you know ...?

In the UK, people often shake hands when they first meet. In Japan, people give a bow. In France, they sometimes kiss on each cheek. How do people in your country greet each other when they first meet?

B Listening – Exchanging personal information

€3 Listen to Daniela, Joshua and Shizuka talk about themselves. Complete the chart.

	is from	is a	lives in
Daniela	<u>Italy</u>		***************************************
Joshua	***************************************	***************************************	***************************************
Shizuka	***************************************		

Focus on ... saying hello 1 Complete the conversations using the words below. How well things bad Fine going a A: Hello. How's it going ? B: Oh, not too _______, thanks. b A: Hi there. How are _______? B: _______, thanks. c A: Good morning _______ are you? B: I'm very _______, thank you. And you? 2 Which conversation is formal; a, b or c? _______

Sound smart Intonation to show interest

- - a So you work with computers?
- 2 € Listen to sentences b—g. Tick (✓) which speaker sounds more interested, Speaker 1 or Speaker 2.

1	2
	1

- q 🔲 🖺
- e 🔲 📙
- 3 Now listen and repeat. Try to make your voice move up and down to sound interested.

C Speaking - Taking the initiative

Speaking strategy: Starting a conversation

- 1 Read the conversation starters (a-d) and match them to the situations (1-4)
 - a Terrible weather today, isn't it? -
 - b Excuse me. Is anyone sitting here?
 - c I'm looking forward to the weekend.
 - d Hi. Great music, isn't it?

- 1 on a train
- 2 at a party
- 3 at work
- 4 at a bus stop

Speak up!

2 Imagine you are in these situations. Look at each picture and start a conversation. Speak your answers.

Example: a

You say: Hi. Great music, isn't it?



D Listening - Making small talk

1	Listen to Ang and Teresa have a conversation. Tick ✓ the topics they talk about.
	work
	family [
	home town
	sport
	hobbies 🔲
	holidays
	weather [7]
	gardening
2	Listen and complete these questions

-	
а	Where are you?
b	What do you ?

c Are you? d Do you have any?

e Do you enjoy your? f Do you have any plans for the?

3 (15) Listen again. Pause the recording after each question and answer with information about yourself.

Example: You hear: a Where are you from? You say: I'm from Paris.

4 Look at these parts of conversations.

A: Do you play golf?

B Yes. I love golf. How about you?

A: Where are you from?

B: I'm from Madrid. What about you?

Circle the correct answer.

We use How about you and What about you to ask the same question / ask a different question.

5 (16) Listen again. Pause the recording after each question. Answer the questions, then ask What about you? or How about you?

Example: You hear: a Where are you from? You say: I'm from Paris. How about you?



Learning tip

Remember to smile, and keep good eye contact when you are speaking to someone. This shows you are interested.

12



E Speaking - Reacting to what you hear

Speaking strategy: Responding to information

1 (15) Look at the expressions you can use to respond with interest. Listen again to the conversation between Teresa and Ang and tick ✓ the expressions you hear.

Oh yes. Oh, really? That's interesting. I didn't know that. That's good. How amazing!

Speak up!

2 (17) Listen to each statement and respond using one of the expressions above. If possible, ask a question, too.

Example: You hear: a

I'm from Manchester.

You say: Really? What's it like?

Focus on ... saying goodbye

1 Complete the conversations using the words below.

See Good now Bye

a A: Bye for now .

B: OK. Bye. ______you later.

b A: _____ night. It was lovely to see you.

B: Thanks for coming. I hope you have a safe journey.

c A: _____, then. Have a good day.

B: Thanks, bve.

2 Which conversation is formal; a, b or c?

Class bonus - class role play

Imagine you are at a party. Stand up and mingle with your classmates. Introduce yourself and make small talk. Try to sound interested and keep each conversation going by asking questions.

E bra practice

Look in the local newspaper or on the Internet to find a social event where people will speak English (for example, an event at the British Council, or a party at a language school). Take a friend and have fun!

Can-do checklist

Tick what you can do.

I can introduce myself in formal and informal situations.

I can ask and answer questions about basic personal information.

I can begin a social conversation and respond appropriately.

I can greet people and say goodbye in a variety of ways.





Do you need any help?

Do you like going shopping for clothes? Yes. I love it! Bit's OK. No, I hate it! Where do you usually buy your clothes? designer stores markets department stores catalogues the Internet Look at the picture and identify each item of	HALF PRICE P
clothing. a hat _b jeans a jacket a shirt shoes shorts a suit a sweater trousers	

_		_			_	
Δ	Ligtor	ling -	. In a	cloti	ies shor	١
	MIDLEI		ALL U	CIUUI	ica amur	b

1 (18) Carlos is from Spain. He is visiting

		ondon, and goes shopping. Listen to the onversation and tick \(\) the items he buys.
		shirt a pair of shorts a suit a suit a pair of jeans
2	6	Listen again and answer the questions.
	а	When does the sale finish? today
	Ь	How much does the shirt cost?
	C	Is the jacket in the sale?
		What is the jacket made of?
	e	Where is the jacket from?
	f	Does Carlos try on the shirt?
	g	What size is the shirt?
	h	How much does Carlos spend?

Learning tip

Before you listen, always read the questions and make sure you know what information you are listening for (e.g. a date, a name, a price, etc.).

а	Do you need any help ?
	I'm just
C	How is it?
d	Would you like toit on?
e	Ok then. I'llit.

4	Look at the expressions in exercise 3. Who do you think is speaking? Write C (customer) or S (shop assistant) for each expression (a-e)
	above.

а	<u> </u>	Ь	 C	
d		6		

Focus on ... singular and plural

Complete the sentences using is or are. a How much is this sweater, please?

5	How	much	 	 	th	ese	jeans?	1
							-	

С	 this	hat	in	the	sale?	

d E	cuse	me.	Where	***********	the	changing	rooms?
-----	------	-----	-------	-------------	-----	----------	--------

e	I like these	trousers	they	in	the sale?	?
_	1 11100 011000					

f	How much	the black shoes over there?
ı	LIOVY IIIUCII	the black shoes over there:

g What size _____ this jacket?
h Where ____ the cash desk, please?



B Speaking - At the shops

Speaking strategy: Showing you understand

1 Read this part of Carlos's conversation. Underline the expressions Carlos uses to show he understands.

Assistant: That shirt's in the sale. Today's the last day. Oh, right. Hmm. Well, I like the colour. Assistant It's £20 in the sale. The normal price is forty.

Carlos: Oh, OK. That's quite good.

Speak up!

- 2 Match the sentences (a-e) with the replies (1-5).
 - a Yes, we've got this T-shirt in your size.
 - b The changing rooms are over there.
 - c I'm sorry. We haven't got this in small.
 - d These jeans are in the sale.
 - e I'm afraid we don't accept cheques.
- 1 OK. I'll go and try this on.
- 2 Oh, right. What size are they?
- 3 Oh, right. I'll pay by credit card.
- 4 Oh, OK. I'll leave it.
- 5 OK. I'll take it.
- 3 Look at the replies. Which expression means:
 - a I'll buy it. _____ b I won't buy it.
- 4 (19) Imagine you are a customer in a clothes shop. Listen to the shop assistant and reply. Use an expression to show you understand, and say if you want to buy the item or not.

Example: You hear: a

No, I'm sorry. We haven't got this T-shirt in medium.

You say: Oh, OK. I'll leave it, then.

Sound smarti Sentence stress

In English, the important words in a sentence have more stress. This means we say them louder.

- 1 Listen to sentences a-d. Notice how the underlined words have more stress.
 - a Do you need any help?
 - b That jacket's in the sale.
 - c What size do you want?
 - d Thank you, I'll take it.
- 2 (10) Listen to questions e-j and underline the important words that have more stress.
 - e How much is this hat?
 - f Are these shoes in the sale?
 - g Where's the cash desk?
 - h Can I pay by cheque?
 - i Do you have this shirt in medium?
 - Where are the changing rooms, please?
- 3 (100 Listen again and repeat each question, adding stress to the important words.



C Listening - At a market

Kumiko is from Japan. She is shopping at a market in London. Listen and write true (T) or false (F) for each statement.

а	Kumiko wants to buy a coat.	T	е	She thinks it's a bargain.	
Ь	It costs £130.		f	The man says it's half price.	
C	It's made of leather.	*****	g	She decides to buy it for £100.	
d	It's from France.		h	She pays by credit card	

Did you know ...?

There are lots of informal words for money. In Britain people often use quid instead of pounds: This bag cost twenty quid. (Notice that quid is never plural.) In Britain, a fiver is a £5 note, and in the US a dollar is often called a buck.



D Listening - Understanding numbers; prices

1	Before you	listen, match	each price	(a-f) with a	price tag (1–6).
1	before you	llisten, match	each price	(a-r) with a	price t

Ь	ten dollars and fifty cents one ninety-nine five euros and fifty cents	1 © £3.50	2 © £2.99	3 \$4.50
d	four dollars fifty			
	three fiftytwo pounds and ninety-nine pence	4 0 \$10.50	5 €5.50	6 E1.99

2 Listen to a-f and circle the prices that you hear.

a	(£13)/ £30	d	£16 / £60
b	\$14 / \$40	е	€17 / €70
C	€15 / €50	f	\$18 / \$80

3 (13) Listen to a-f and write down the prices of these clothes.

а	T-shirt <u>£3.99</u>
b	jeans
	jacket
d	shirt
	shoes
f	jumper



E Speaking - In a clothes shop

Speaking strategy: Asking a shop assistant for help

- 1 You can use these expressions to ask a shop assistant for help. Write the words in the correct order.
 - a help / me. / you / Can / me, / Excuse / please? Excuse me. Can you help me, please?
 - b me. / help / please? / Could / Excuse / you / me,
 - c think / help / you / Do / you / could / me?

Speak up!

- 2 Number each line of the conversation in order (1-6). Then listen and check.
 - Oh, OK. Can I try them on?
 - .1. Excuse me. Can you help me, please?
 - Er, let me have a look. Here it is. They're £35.
 - Yes, of course. How can I help?
 - How much are these trousers? I can't find the price.
 - Yes, of course. The changing rooms are over there.
- 3 Listen again. Pause the recording and repeat the customer's words.
- 4 Imagine you are a customer in a clothes shop. Use the ideas below and ask a shop assistant for help.

Example: a

You say: Excuse me. Can you help me, please? How much are these shoes?



price?





medium?



where?



Class bonus

Half the class are shop assistants, the other half are customers.

Customers: Work individually. Make a shopping list of five items of clothing you want to buy. Then go shopping! Talk to different shop assistants and tell them what you want to buy. Do they have the size you want? Ask about the price. Try to buy all the items on your list.

Shop assistants: Work individually. Make a list of five items of clothing in your shop and add the prices. Are any items in the sale? Then talk to different customers. Try to sell as much as you can.

bra practice

Go to the BBC Learning English website and type 'going shopping listen' in the search box. Press enter, then click on a link that interests you. Find something to watch or listen to, and complete any exercises.

http://www.bbc.co.uk/worldservice/learningenglish

Can-do checklisti

Tick what you can do.

I can ask an assistant for help in a shop or market.

I can ask questions in a clothes shop about size, price, etc.

I can show I can understand.

I can understand numbers and prices.





Umit3

I'll have pizza, please

Gs

Get ready to listen and speak

- How often do you eat out?
- What kind of restaurants do you like to go to?
 - expensive restaurants
 - small, local restaurants
 - family restaurants
 - fast food restaurants



go to Useful language p. 79

A Listening – Ordering a meal in a restaurant

1 € Listen to these sentences. Who do you think is speaking? Tick ✓ Customer or Waiter.

	Customer	Waiter
a		\checkmark
b		
C		
d		
е		
f		
g h		
h		
i		

2 Imagine you are a customer in a restaurant. Listen to the waiter's questions. Match each question (a-e) with a reply (1-5).

- a \ 1 French onion soup, please.
- b \ 2 No, thanks. I'm full. I'll just have a coffee, please.
- c \ 3 I'll have steak, please.
- d 4 I'll have a glass of mineral water, thank you.
- e 5 Yes, I am. Thank you.

3 Listen again. Pause the recording after each question and say the correct reply.


4 Listen to the questions once more. Use the ideas below to reply.

Example:

You hear: a.

Can I get you anything to drink?

You say: I'll have a glass of orange juice, please.



Did you know ...?

British English and American English are sometimes different.

American English

British English

appetizer

= starter

entrée

main course

check

= bill

B Speaking - Understanding the menu

Speaking strategy: Asking about dishes on a menu

1 You can use the expressions in **bold** to ask someone to explain something on the menu.

Excuse me. What's a Caesar Salad?
What's in the Mexican Mixed Grill?
Can you tell me what the House Special is, please?

Speak up!

2 Look at the menu and imagine you are in a restaurant. You want the waiter to explain what these dishes are. What can you say? Speak your answers.

Example: a

You say: Excuse me. What's a Waldorf Salad?





Excuse me. What's Death by Chocolate, please?

coat?

Learning tip

If possible, prepare yourself *before* you listen or speak in English. Think of the language that you might hear, and what you might need to say.

Sound :	sma	rt	
Intonatio	n in	questi	ons

1	17	Listen	to	questions	a-f	and	notice	the	intonation	١.
---	-----------	--------	----	-----------	-----	-----	--------	-----	------------	----

Do you want dessert?	Ь	Can	I take your

- c Where do you want to sit?
- d What would you like as a starter?
- 2 Circle the correct answer to complete the rule.
 For questions that have a Yes/No answer, your voice usually goes a) ... UP/DOWN ... at the end of the sentence. For questions that begin Wh-, your voice usually goes b) ... UP/DOWN ... at the end of the sentence.

		/	×	
а	Could I have a menu, please?		1	
	What do you recommend?		•••••	
	Do you have a set menu?	*****		
	What soft drinks do you have?	*****		
	Can I have the bill, please?		•••••	
	Is service included?		*****	
	What specials do you have today?			
h	Where's the toilet, please?		*****	

C Listening - Talking about food

а	beet and vegetables	C	,,
Ь		d	

2 Listen again. What adjectives does each person use to describe their food?

a	excellent, tender, tasty	C	~~~~~~~~~~~~~~~~~~~~~~~~~~~~~~~~~~~~~~
b		d	

Focus on ______words describing food 1 Circle the adjective that does not describe each of these types of food. a salad: fresh, crunchy, (ich) c ice-cream: sweet, salty, creamy b chicken: tender, spicy, soft, tasty d sauce: mild, rich, tough 2 Look at these words and expressions you can use to describe food. Write each one in the correct column. all right, awful, delicious, excellent, not very good, OK, really tasty



D Speaking - Giving opinions about food

......

Speaking strategy: Asking for and expressing opinions

1 You can use the expressions in **bold** to ask someone about their food.

What's the soup like? How's your salad? Is the steak nice?

Speak up!

0

2 Imagine you are with some friends in a restaurant. Look at what your friends are eating. Ask them about their food.

Example: a
You say: What's your burger like?

a burger

b steak

c chicken

e spaghetti

3 Meanine you are eating these dishes. Listen to the questions from your friend, then use the ideas below to reply. Use the adjectives in Focus on ... to help you.

You hear: a What's

Example:

What's your soup like?

You say: It's very tasty.





E Listening - Fast food

In a fast food restaurant, people speak quite quickly, and often they do not use full sentences.

1	Listen to this conversation
	and complete the customer's
	order.

*******************************	cheeseburger
	fries
a small	

2 Listen again. How much does the meal cost? 5



Class bonus

Work in groups of three or four. Choose one person to be the waiter. Use the Bistro 42 menu.

Waiter: Take each person's order. Explain the dishes on the menu where necessary. Then serve your customers!

Customers: Decide what to order. Ask the waiter to explain any dishes you don't know. During the meal describe each dish.

Learning tip

In a fast food restaurant, look at the pictures around you and the words on the menu board like large, regular and small.

tra practice

Watch a cooking programme in English on satellite or cable TV, or listen to a programme about food on the radio in English. Perhaps you can find a good recipe to try out at home!

Can-do checklisti

Tick what you can do.

I can order a meal in a restaurant.

I can ask about dishes on a menu.

I can talk about food and express my opinion.

I can ask about food and describe different dishes.

I can say that I don't understand.





Umit4

This is your room



Get ready to listen and spe	ak		
When you are studying abroad, do you think it		a family or live with other s	tudents?
What are the benefits of each experience? Tick You can learn about the lifestyle and culture. You can practise your English. You can make friends easily. You can try the local food. It's relaxing and comfortable. You can get help with your homework.	CONTRACTOR OF THE PROPERTY OF	living with other students	both
• Which of these benefits are most important to	you?		

go to Useful language p. 79

A Speaking - Greetings and introductions

Speaking strategy: Meeting people for the first time

1 Paula is a student from Brazil. She is staying with a family in Ireland. Read the conversation and notice the expressions in **bold**.

Mrs Woods: Paula, I'd like you to meet my husband.

Paula: Nice to meet you, Mr Woods.

Mr Woods: Nice to meet you too, Paula. Please call me Kevin.

Mrs Woods: And **this is** my daughter, Abigail.
Paula: Hello, Abigail. **Pleased to meet you.**

Abigail: Hi. How was your trip? Paula: It was fine, thanks.

2 Write the expressions you can use:

а	to introduce someone (2 expressions)
	I'd like you to meet
Ь	when you meet someone for the first time (2 expressions)
С	to reply when someone says, 'Nice to meet you'
	to tell someone your preferred name

Speak up!

3 [22] Imagine you are staying with a family in England. You are meeting the family for the first time. Listen to the conversation and reply using the expressions above.

Example:

You hear: ...

Now, I'd like you to meet my wife, Carol. Hello. Nice to meet you.

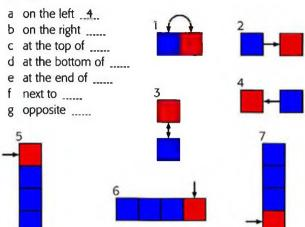
You say: a

Nice to meet you, too.



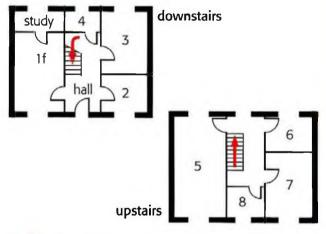
B Listening – Understanding directions

1 Match each expression (a-g) with a picture (1-7).



- 2 Mrs Woods is showing Paula around the house. Listen and write the letter (a-h) of each room in the correct place on the plan.
 - a bathroom
- d Mr/Mrs Woods' room
 - g Paula's room

- b toilet
- e Abigail's room
- h dining room
- c lounge f kitchen



3 Now listen to these sentences. Write true (T) or false (F) for each sentence.

а	<u>T.</u>	b	*****	С	 d	 е	 f	
g		h						

Did you know ...?

In the UK public toilets are often called the Ladies and Gents. You may also hear someone ask Where's the loo? In American English people say restroom or bathroom

Sound smart **Linking words together**

- 1 We often link words together when we speak.
 - Listen to sentences a and b and notice how the words are linked
 - a This is the dining room and on the right is the lounge.
 - b The kitchen is on the left.
- 2 Read sentences c-g. Underline the sounds that you think are linked. Then listen and check.
 - c My room is on the right.
 - d It's a big room with a view of the park.
 - e Teresa picked up the bag and took it upstairs.
 - f We left our coats in the kitchen.
 - g I'd like a cup of tea, please.
- 3 Listen again and repeat each sentence. Practise linking the sounds.

Focus on ... modal verbs



- 1 Read these sentences and match each modal verb in **bold** (a-d) with a meaning (1-4).
 - a I can watch TV in my room. 3
 - b I have to get up early every morning.
 - c I can't smoke anywhere in the building.
 - d I don't have to study at weekends.
 - 1 It's necessary.
- 2 It's not necessary.
- 3 It's possible.
- 4 It's not possible.
- 2 Complete these sentences using a modal verb from
 - a I have my own TV so I can watch what I
 - b I travel far to get to school. It's very close.
 - c We all keep the kitchen and bathroom clean.
 - d We _____ play loud music at night, or have any pets.
 - e We _____ go out in the evening, but we be back before midnight.
 - f I _____ cook. Meals are included in the price.

C Listening – Understanding rules

1 Listen to Mrs Woods explain some rules to Paula. Number each topic she mentions in order (1-6).

..... house key

..... washing clothes

..... using the phone

..... bathroom

1 meal times

..... Paula's room

True False

In English, people say please and thank you a lot. Always use please and thank you whenever possible when you are speaking in English.

Learning tip

2 Listen again and tick / True or False for each rule.

а	You don't have to be on time for breakfast.	\checkmark	
Ь	In the morning, you can't use the bathroom until seven o'clock.		
C	You don't have to wash your towels and sheets.		
d	You can do your washing on Saturdays.		
e	You can't use the phone to call anyone.		
f	You have to come back home before 12pm.		

D Speaking – Asking for permission

Speaking strategy: Asking for permission

1 You can use the expressions in bold to ask for permission.

Is it OK if I watch TV?

Do you think I could make a cup of coffee?

Would you mind if I invite a friend for dinner?

Speak up!

2 Use the table below to make sentences asking for permission.

Example: Do you think I could make a cup of tea?

	turn up	a bath?
Is it OK if I	go out	the washing machine?
Do you think I could	have	the heating?
Would you mind if I	use make	with some friends tonight? a cup of tea?

3 Imagine you are staying with a family. You want to do these things. Ask for permission politely.

Example: a

You say: Is it OK if I use the washing machine?



24

E Speaking - Talking about your experience

Speaking strategy: Expressing opinions

1 You can use these words and expressions to give your opinion. Write each word or expression in the correct column.

quite good really helpful	great	fantastic	terrible	very friendly	-
really helpful	OK	not very kind	good fun	a bit boring	

a ©	b ⊜	c ⊗
good fun		

Speak up!

2 Imagine you are studying English in Australia, and are staying with a family. You are telling a friend about your experience. Use the ideas below, and use the expressions above to help you.

Example: a

You say: The food at the school is terrible!

- a 8 the food at the school
- b @ meals with the family
- c @ the family
- d @ the weather

E tra practice

Think of an English-speaking country you would like to visit, and find out about studying there. Make a list of questions you want to ask, and phone the Embassy. Ask to talk to someone from the country who can answer your questions. There may also be lectures you can go to giving more information.

Class bonus

- Imagine you went on a study abroad holiday last year.
 Make notes.
 - a Where did you go?
 - b Where did you stay? (e.g. with a family, with other students)
 - c Describe the place you stayed. (e.g. How big was it? / Where was your room?)
 - d What rules were there?
 - e Did you enjoy your experience? (e.g. food, weather, classes, etc.)
- 2 Now tell your classmates.



Can-do checklist

Tick what you can do.

I can greet people and make introductions.

I can understand rules.

I can ask for permission.

I can talk about a study abroad experience and give my opinion.

I can understand directions.





Umit5





Get ready to listen and speak	
● Tick ✓ the services you use at your local post office. send mail ✓ buy stamps □ pay bills (e.g. telephone, electricity) □ exchange foreign currency □ apply for a passport □ buy telephone cards □ top up your mobile phone □	POST OFFICE
 Match each British English word or phrase (a–f) with an American one (1–6) that means the same. 	
a post b postman c recorded delivery d cheque e parcel f note 1 package 2 registered mail 4 mailman 5 check 6 mail	

go to Useful language p. 80

A Listening – Asking about services

1 **(27)** Listen to these customers. Tick ✓ where you think each person is.

	in a bank	In a post office
а		✓
b		
C		
d		
e		
f		
g		

Learning tip

Listen for key words to help you identify each place. For example, if you hear *stamps*, then it must be a post office!

2	Listen again.	What does	each	person	want
	to do?				

buy ten first class :	stamps	
open a	******************************	
check his		
send a	by	
	open a send a order a new check his send a	buy ten first class stamps open a send a to order a new check his send a by send a letter by

3 📭 🖅 Listen again and repeat each sentence.

Did you know ...?

In the USA, people say an *ATM*, but in the UK it is usually called a *cash machine* or *cashpoint*. It is also called a *Bancomat* in Italy, Switzerland and many other European countries, and an *ABM* in Canada! What is it called in your country?

26

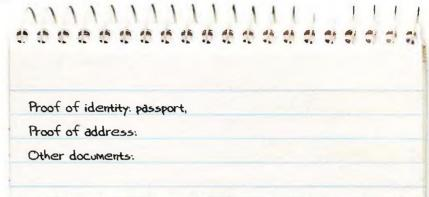
B Listening - In a bank

- 1 (Listen to a bank clerk explain how to open a new account. What documents do you need? Complete the notes.
- 2 Listen to the bank clerk. Tick ✓ the things you can do with this bank account.

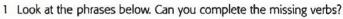
take out money 🗹
borrow money
pay in cash/cheques
have a credit card
use a cheque book 🔲
have a cash card

- 3 (Iso Listen to three short conversations in a bank. What service does each person want?
 - a open a bank account Ь C
- 4 (50) Listen again, What does the bank clerk ask each person to do?

а	fill in a form
b	***************************************
C	



Focus on ... money



- a open a bank account.
- b se a parcel
- c or a new cheque book
- d ca.....a cheque
- e ex foreign currency
- f ch.....your balance
- 2 Match each word (a-e) with a definition (1-5).
 - a transfer (v) -
 - b withdraw (v)

 - c deposit (v)
 - d loan (n)
 - e balance (n)
- 1 the amount of money you have in your account
- 2 money you borrow from a bank
- 3 to take money out from an account
- 4 to pay money into an account
- 5 to move money from one account to another

C Speaking - Using a bank account

Speaking strategy: Explaining what you want

1 (1990) You can use these expressions to explain what you want. Listen again and write the customer (a-c) next to the expression that they use.

I'd like to ____ I want to

Speak up!

- 2 Put the words in order to complete each sentence.
 - a £200 / want / pay / account / my / into / I / to I want to pay \$200 into my account. b withdraw / to / like / \$400 / I'd
 - c have to / money / abroad / send / some / I
 - d account / open / like / to / l'd / an

3 Imagine you are in a bank. Use the ideas below to make sentences explaining what you want.

Example: a

You say: I'd like to pay \$100 into my account, please.







- d £1000 → bank account in Mexico
- e new account

D Listening - In a post office

1 (1811) Listen to four conversations in a post office. What does each customer want to do? Complete the notes.

а	send three	postcards to	by	
			by	
		to		
Ы	send a	to	by	

2 Listen again. How much does each person pay?

а	£1.50
Ь	***************************************
С	***************************************
А	

E Speaking - Sending mail

Speaking strategy: Asking about services

1 (№3) Listen to the conversations again. Tick ✓ the expressions you hear.

Can I send this letter by airmail, please?
How much is it to send this parcel by airmail?
Can you weigh this for me, please?
How much will it cost to send this by surface mail?
How long will it take?

Speak up!

2 Imagine you are in a post office. Use the ideas below to ask questions.

Example: a
You say: I'd like to send a letter to Oman, please.



3 (Now listen to a post office clerk. Use the ideas below to have a conversation.

Example:

You hear: How can I help you?

a

You say: I'd like to send this parcel to Japan, please.

- a send / parcel / Japan
- b No, not urgent
- c How long / take / surface mail?
- d OK / how much / airmail?
- e How long / take / airmail?
- f OK / send / airmail



28



→ South Africa / surface mail / cost?



Portugal / air mail / how long?



weigh? / → Canada / cost?

→ Italy / cost?

F Speaking – Changing money

Speaking strategy: Accepting or declining a service

- 1 Sas Listen to conversations a-d and notice the expressions in **bold**.
 - a The commission is 2%.
 That's fine. Can I change some dollars, please?
 - b We charge £3.50 commission. Hmm. I'll think about it, thanks.
 - c One euro will get you 67 pence.

 Yes, that's OK. Here's my passport.
 - d One US dollar is 109 Japanese yen.

 I think I'll leave it, thank you.
- 2 Which two expressions do you use
 - a to accept a service That's fine,
 - b to decline a service



Speak up!

3 Now listen to the clerk in e-i and use the ideas below to respond.

Example:

You hear: e

Today's exchange rate from dollars to euros

is .75

You say: That's fine. I'd like to change \$100 into euros.

e **✓** \$100 → euros

fx

g ✓ £200 → dollars

h X

i ✓ €100 → pounds

Class bonus

Work with a partner.

Student A: You are a customer in a bank. Decide what services you want, then ask the clerk.

Student B: You are a bank clerk. Answer the customer's questions.

Then swap roles and role play a different conversation in a post office.

E bra practice

Go to a bureau de change. The person working there should be able to speak English. Ask to speak to them in English, and explain that you want to practise. If they agree, ask about the commission, the exchange rate for various currencies, and perhaps change a small amount of money!

Can-do checklist

Tick what you can do.

I can ask about and understand services in a bank.

I can send different types of mail in a post office.

I can ask about services and accept or decline them.

I can change money, ask about exchange rates and commission.





Umit6





Get ready to listen and speak
● Tick ✓ the things you do to keep healthy. take regular exercise eat fresh fruit and vegetables drink a lot of water
● When was the last time you were ill? a week ago □ a month ago □ six months ago □ a year ago □
Match each health problem (a–h) with a picture (1–8). a a cough

go to Useful language p. 80

A Listening - Health problems

1 Substantial Listen and complete these three conversations.

а
What's the matter ?
I don't very well. I've got a bad
Oh, dear. I'm to hear that.
b
wrong?
My back
you!
c
Are youOK?
Not really. I think I've got a
I hope you feelsoon.

2 Sisses Listen and check. Then look at the conversations. Find three expressions to write in each column below.

asking about someone's health	explaining a health problem	showing sympathy
What's the matter?		

B Speaking – Talking about health problems

Speaking strategy: Showing sympathy

1 You can use these expressions to show sympathy when someone is ill.

Oh, dear. I'm sorry to hear that. Poor you! How awful. I hope you feel better soon.

Speak up!

2 Listen to these six people tell you about a health problem. Reply to each person, showing sympathy.

Example: You hear: a

I walked home last night in the rain and now

I have a really bad cold.

You say: Oh dear. I'm sorry to hear that.

Focus on ... giving advice

Complete each sentence using should or shouldn't.

When you feel very ill you ...
see a doctor.
take some medicine.
continue to work.
go home and rest.

To keep healthy you ... drink lots of water.

smoke.
eat fresh fruit and vegetables.

exercise regularly.

C Speaking - At the chemist's

Speaking strategy: Asking about medication

1 You can use the expressions in **bold** to ask about medication at the chemist's.

Have you got something for sunburn? How many tablets should I take? What have you got for a headache? How much cream should I use? How often should I use the cream?

Speak up!

2 Look at the pictures. Imagine you are at the chemist's and you have these health problems. Ask for medication.

Example: a

You say: Excuse me. Have you got something for



3 (1937) Imagine you are at the chemist's. Listen to the chemist and use the ideas below to have conversations.

Example:

You hear: a

Hello. Can I help you?

You say: Yes. Have you got something for backache? You hear: Yes, you can try this cream. It's very good.

You say: OK, great. How much should I use? You hear: Just a small amount, twice a day.

- a backache / how much?
- b a sore throat / how many?
- c a temperature / how often?
- d a cough / how much?
- e sunburn / how much?

Did you know ...?

In Australia and South Africa, people go to the *pharmacy*. In British English many people say *chemist's* and in American English people say *drugstore*.

D Listening - Making an appointment

1 (1888) Adli, from Saudi Arabia, and Fernando, from Brazil, are phoning to make a doctor's appointment. Listen to each conversation and complete the information.

	Day	Time	Doctor
Adli	Thursday	***************************************	
Fernando	********	***************************************	Williams

2 Can you remember how Fernando asks for an appointment? Complete the expression below.

an appointment, please.

Sound smart the schwa /5/

The schwa is a weak sound. It is pronounced /ə/. It is very common in spoken English.

- Notice the schwas in these words. Listen and repeat. doctor water pharmacy tablet sympathy
- 3 Notice the schwas in these sentences. Listen and repeat. Have you got something for a headache? What have you got for a sore throat?

Learning tip

Focus your listening. Listen only for the information you need. For example, listen for days, times, and names.



E Speaking - Confirming an appointment

Speaking strategy: Checking important details

1 <u>Underline</u> the expression that Adli and Fernando both use to check they understand important details.

Adli: So that's Doctor Brown on Thursday at 10.30.

Receptionist: That's right.

Fernando: So that's Wednesday at 3pm, with Doctor

Williams.

Receptionist: Yes, that's fine.

Speak up!

2 (100 Listen to the doctor's receptionist and use the ideas below to make an appointment. Use your own name, and check the details using So that's

Example:

You hear: Hello. Doctor Park's surgery.

a

You say: Hello. I'd like to make an appointment, please.

- a make / appointment
- b Thursday afternoon
- c /
- d (your name)
- e confirm: Doctor Park, Thursday, 4:30

F Listening - At the doctor's

e _____ this cream every night.

f _____ to relax and rest. g _____ too hard.

Imagine you are at the doctor's, and the doctor is giving you advice. Listen to three doctors and tick ✓ True or False.

а		True	False
1	You've got a bad cold.		\checkmark
2	You should take two tablets twice a day.		
3	You should drink lots of water.		
b			
1	The doctor is not sure why you have backache.		
2	You should put some cream on every morning.		
3	You should go back to the doctor's in two weeks.		
С			
1			
2	You should stay in bed and rest.		
3	You shouldn't work for three days.		

Did you know ...?

The real name for the fluis influenza.

Class bonus

Half the class are doctors, the other half are patients.

Patients: Decide what's wrong with you (a bad cold, backache, etc.).
Go to see different doctors and explain your problem. Which doctor gives the best advice?

Doctors: Speak to various patients.
Find out what's the matter with
them, show sympathy and give
some advice.

E tra practice

Imagine you are ill. Make a list of your symptoms and then imagine you are at the doctor's. Tell the doctor what is wrong. If possible, record what you say and listen to yourself afterwards. Can you identify any areas you could improve (for example, your grammar, pronunciation, etc.)?

Can-do checklist

Tick what you can do.

I can explain common health problems.

I can make an appointment and confirm important details.

I can ask for medication and understand basic instructions.

I can express sympathy and give advice on health problems.

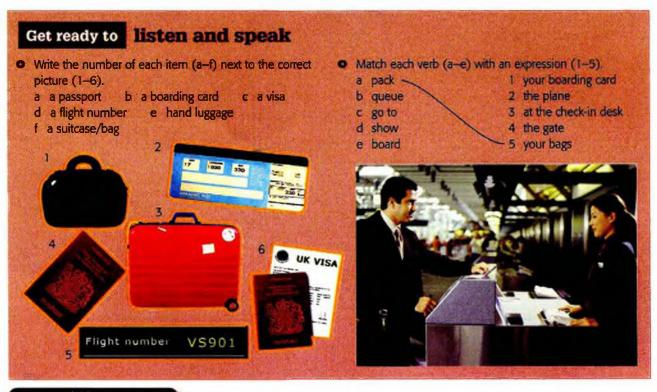




Umita7

Your passport, please





go to Useful language p. 80

A Listening - At the check-in desk

1 Da-Ho is at London Heathrow airport. Before you listen to his conversation at the check-in desk, look at the questions and guess which words are missing.

а	Can I have your	ticket	_ and _	, please?
Ь	Did you	your .		yourself?
С	How many bags a	re you		in?
d	Are there any shar	p items in y	our	?
е	Would you like an	aisle seat o	a	seat?

- 2 (42) Now listen to the conversation and complete the questions in Exercise 1.
- 3 Ma Listen again and answer these questions.

a When does the flight leave?	at 1:20
b What Gate does Da-Ho need to go to?	***************************************
c What time should he go to the gate?	

Learning tip

It is sometimes possible to guess what someone is going to say before they say it - especially in situations where people use the same language every time (e.g. checking in at an airport or hotel).

Did you know ...?

The largest airport in the world is King Khalid International Airport in Riyadh, Saudi Arabia. It covers 81 square miles. London Heathrow, the busiest international airport in the world, covers less than 5 square miles

B Speaking - Providing information

Speaking strategy: Responding to requests

- 1 You can use these expressions when you give something to someone. Listen again to Da-Ho's conversation and tick ✓ the expressions you hear.
 - a Here it is.
 - b Here they are.
 - c Here you are.
 - d Here you go. (informal)

Speak up!

2 Magine you are checking in at London Heathrow airport. Listen to the check-in clerk and use the ideas below to answer each question. Use the expressions in Exercise 1 where possible.

Example:
You hear: a
Hello. Can I have your passport, please?
You say: Yes, here it is.

a / b /

c /

d 2

e 🗸 1 bag

f X

False

g Window

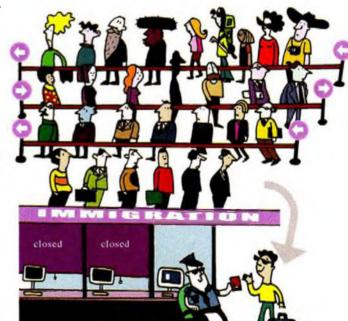
C	Listening -	- Going	through	immigration
	22000211119	~~9	unit ordan	THE PERSON OF TH

1 Da-Ho is arriving at Los Angeles International airport. He is speaking to an immigration officer. Listen and number the questions in the order you hear them (1–5).

 Where	are	you	going	to	stay?	

- What's the purpose of your visit?
- 1. Where are you travelling from today?
- How long are you going to stay in the country?
- Do you have anything to declare?

3	Da-Ho is in Los Angeles on holiday.
0	He's got a meeting tomorrow.
0	He has nothing to declare.
d	He's going to stay with some friends.
9	He's going to stay for a week.



D Speaking – Answering questions

Speaking strategy: Giving clear answers

1 Look at some of Da-Ho's answers to the immigration officer.

Where are you travelling from today?

From London.

Where are you going to stay?

At the Orlando Hotel.

- a Does Da-Ho use full sentences? YES / NO
- b Are his answers short? YES / NO
- c Are his answers clear? YES / NO

When you are giving information to an official, give short, clear answers.

Speak up!

2 (Imagine you are talking to an immigration officer. Use the ideas below to answer the immigration officer's questions.

Example: You hear: a

Where are you travelling from today?

You say: From Cairo.

a from Cairo b business c nothing

d Hilton Hotel e 2 weeks

E Speaking – At the Information desk

Speaking strategy: Asking for information

1 Underline the expressions you can use to ask for information.

Excuse me. Where can I get a taxi, please? Where can I hire a car? Where can I find a bureau de change?

Where's the bus station, please?

How can I get to the city centre?

Focus on ...

a straight ahead 3

locations

Can you recommend a good hotel?

Speak up!

2 Imagine you are at an information desk at an airport. Use the ideas below and ask for information.

Example: a

You say: Where can I get a bus to the city centre?




- b change money?
- c bus station?





recommend / city centre?





Match each expression (a-f) with a picture (1-6).

d next to

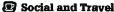






Learning tip

When you want to get someone's attention, it is important to be polite. Do not immediately ask your question, but begin by saying Excuse me. To be very polite, you can say Excuse me. I wonder if you can help me.



F Listening - At the meeting point

1 Listen to two conversations at an airport Arrivals hall. Match each conversation (a or b) to the correct picture (1 or 2).





2

2 Me Listen again to the language the people use. Make notes.

	to greet each other	to make an offer	to say thank you
Conversation a Conversation b	Pleased to meet you.	***************************************	***************************************
	***************************************	***************************************	***************************************

3 Which conversation is:

in	formal	formal	
	O. I. I. IOI	 1011101	

Class bonus

With your partner, role play different conversations at an airport.

Student A: You are a clerk at an airport check-in desk. Ask the passenger questions and check their passport.

Student B: You are an airline passenger. Answer the questions and show your passport.

Then swap roles and role play a different conversation at the information desk and immigration.

E tra practice

Listen again to recording 45 from section D. Imagine you are going through immigration and a customs officer stops you to ask some questions. This time, answer each question using your own ideas.

Can-do checklist

Tick what you can do.

I can check in at an airport and go through immigration.

I can provide information and give clear answers.

I can ask for information about transport, facilities, etc.

I can greet friends and people I don't know.





Umit8

A single room, please



	Get ready to listen and speak
•	Do you travel often? © Yes, often. © Sometimes. ® No, hardly ever.
•	When you are away from home, where do you think is the best place to stay? at large hotels at small friendly hotels at a bed & breakfast with friends
	MOTEL

go to Useful language p. 81

A Listening - Making a reservation

1 Listen to these sentences. Who do you think is speaking? Tick / Receptionist or Guest.

	Receptionist	Guest
а		\checkmark
b		
C		
d		
е		
f		
g		
g h		

2 Juan Carlos is travelling in Germany. He goes into a hotel in Berlin to book a room. Listen to the conversation and complete each question he asks.

3	How much is a <u>single room</u> , p	lease?
C	Do you have any	?
С	Are the rooms?	
d	Isincluded?	
9	How far is it to the	from here?

3 Mean Now listen again and write the answer to each question (a-e).

a <u>e60</u> D C e	a	€60	Ь		C	************	d		e		
--------------------	---	-----	---	--	---	--------------	---	--	---	--	--



B Speaking – At the check-in desk

Speaking strategy: Confirming details

1 Look at the conversations. Notice how the guest turns a statement into a question to check details.

Guest: The room's got a view, hasn't it?

Receptionist: Yes, that's right.

Guest: Breakfast is included, isn't it?

Receptionist: Yes, that's correct.

Speak up!

2 Number each line of this conversation in order (1-5).

..... Thank you. It's a non-smoking room, isn't it?

..... Good. And breakfast starts at 6.30, doesn't it?

..... Yes, 6.30, that's right. Enjoy your stay.

Yes, that's correct. All our rooms are non-smoking.

...1. Here's your room key. Your room is 254.

3 Listen and check. Then listen again. Pause the recording and repeat the guest's words.

4 Imagine you are going to stay in a hotel.
Use the ideas below to check details about your booking.

Example: a

You say: It's a non-smoking room, isn't it?

a non-smoking room?

b breakfast included?

c on the first floor?

d dinner starts at eight?

e a single room?

f got a shower?

Learning tip

When you speak in English, don't worry about making mistakes. Keep talking! Don't stop to think or try to translate what to say in your head.

Focus on ... making statements into questions

ab le

Make each statement a question by adding hasn't it? or isn't it?

a It's a double room, isn't it?

b It's got a bath,

c My booking is for three nights, ____


d My room's on the ground floor,

e The room's got a mini bar,

f The check-out time is eleven o'clock, _____

g The room's got a TV,

Did you know ...? People describe which floor of a building you're on in different ways in different countries. Britain, Hong Kong, Australia,



C Listening – Describing your room

1 See Listen to four people each describe their hotel room. Match each person (a-d) with a room (1-4).







False

1







2 (Listen again. Write the comments (a-j) next to the person who makes them.

а	It	has	а	hath	and	а	shower.
a	11	ı ıas	а	Paul	anu	а	SHOWEL.

- b It's a bit small.
- Aiko _____ c There's also a hair dryer, and an iron and ironing board.
 - d There's a nice view over the park.
- Ulrike _____ e The TV has lots of movie channels.
 - f It's pretty big and there's a nice balcony.
- Rashid _____ g The bed's huge.
 - h I can make tea and coffee, too.
- Marc i There's a mini-bar.
 - j The air-conditioning is really good.

D Listening - Hotel facilities and services

1	• John from London is checking into a hotel in
	Brazil. He asks about facilities in the hotel. Listen to the
	receptionist and tick ✓ the facilities that she mentions.

- café 🗸 restaurant 🗌 swimming pool 🗎 fitness centre 🗌 bar 🗍 gift shop 🗍 business centre 🖂 car parking 🗍
- 2 (► Listen again and tick ✓ True or False for each statement.
 - a Breakfast is from 7.30 to ten every morning.
 b The café is next to the gift shop.
 c There is an Italian restaurant on the fourth floor.
 - d The bar closes at 2am.
 e The fitness centre is on the ground floor.

- 3 Read the questions that John asks. Then listen again to the replies the receptionist gives. Write the number of each question (a-f) next to the correct reply (1-6).
 - a Do you have internet access here?
 - b Can I have a wake-up call?
 - c Is room service available?
 - d When's the check-out time?
 - e Do you have a laundry service?
 - f Can I have a newspaper in the morning, please?

1	d.	2	*****	3	
4		5		6	



E Speaking – Dealing with problems

Speaking strategy: Making a complaint

1 You can use the expressions in bold to complain about your room.

Sorry to bother you, but there's no towel in my room. I'm afraid that the light in my room doesn't work. Sorry, but my room is too cold.

Speak up!

2 Imagine you are a guest in a hotel. Look at these problems and think of what you can say. Then complain to the hotel manager. Speak your answers.

Example: a

You say: Sorry, but my room is very noisy. I think someone is playing music next door.



- 3 Now look at these problems and complain to the hotel manager. Speak your answers.
 - a There's no hot water in your bathroom.
 - b You asked for a room with a bath, but there is only a shower.
 - c The television doesn't work.
 - d The bathroom is dirty and the toilet won't flush.
 - e You ordered a meal from room service an hour ago, but you are still waiting.

Sound smart /dib/

1 Listen and notice the way do and you are linked.

Do you /dja/ have internet access? What time do you /dja/ serve breakfast?

Do you /dja/ have any non-smoking rooms?

What restaurants do you /dja/ have? Do you /ejb/ have a room with a view?

2 Listen again and repeat each sentence. Practise the pronunciation of /dia/.

Class bonus

Make a group of three. Each choose one of the characters below. Decide why the guest is unhappy, and plan a conversation. Practise first, then role play your conversation to the class. an unhappy hotel guest a manager a receptionist

5ra practice

Phone a large international hotel in your area. Ask about the facilities and services they have. Speak in English and use the language in this unit to help you.

Can-do checklist

Tick what you can do.

I can ask about services and facilities in a hotel.

I can make a reservation in a hotel.

I can check into a hotel and talk about my room.

I can make a complaint about common problems in a hotel.





When is the next train?



Get ready to listen and speak

- How often do you use public transport? every day
 - quite often not very often
- Match each type of transport (a-h) with a picture (1-8). Which do you like to use?
 - a train b coach c bus d metro e car f bicycle g taxi h tram



go to Useful language p. 81

A Speaking – At the train station

Speaking strategy: Buying a ticket

1 Stephen is buying a ticket at Singapore airport. Complete the conversation using these questions.

Can I have a single to the city centre, please?

How long does it take?

What time's the next train?

Which platform does it leave from?

Clerk: Next, please.

Stephen: a Can I have a single to the city centre, please?

Clerk: A single? Of course, here you are.

Stephen: b _____

Clerk: Usually about thirty minutes.

Stephen: c _____

Clerk: The next train's at 3.15

Stephen: d _____ Clerk: Platform 3. Over there.

Stephen: Thank you. Clerk: You're welcome.



Speak up!

- 2 Listen and check. Then listen again. Pause the recording after Stephen speaks, and repeat his words.
- 3 **f** Imagine you are at London King's Cross station. Listen to the ticket clerk and use the ideas below to have a conversation.

Example:

You hear: Next, please.

You say: I'd like a return ticket to Cambridge, please.

- a return ticket / Cambridge
- b how much?
- c how long / take?
- d next train?
- e which platform?



B Listening - Times

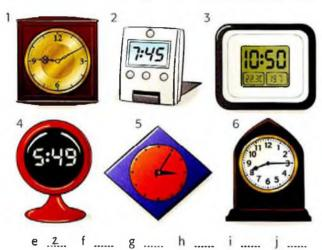
1 Listen to announcements a-d and complete the information.

	King	's Cross st	ation
Tra	ain to	Time	Platform
a	Edinburgh	7.45	
b	York		
C	Cambridge		
d	Liverpool		

Did you know ...?

In the UK, the metro is called the underground or the tube. In the USA it is called the subway.

2 Listen to announcements e-j. Match each announcement (e-j) to the correct time (1-6).



3 (167) Stacey works in South Africa. Look at her diary and listen to her talk about her day. Write the times in the diary.



Focus on ... understanding the time

1 Look at three different ways you can say the time in English.



- a ten past twelve
- b ten minutes past twelve
- c twelve ten

In American English people also say ten after twelve.

- 2 Match the times (1-8) to the clocks (a-h).
 - 1 a quarter past ten h
 - 2 twenty-five to nine _____
 - 3 seven twenty
 - 4 a quarter to two
 - 5 ten past four
 - 6 twelve thirty

 - 7 nine fifty-five
 - 8 twelve twenty-five _____
- 3 Now look at the times below. Say each one.

















C Listening - Following directions

1 Listen to conversations a and b and complete these directions.

a	You go	along	Nether Street a	nd	
	You turn		and go	t	the
	bank The				

2 Look at the map and listen to conversations c-f. Follow the directions and write the name of each place you arrive at. Begin at You are here.

C	post office
d	
e	
f	

Focus on ... giving directions

Use the words below to complete the expressions for giving directions.

miss along on far turn past

2	Co	along	thic	road
d	GO	αιογια	. นาเธ	IUdu

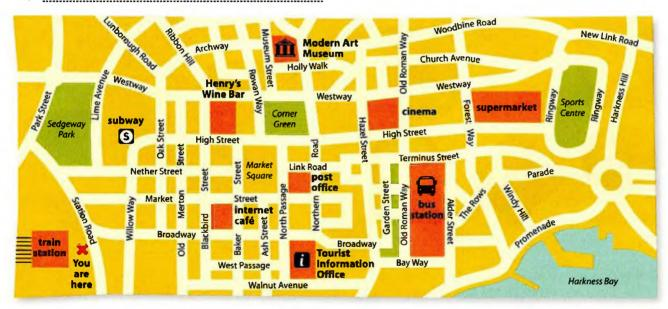
right/left by the traffic lights.

Go _____ the bank.

d It's _____your right/left.

e It's not _____.

f You can't _____it.



Sound smart Intonation

You can repeat important information back to someone to check that it is correct. Make your voice go up at the end to make a question.

- 1 Listen to these two short conversations. Notice how B's voice goes up at the end to check.
 - A: Go along here and turn left. The bus station is on the corner.
 - B: On the corner?
 - A: Yes.
 - A: The post office is past the bank on the left.
 - B: OK, so past the bank on the left?
 - A: Yes.

- 2 Say each expression below as a question, making your voice go up at the end.
 - a At 10 o'clock?
 - b On the left?
 - c It leaves in three minutes?
- d At 4.15?
- e On Park Road?
- 3 See Listen to these statements and reply. Check the important information by repeating it as a question.

Example:

You hear: a

Go along here and turn left. The train station's on the right.

You say: On the right?



D Speaking - Finding your way

Speaking strategy: Asking for and giving directions

1 <u>Underline</u> the expressions you can use to ask for directions.

Excuse me. Where's the bus station, please?
Excuse me. I'm lost. How do I get to the Art Museum?
Can you tell me where the Beach Hotel is, please?

Speak up!

2 Rearrange the words to make questions asking for directions.

а	you / me / tell / where / library / Can / the / is / please	
Ь	Can you tell me where the library is, please get / to / city / How / I / centre / do /the	- 1
c	Tourist / Where's / please / Office / the / Information	. 1
d	the / hospital / me / tell / where / Can / please / you / is	- 1

3 Imagine you are lost. Ask for directions to these places.

Example: a

You say: Can you tell me where the cinema is, please?

- a the cinema
- b the train station
- c the internet café
- d the nearest supermarket
- e the Tourist Information Office
- 4 Look at the map on page 44. Imagine you are at You are here. Listen to five people ask for directions. Pause the recording after each one and give directions to the place.

Example:

You hear: a

Can you tell me where the subway is, please?

You say: You turn right into Broadway, then turn left into Willow Way.

It's on the left.

Learning tip

Try to think in English as much as possible. Whenever you have some free time, think of what you can say in different situations. For example, imagine a tourist stops you in the street and asks you a question. What could they ask? How could you answer?

E bra practice

Go to the BBC Learning English website and type 'train listen' in the search box. Press enter, then click on a link that interests you. Find something to watch or listen to, and complete any exercises. http://www.bbc.co.uk/worldservice/learningenglish

Class bonus

Work with a partner. Look at the map on page 44. Choose a place to start, then take turns asking for and giving directions to other places on the map.

Can-do checklist

Tick what you can do.

I can ask about travel details.

I can understand the time.

I can ask for and give directions.

I can check information to make sure I understand.

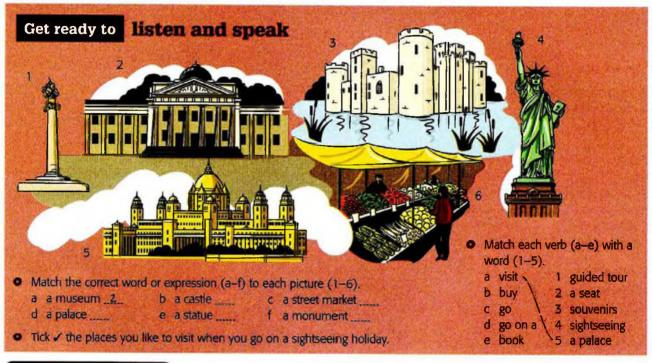




Umiti10

There's so much to see!





go to Useful language p. 80

A Listening - At a Tourist **Information Office**

- 1 (James is visiting Hong Kong. He is at a Tourist Information Office. Listen and complete the questions he asks. Then listen and repeat.
 - a Are there any good markets here? b What _____ do you recommend? c Where's the best place to _____? d Are there any ______1 can visit near here? e Is there a _____I can go on?
- 2 (Now listen to the assistant in the Tourist Information Office and match each answer (1-5) with a question (a-e).

1	d	2		3	4	5
•		-	*****	J		J

Focus on ... there is/there are

Complete each sentence with There's a. There are is there a or Are there any

mere ore, is there o o	True dicie driy
a 1s there a	_ market near here?
Ь	large castle in the town.
c	good shops?
d	some large parks.
е	theatre?
f	_ two art galleries.
g	monuments worth seeing?
h	12th Century bridge

Class bonus

- 1 Make a list of interesting things to see in your home
- 2 Work with a partner.

Student A: Imagine you work in a Tourist Information Office. Answer your partner's questions.

Student B: You are a tourist in your partner's home town. Find out what there is to do.

When you have finished, swap roles.

B Listening – Planning your visit



1	€ Listen to Jim and Denise talk about what to do in New York. Tick ✓ the places that they mention.
	the Statue of Liberty
2	Listen again. Which three places do they decide to go to?

Did you know ...?

People from New York are called *New Yorkers*. American jazz players in the 1930s called a city an *apple*. Of course, New York was *The Big Apple*. Many people still use this name today.

C Speaking - Deciding what to do

Speaking strategy: Making and responding to suggestions

1 Look at these extracts from Jim and Denise's conversation. <u>Underline</u> the expressions they use to make suggestions.

Why don't we go to the Statue of Liberty?
How about going to the Metropolitan Museum of Art?
What about going to Central Park?
Let's go there first.

- 2 You can use these expressions to respond to a suggestion. Match each group of expressions a-c to a meaning 1-3.
 - a That's a good idea. That sounds great. That's fine with me.
 - b It's up to you. I don't mind.
 - c I'd rather not do that today. I don't really want to do that. I'd rather do something else.
 - 1 I don't agree. _c_
 - 2 You can choose.
 - 3 lagree.
- 3 € Listen again to Jim and Denise's conversation.

 Tick ✓ the expressions from Exercise 2 that you hear.

Speak up!

4 Imagine you are visiting New York with a friend. Suggest visiting these places. Speak your answers.

Example: a

You say: How about going to the Statue of Liberty?

- a the Statue of Liberty
- b the Guggenheim Museum
- c the Empire State Building
- d the Metropolitan Museum of Art
- e Central Park
- f Times Square

D Listening - Looking around



- 2 (165) Listen again and write the number of the correct attraction next to each fact.
 - a This is where the first white people arrived in Australia in 1788. 1
 - b You can get a great view from here.
 - c It opened in 1973.
 - d You can go on a guided walking tour.
 - e It's one of the biggest in the world. _____

Sound smart Using stress to respond to suggestions

1 (Listen to these sentences and notice the stress on the underlined words.


That's a good idea. I don't mind. That sounds great. It's up to you. i don't really want to do that. That's fine with me. That sounds fun. I'd rather do something else.

2 Listen again and repeat. Try to copy the same stress.

3 Look at these expressions you can use to react to something you see. Listen again and tick ✓ the expressions you hear.

It's great! It's wonderful! How amazing! It's fantastic! It's huge! How beautiful!

Fo	cus	on	•••
adj	ectiv	es	



2 Write the adjectives in the correct column, Positive or Negative.

wonderful terrible awful fantastic marvellous disappointing dreadful great amazing disgusting

Positive	Negative
wonderful	terrible

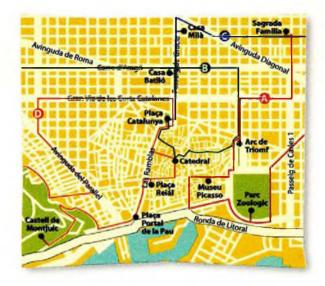
000000000000000000000000000000000000000	

48

E Listening - A guided tour

- 1 (100) Look at the map and listen to this tour guide on a tour bus in Barcelona. Which route does the bus take?
- 2 **(№7)** Listen again and tick ✓ True or False for each statement.

		True	False
a	Las Ramblas is two kilometres long.		
Ь	Gaudí only designed the furniture in Casa Battlo.		
c	Casa Milà was originally a police station.		
d	Casa Milà was built in 1910.		
e	Work on the Sagrada Familia began in 1882.		
f	Gaudí died before the cathedral was finished.		



F Speaking - Talking about your experiences

Speaking strategy: Describing places you know

1 You can use these expressions to describe a place you are visiting.

The people are very friendly. The food is great.

It's very quiet. It's quite expensive.

The hotel is a bit disappointing.

There's a lot to see.

E Gra practice

Think of an English-speaking country you would like to visit, and find out what you can see and do on holiday there. Watch a travel programme about it in English on satellite or cable TV. Listen to a radio programme in English about going on holiday there. Contact the nearest official Tourist Informatin Office and ask if they have any video material to watch in English. There may also be lectures you can go to for more information.

Speak up!

2 Imagine you are visiting Barcelona. Use the ideas below to talk about the city. Use the adjectives in Focus on ... to help you.

Example: a

You say: The food is OK. It's quite nice.

- a food ⊕ b people ⊕ c night life ⊕
- d prices ⊗ e hotel ⊗ f things to see ©
- g beach @
- 3 Think of a place you know well. Describe it, using the words and expressions above to help you.

Learning tip

If possible, record yourself speaking. Then listen and think about things you can improve. Is your pronunciation clear? Can you hear any errors?

Can-do checklist

Tick what you can do.

I can ask for basic information at a Tourist Information Office.

I can make and respond to suggestions.

I can ask follow a guided tour.

I can talk about places I visit on holiday.





Keview 1

Units 1-10



Section 1

Listen and reply to each statement you hear. Circle your answer.

1 a b c	Yes, please. How much is this shirt? I'm very well, thank you. What's the problem?
	Yes, you are. Yes, I am. No, thank you.
3 a b c	I'm fine, thanks. Yes, it is, isn't it? Pleased to meet you, too.
4 a b c	Sure. Go ahead. Oh, not too bad, thanks. Yes, I do.
5 a b c	Three, please. Yes, please. Yes, I would.
6 a b c	No, thank you. How about you? Yes, here you are.
7 a b c	
_	I don't mind. Me too. It's great!
9 a b c	Really? Excuse me.
1(a) See you later.

Section 2

Read each situation. Then listen and tick 🗸 the best answer.

1	You are in a shop but you don't know where to pay. What do you say?
	a b c
2	You want to use your friend's mobile phone. What do you say?
	a b c
3	You have a bad cough and decide to go to a chemist. What do you say?
	a b c
4	You are at a party but you don't know anyone. Someone is standing next to you. What do you say?
	a b c
5	You find some shoes in a shop but decide they are too expensive. What do you say?
	a b c
6	You have finished your meal in a restaurant. What do you say?
	a b c
7	You go to a bank to deposit a cheque. What do you say?
	a b c
8	You want to introduce your colleague Helen to a group of friends. What do you say?
	a b c
9	You like a pair of jeans but you think they might be too big. What do you say?
	a b c
10	You want to change some money but the commission is too high. What do you say?
	a b c

b How's it going? c How are you?

Section 3

Read each situation and circle your answer.

- 1 What is the best way to introduce yourself at a party?
 - a Say hello and give your full name.
 - b Say hello and give your first name only.
 - c Just say hello.
- 2 When you want to check important details, should you ...
 - a wait and then repeat the important information back to the speaker?
 - b make notes and check later?
 - c interrupt the speaker to ask them to repeat?
- 3 Which of these expressions can you use to give someone some advice?
 - a I think you should ...
 - b Do you think you could ...?
 - c Would you mind ...?
- 4 What should you say if someone says a word or expression you don't understand?
 - a Sorry, what do you mean?
 - b I can't understand what you are saying.
 - c Can you speak a bit more slowly, please?
- 5 Your hotel room is too dark and you call reception. What is the best thing to say?
 - a Come and replace the light.
 - b Sorry, but the light in my room doesn't work.
 - c Please repair the light in here.
- 6 When an immigration officer asks you for information, should you ...
 - a reply, then ask a question?
 - b answer and give as much detail as possible?
 - c give only the information they ask for?
- 7 You are on a bus. It's hot and you want to open a window. What should you say to the person next to you?
 - a Would you mind if I open a window?
 - b I want to open a window.
 - c I'm going to open this window.
- 8 A friend suggests going to a museum. Which is the most polite way to say you don't want to go?
 - a No, I don't want to do that.
 - b I'd rather not do that.
 - c That's a terrible idea.
- 9 Which of these is not a good topic for making small talk?
 - a family
 - b weather
 - c politics
- 10 Which sentence is most polite?
 - a I'll take your bag.
 - b Give me your bag.
 - c May I take your bag?

Section 4

Read each statement and write a possible reply.

1	Why don't we go to the art gallery?
2	I'm afraid we don't accept cheques.
3	What would you like for the main course?
4	How was your trip?
5	I've got a terrible cough.
6	You booked a double room for three nights?
7	Excuse me. Where's the nearest bank?
8	Look. There's the Empire State Building!
9	I'm looking forward to the weekend.
10	What's the purpose of your visit?

I'll do it straight away





go to Useful language p. 82

🔼 Listening – In an electrical shop

- 1 Rita Avre works in an electrical shop in South Africa. Listen to three conversations and write the number of each conversation (a-c) next to the correct picture above (1-3).
- 2 Listen again and tick / the expressions Rita uses to offer help.

 - a May I help you? ____ c Would you like some help? ____
 - b Can I help you? ____
- d Do you need any help?

- 3 (12) Complete these expressions Rita uses to offer help. Then listen again and check.
 - a Let me show you the way.
 - b _____ give you a new catalogue.
 - c _____show you?

Speaking - Helping customers

Speaking strategy: Offering help

1 <u>Underline</u> the expressions you can use to offer help.

Let me help you. I'll give you a hand. Shall I help you?

Speak up!

2 13 Imagine you work in a shop. Listen to these customers, and use the ideas below to offer them help.

Example:

You hear: a

Excuse me. How much are these?

You say: They're \$20, Let me give you a new price list.


- a \$20 / give you a new price list
- b don't worry / find another one
- c over there / show you the way
- d that's OK / get another one
- e help you / take it to your car

C Listening – Taking short messages

1 Five colleagues give Rita messages to pass on. Listen and complete her notes.

а

Ċ



d

Kevin – email this month's _____ to Chris ASAP.

Sue - don't forget
the _____ at
____ with
Judith.

Joseph - give Chris the for the store cupboard.

2 Now listen to Rita pass on each message. Write which message (a—e) she passes on in each conversation (1–5).

Conversation 1 _d_

Conversation 2 _____
Conversation 3

Conversation 4

Conversation 5

3 Ms Imagine you are at work. Some colleagues call you and leave messages for these people. Listen and write each message.

а	David	call Mr Brown.
1	-1	

- b Chris
- c Helen _____
- d Lisa
- e George

Learning tip

When you listen and take a message, only note the important information. You don't need to write in complete sentences. Keep it short, and try to use abbreviations.

Speaking – Helping colleagues

Speaking strategy: Passing on messages

1 You can use the expressions in **bold** to pass on messages.

Chris **wants you to** email the sales report to him. He **said** it's very important.

Speak up!

2 Use the notes on the right and the expressions in Exercise 1 to pass on these messages to your boss.

Example: a

Your note: Steven - call him.


You say: Steven wants you to call him.

Phone messages:

- a Steven call him.
- b George send sales figures to him.
- c Mikael (sales department) phone him. It's urgent!
- d Mr Lee meet him in conference room at 2 pm. Important!
- e production manager prepare report for her.

E Listening – Following instructions

1 (17) Imagine you are at work. Listen to five managers give you some instructions. What does each person want you to do? Complete the missing information.



201	-
	-

Class bonus

- 1 Work with a partner. Give your partner three messages to pass on to other classmates.
- 2 Listen to the messages your partner wants you to pass on. Take notes.
- 3 Find the classmates and give each classmate the message.

- 2 (17) Listen again. Tick / the expressions you hear.
 - a Can you
 - b Would you

TO do

..... next Tuesday ...

c ask bob if he can _____

to come to next week's _____

= 3

= =

=

=

=

=

- c Could you
- d Will you
- e Would you mind

F Speaking – Social English

Speaking strategy: Saying goodbye to visitors

- 1 (18) Listen to conversations a and b. Complete these expressions you can use to say goodbye to visitors.
 - a A: Well, I'd better go now.
 - B: Well, it was areat to see you. Thanks very much for ______.
 - b A: I have to leave now, I'm afraid.
 - B: Well, I to see you again soon. Have a safe



E tra practice

Think about a local shop you often go to and make a list of the products and services they supply. Then imagine a friend asks you about the shop. Talk about it, and if possible record what you say. Listen to yourself afterwards. Can you identify any areas you could improve (for example, your grammar, pronunciation, etc.)?

Speak up!

2 Now listen to some more visitors (c-f). Use the expressions in Exercise 1 to say goodbye.

Example: You hear: c

I have to go now to catch my train.

You say: OK. Have a safe journey.

Can-do checklist Tick what you can do. I can offer help to customers. I can understand and follow instructions. I can take short messages and pass messages on. I can politely ask people not to do something. I can say goodbye to visitors in a variety of ways.

Umit12 When can you deliver?



Get ready to listen and sp How often do you buy something from a mail order catalogue? go shopping online? receive a parcel in the post?	very often	quite often	not very often	
	38 38			
go to Useful language p. 82 A Listening – Asking abor products and services	ut			

Supplies. Tick / the things they ask about.	Did you know?
computers pens envelopes photocopiers printer cartridges files	The largest delivery company in the world is DHL. It employs over 350,000 people.
2 •• Which things does the company not sell?	
3 Now listen to five people ask about services. Complete the questions they ask. a Do you computers? b Can you give me a? c Do you for delivery? d Could you send it by delivery, please? e When can you? 4 111 Listen to the replies to the questions above. Match each reply (1–5) with a question (a–e).	Focus on some/any Complete the dialogue with some or any. a I'm afraid there aren'tanyenvelopes. b OK. We need to get more. c I'll order this afternoon. d Do we have small notebooks? e No. We need to buy of those, too.
1 6 2 3 4 5 5	

B Speaking - Explaining what you want

Speaking strategy: Making requests

1 <u>Underline</u> the expressions you can use to make a request.

Can you find out the price, please?
Could you call me when the order is ready?

Speak up!

- 2 Number each line of this conversation in order (1–6).
 - No, that's everything. Can you deliver?
 - Yes, we do. We sell all sizes of paper.
 - Yes, we deliver free of charge.
 - I'd like to order three boxes of A3, please.
 - 1. Hello. Do you sell A3 paper?
 - Certainly. Three boxes. Anything else?
- 3 Listen and check. Then listen again. Pause the recording after the customer speaks, and repeat the customer's words.

Learning tip

When you make a phone call to order something, make sure you have all the information you need. Keep the conversation short and say only what you need to say.

Class bonus

Half the class are shop assistants, the other half are customers.

Shop assistants: You work in an office supplies company. Decide what products you want to sell (e.g. computers, furniture, etc.). What services do you offer (e.g. repair, free delivery)? Prepare to sell your products and services.

Customers: You want to buy some office supplies.

Decide what you want to buy, then go to different shop assistants and ask what products and services they have. Try to get a good deal.

4 Imagine you call an office supplies company.
Use the ideas below and make requests.

Example: a

You say: Do you repair photocopiers? Can you come today?



repair? / come today?



sell? / discount?



charge? / deliver Tuesday?



large? / send special delivery?



sell? / price?

5 Imagine you are in these situations. What will you say? Speak your answers.

Example: a

You say: Hello. Can you tell me when our delivery will arrive, please?

- a You're waiting for an important delivery. Phone the delivery company to ask when it will arrive.
- b You go into a car hire company. You want to know their prices.
- c The office is very dirty! Call the cleaning company and ask them to come early.
- d Mr Matsumoto, an important client, is coming tonight. Ask your colleague to book a hotel room.
- e You need some office furniture urgently. Call the supplier to ask when they can deliver.

Speaking - Discussing services

Speaking strategy: Responding to requests

- 1 You can use these expressions to respond to requests. Write P (Positive) or N (Negative) next to each expression.
 - a Sorry, I'm afraid I can't. N
 - b Sure, no problem.
 - c I'm afraid not.
 - d Yes, that's fine.

Speak up!

- 2 Match the requests (a-e) with the responses (1-5).
 - a Can you deliver this next Wednesday?
 - b Could you please reduce the price?
 - c Could you send this by airmail?
 - d Can you repair this computer?
 - e Can you keep this for me until Tuesday?
- 1 Sorry. We only sell computers. We don't repair them.
- 2 Yes, that's fine. But only until then.
- 3 Yes, but it will cost more.
- 4 Sorry, I'm afraid I can't. The price is fixed.
- 5 Sure, no problem. Next Wednesday is fine.
- 3 (13) Listen to each request (a-e) and answer with the correct response (1-5).
- 4 (13) Now listen to requests (f-i). Pause after each request and use the ideas below to respond.

Example:

You hear: f

Could you deliver this next Saturday?

You say: Yes, that's fine. We'll deliver it before midday.

f ✓ / before midday h ✓ / cost €12 extra j ✓ / until 5pm

i X / tomorrow g X / best price

D Listening -Placing an order

Nihar is from India. He calls Hadley Office Supplies to place an order. Listen and complete the form.



Order Form

unreliable

Company: ABS Printers

Price	Catalogue no.	Quantity	Items
each			
	Total: (incl.VAT)		

Focus on ... adjectives

1 Put the letters in the correct order to make opposites of these adjectives.

a reliable

rluenieab!

b large

malls

c cheap

pivexesne

d efficient

niffiiceent

e well-made


lydab-dame

2 Complete the chart with the correct comparatives and superlatives.

а	large	larger	largest
Ь	***************************************	cheaper	***************************************
C	easy		easiest
d	reliable		
е	7,,,,,,,,,,,,,,,,,,,,,,,,,,,,,,,,,,,,,,		most efficient
f	difficult		

E Listening – Discussing products

1 € Emily wants to buy a printer. She is discussing which to buy with her friend, Tom. Listen and tick ✓ the printer she decides to buy.



2 Can you remember what they say about each printer? Try to complete the chart, then listen and check.

	Advantage	Disadvantage
T150:	cheaper	
X80:	~~ · · · · · · · · · · · · · · · · · ·	

3 €16 Listen and tick ✓ the expression Emily uses to make her choice.

I think I'll get	I'd rather have	I'd prefer to have
I CHILITA I III ECC	I di latifor liavo	I d Dicici to Huve

F Speaking – Choosing between products

Speaking strategy: Making comparisons

1 You can use these expressions to make comparisons.

I think this one is better. This one is bigger. This one is cheaper.

That one is easier to use.

That one is more reliable. This one is lighter.

Speak up!

2 Compare these computers. What can you say? Example: The TriStar is more expensive than the Maxi.



Sound smart Emphasizing alternatives

- Listen to question a. Notice how the speaker's voice goes up and then down to emphasize the alternatives.
 - a Do you want the blue one or the black one?
- 2 Listen to questions b—e. Pause the recording and repeat each one. Try to make your voice go up and then down.
 - b Do you want to pay by cash or credit card?
 - c Would you like the T150 or the X80?
 - d Do you want to order one or two?
 - e Is the delivery date the 5th or the 6th?

E tra practice

Go to the BBC Learning English website and type 'office business listen' in the search box. Press enter, then click on a link that interests you. Find something to watch or listen to, and complete any exercises.

http://www.bbc.co.uk/worldservice/learningenglish

Can-do checklist

Tick what you can do.

I can ask about products and services.

I can make and respond to requests.

I can place an order for a product.

I can compare products and choose between alternatives.

Can do

Need more practice

Umit 13 I'll put you through



Get ready to listen and speak

- Which of these things do you do most often on the phone?
 make calls ☐ receive calls ☐ take messages ☐
- How do you feel when you leave a voicemail message for someone?

go to Useful language p. 82

A Listening - Making a call



1 (17) Jennifer Ratby works in Los Angeles. She is calling Denco Computing and wants to speak to three people. Listen and match the name of each person with the reason for her call (a-c).

David Kevin Charles

- a to arrange a meeting
- b to discuss next year's prices
- c to ask about the contract

2 (17) Try to answer to these questions from memory. Then listen and check.

- a Who do you think Paul is? _____
- b When does David say he'll send the contract?
- c Why can't Jennifer speak to Charles? _____
 d Why can't she speak to Kevin? ____
- a viny contraine speak to nevin: ...
- e What message does she leave for Kevin?

Did you know ...?

In many Asian countries people say hand phone or handy phone. In Australia, India and the UK people say mobile phone, or just mobile. People say cell phone in South Africa and the USA.

Focus on ... telephoning

Choose one word to complete each sentence.

leave calling busy hold put call have speak

- a Can I have extension 726, please?
- b Who's _____, please?
 c Would you like to ______ a
- message?
 d Can you _____ the line, please?
- e Can I ______ to George Martin, please?
- f I'll _____you through.
- g Sorry, the line's ______at the moment.
- h Could you _____ back later?

B Speaking – Problems understanding

Speaking strategy: Making sure you understand

- 1 Write the words in the correct order to complete these expressions.
 - a please? / Can / you / Sorry. / repeat / that Sorry. Can you repeat that, please?
 - b I'm / didn't / afraid / quite / I / catch / that.
 - c How / Sorry. / spell / that? / do / you
 d please? / slowly, / Can / speak / a bit / you / more
- 2 Now match each expression a-d with a situation in which you might use it.
 - 1 When someone says a name or address you don't know. __c___
 - 2 When someone speaks very quickly.
 - 3 When you don't hear something very well.
 - 4 When you want someone to repeat something.

Sound smart Spelling names

- 1 **fig** Listen and repeat these sounds.
 - /ei/ /i:/ /e/ /ai/ /əu/ /u:/ /a:
- 2 Now listen to all the letters of the alphabet in order and complete the table below. Then listen and check.

leli	/it/	/el	/ai/	/ew/	/u:/	/83/
a	*****	*****		*****		*****
*****	•••••					

*****		*****				

	*****	*****				

- 3 Listen to five people spell their names. Write their names.
 - a Henman
 - b
 - d _____
 - е
- 4 Now look at the names below. Spell each one aloud. Then listen and check.
 - f Bradshaw g Navykarn h Sukrishna i Mohammed j Ignacio

Speak up!

3 fine Imagine you are speaking on the phone.
Listen to these five people.
Use the expressions in Exercise 1 to make sure you understand.

Example:

You hear: a

Can you say that I called? My name's Shuang Liang.

You say: Sorry. How do you spell that?

- a spell?
- b didn't catch that
- c repeat?
- d spell?
- e more slowly?

Learning tip

Don't worry if you can't understand every word. Accept that you may sometimes need to ask someone to repeat or explain what they mean. The most important thing is that you must tell someone when you don't understand.

C Listening – Taking messages

1 (12) Geena is listening to her voicemail messages on her mobile phone. Listen and match each message (a-c) with a reason for the call (1-3).

Message	a
Message	b
Message	C

- 1 prices for a new project
- 2 questions about a contract
- 3 information about the Shelford project



2 Listen again and complete Geena's notes.

David Brown		
wants to meet on	Friday at	ρm
Call O2		
Susan from		
	report (needs	it before 4pm)
•		·
Robert	from Shell Internat	ional
	(before	
	(after	

Sound smart Saying telephone numbers

- 1 Say a telephone number in English, say each number separately and put the numbers into groups. Listen to these examples:
 - a (UK) 020-7834-5633 =

oh two oh seven eight three four

five six double three

b (US) 212-490-3021 =

two one two four nine zero

three zero two one

- 2 Listen and write the telephone numbers c—g.
 - c 020 8934 0251 d ______ e _____f

- 3 Now say the telephone numbers h–l. Then listen and check
 - h 020-7344-1920
 - i 02-2964-4930
 - j 512-034-763
 - k 011-336-5621
 - I 07978-462-0988
- 4 Now practise saying *your* telephone number.

D Speaking – Leaving messages

Speaking strategy: Leaving a voicemail message

- 1 You can use the expressions in **bold** when you leave a voicemail message. Match two expressions (a-j) with each explanation (1-5).
 - a Hello. This is Lisa.
 - b I'm phoning to tell you about ...
 - c Thanks a lot. Bye.
 - d My mobile number is ...
 - e Hello. My name's Lisa Jetson.
 - f Could you send me a brochure, please?
 - g You can call me on ...
 - h I'm calling to ask about ...
 - i Talk to you later. Bye for now.
 - j Please ring me back this afternoon.
 - 1 giving your name a, e
 - 2 giving the reason for your call
 - 3 asking someone to do something
 - 4 giving your contact details
 - 5 finishing the call

Class bonus

- Phone three classmates and leave a message on their mobile phone, in English! Give your name and the reason for your call. Say what action is necessary. Give your contact details and then finish the call.
- 2 Listen to any messages on your mobile phone. Take notes, and call back giving your reply

E tra practice

Find a friend who wants to practise their English. Agree to send each other a message in English every day!

Speak up!

2 (Listen to four voicemail announcements and use the ideas below to leave messages. Use your own name.

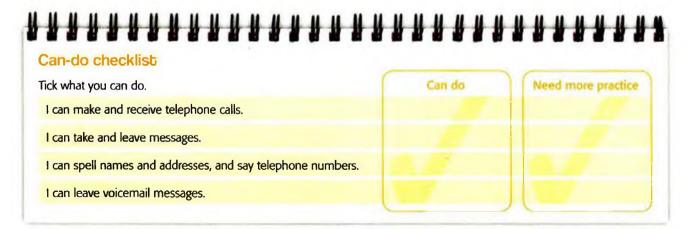
Example:

You hear: a

This is the voicemail for Peter Bradshaw. Please leave a message.

You say: Hello. This is (your name). I'm phoning to tell you the contract is ready. Please call me back. You can call me on 3895613.

- a the contract is ready / call me back / 3895613
- b we need to arrange a meeting / ring me back / 0465-013-645
- c want to ask about your prices / send me a brochure / 45 Green Street, Manchester, MN1 6TR
- d I've finished the report / call me on cell phone / 07960 235648



Are there any questions?



Get ready to listen and speak Have you ever been to a talk or presentation in English?

- Did you enjoy it? How much did you understand?
 - 75%+ about 50% less than 30%
- Number these parts of a presentation in the correct order (1-5).
 - Questions and answers
 - Main section
 - ____Introduction
 - 1 Welcome
 - Conclusion

A Listening – Beginning a presentation

- 1 Listen to three speakers begin their talk. Match each speaker with the expression (a-c) they use to welcome the audience.
 - a George ~
- Good morning, everyone.
- b Amy
- 2 Hello everyone, and welcome.
- 3 Hello. It's great to see you all here today. c Ben
- 2 Listen again. Write the topic of each presentation.
 - a George new website b Amy
 - c Ben
- 3 How does each speaker introduce their topic? Listen again and complete the expression each speaker uses.
 - a George: The purpose of this talk is to ... In this I want to ... b Amv:
 - Today I'm going to _____ to you about ... c Ben:



Did you know ...?

Using visual aids effectively is an important part of any presentation. When you give a presentation, make sure that slides, charts, or graphs are clear and well-presented. This will help your audience understand the most important points you want to make.

🛂 Lietoning - Civing on outling

•	histening - Graing an outline
1	Listen to Ben give an outline of his talk. Number each section of Ben's talk in order (1-4).
	show you how to order.
	1 talk about the new computer program.
	tell you how to contact us.
	explain how to search for a product.
_	
2	Look at the signposts in bold . Listen to
	Ben's outline again and tick ✓ the signposts
	you hear.
	To start with I'll talk about 🗸
	First, I'll show you
	I'll begin by looking at
	Then I'll explain
	Next we'll consider
	After that I'll show you
	Finally I'll tell you
	The Parties of the Pa
i	Learning tip

When you are listening to a presentation, listen for the words the speaker stresses. These are often the important words. Also notice how the speaker moves their voice up and down. This will help you to understand.

C Listening - Main section

1	E Ben is explaining the company's new
	ordering system. Listen and write the signposts
	he uses to introduce each point (a-d).

а	Furst	Ь	•••••
c	******************	d	****************

2 Listen again and complete the notes on the right.

Did you know ...?

Signposts are words and expressions we use to show the order of a presentation.

Sound smart Stress on important words

1 Speakers often put more stress on the important words, to help the audience understand. Listen to Ben again. Notice how the important words have more stress.

To start with I'll talk about the new computer program we are using. Then I'll explain how to search for a product.

2 Now read this part of Ben's presentation. Underline the words you think are important, and should have more stress. Then listen and check.

After that I'll show you how to order, and finally I'll tell you how to contact us if you have a problem.

3 Imagine you are giving this presentation and read both parts aloud. Put more stress on the important words.

Usina	the	new	ordering	sustem
00110	2010	, ~~	0.0-0.119	393000

а	type	in	the	customer	'5	name
	and					

b choose the _____ the customer wants to _____

c select the _____ the customer wants

d enter your _____


D Listening - Conclusion

- 1 (II) Listen to Ben's conclusion and write true (T) or false (F) next to the statements below.
 - a They started developing the new system last year.
 - b The new system is ready now.
 - c With the new system, there will be no mistakes.
 - d The new system will be cheaper.
- 2 (Listen again and complete the expressions Ben uses in his conclusion.

To summarize the main points	
In	
To thank the audience	
Thanks for	

3 Listen to Amy conclude her presentation. Complete the expressions she uses.

complete the expressions she uses.
To summarize the main points
To
To thank the audience
Thank you for



Er...to sum up, then...

E Listening - Questions and answers

1 € Listen to Ben respond to some questions. Does he agree or disagree with each question? Tick ✓ your answers.

	Agrees	Disagrees
а		$\overline{\checkmark}$
Ь		
С		
d		
е		
f		

2 Listen again and complete each expression Ben uses to agree or disagree.

3	Hmm.	ľm	not sure	I agree.
---	------	----	----------	----------

- b That's a very _____
- c I _____ that's exactly right.
 d I couldn't _____ more.
- e I think you may be _____about that.
- f I think you're _____.

Class bonus

Prepare a one-minute presentation on a topic that you like. You should have an introduction, outline, main section and conclusion. Use the language in this unit to help you. Practise your presentation, remembering to stress the important words. When you are ready, give your presentation to the class.

F Speaking - Talking about the presentation

Speaking strategy: Saying what you think

- 1 Match each expression in **bold** (a–e) with a function (1–2).
 - a I think it was interesting. 2
 - b What did you think of the presentation?____
 - c Did you enjoy the talk? ____
 - d I really enjoyed it.
 - e I didn't enjoy it very much.
 - 1 to ask for someone's opinion
 - 2 to give your own opinion

speak James' words.

Speak up!

- 2 Anna and James are coming out from a presentation. Number each line of this conversation in order (1–5). Listen and check.
 - Oh dear. Why do you think that?
 - ____ I liked it. I think it was very interesting.
 - _____ What did you think of the presentation?
 - Really? I don't agree. I think it was a bit boring.
 Because there was nothing new in it.
- 3 Listen again. Pause the recording and speak Anna's words. Then listen again and

I can talk about a presentation, giving my point of view.

4 (1931) Imagine you are coming out of a presentation. Listen to the questions and use the ideas below to answer. Use the expressions in Focus on ... to help you.

Example:

You hear: a

Did you enjoy the talk?

You say: Yes, I think it was very good.

a © b 😩 c

e de

⊗ e ©

f 🔞

Focus on giving opinion	s		abCtel
Write each expre	ssion in the c	orrect p	olace.
very interesting not that good	all right really good	OK	a bit boring
8	⊜		© very interesting

E bra practice

Phone your nearest British Council office and ask about their programme of cultural talks and events about the UK. Go to one that interests you, and take a friend.

Can-do checklist Tick what you can do. I can understand the organization of a presentation or talk. I can recognize signposts that speakers may use at various stages. I can listen for stress on important words to help me understand.

Umit15 What's your opinion?



Get ready to listen and speak	
How often do you ask questions in a talk or seminar? Almost always I sometimes ask questions I prefer to listen to other people's questions	Do you enjoy expressing your opinion? Yes, I like to say what I think. No. It's difficult for me to discuss my opinions. It depends on the topic!

go to Useful language p. 83



1	Philip and Ana are undergraduate students at college. They
	are taking part in a seminar. Listen and tick ✓ the topic of the
	seminar.

crime	education	sport	science	politics
		*******		F

2 Listen again and tick / True or False for each statement.

		True	False
a	EFA is a programme run by the United Nations.		
Ь	EFA stands for Education For Anyone.		
C	EFA aims to make sure education is free for everyone.		
d	The report Ana read is for countries in Africa and Asia		

e There are 10 million more primary students than 10 years ago.

Did you know ...?

The United Nations estimates there are nearly 80 million children around the world who do not go to school, and around 780 million adults who cannot read and write. It is a goal of the UN to make sure that by 2015 children everywhere can go to primary school.

B Speaking - Asking questions

Speaking strategy: Asking for clarification

1 When you don't understand, you can use these expressions to ask someone to explain.

What do you mean exactly?
Can you explain that, please?
Can you say a bit more about that, please?
Could you go into more detail on that, please?

2 € Listen to the extract of the seminar again. Tick ✓ the expression that you hear.

Speak up!

3 Imagine you are in a seminar. Listen to each statement and use the ideas below to ask for clarification.

Example:

You hear: a

The biggest cause is lack of funding by some

governments.

You say: What do you mean exactly?

- a mean?
- b more detail?
- c explain?
- d mean?
- e say a bit more?

C Listening - Understanding opinions

1 (1941) Listen to Teresa, Kate and Sam discuss the future of computers in education. Match each person with their opinion(s).

a everyone will learn at home, on a computer

Sam _b b computers will become more important in education
Teresa ____ c computers will one day replace teachers
Kate ____ d children need to learn from each other

e there will always be schools

2 Listen again and complete the expressions for agreeing and disagreeing.

Agreeing	Disagreeing	
1	I don't	
	I'm not	l agree.



D Speaking - Expressing opinions

Speaking strategy: Agreeing and disagreeing

- 1 Look at these expressions for agreeing and disagreeing. <u>Underline</u> the strongest.
 - a Lagree.
 - I think you're right.
 - 1 agree completely.
- b I don't agree.
 - I don't agree at all.
 - I'm not sure I agree.
- 2 Match each statement (a-f) with a reply (1-6).
 - a I thought that seminar was excellent. -
 - b All students should wear a school uniform.
 - c We always have too much homework.
 - d The new Maths teacher is really good.
 - e The food is terrible at this school.
 - f That exam was hard.

- 1 I don't agree. They should wear what they want.
- 2 I'm not sure I agree. I thought it was quite easy.
- 3 Lagree completely. I never have any free time.
- 4 I agree. I really enjoyed it.
- 5 I think you're right. I'm starting to enjoy maths now!
- 6 I don't agree at all. I think it's great!

Speak up!

3 (☐ Now listen to these statements and use the ideas below to agree ✓ or disagree X.

Example:

You hear: a

There are too many exams.

You say: I think you're right.

a ✓ b X c ✓ d X e ✓ f X

4 (Listen again and use your own opinions to agree or disagree.

E Speaking – Exchanging opinions

Speaking strategy: Asking for and giving opinions

- 1 Look at the expressions in bold. Match each expression (a-d) with a use (1-2).
 - a **I think that** all children should go to school.
 - b **Do you think that** university education should be free?
 - In my opinion education is really important.
 - d **Do you agree that** all children should study languages?
 - 1 to give your opinion _____a,
 - 2 to ask for someone's opinion

Speak up!

2 Imagine you are discussing the topic of education. Use the ideas below to ask for someone's opinion.

Example: a

You say: Do you think that the government should spend more on education?

- a government / spend more / education?
- b education / be free / everyone?
- c children / have right to / good education?
- d children / learn about / politics / school?
- e schools / teach religion?
- f poor families / get money / send children to school?
- 3 Listen. Pause the recording after each question and answer giving your own opinion. Use I think ... and In my opinion.

Example: a

You hear: Do you think that the government should spend more on education?

You say: Yes, in my opinion the government should spend more. / No, in my

opinion they shouldn't.

F Listening – Interrupting to make your point

- 1 (1937) Listen to this discussion and complete the expressions you can use to interrupt someone.
 - a Sorry, do you ______ if I interrupt?
 - b Can I say _____ here?
 c Sorry, but can I make a _____?
- 2 (127) Listen again and complete these responses.
 - a Can you _____ while I finish?
 - b Sure, go
 - c Yes, of
- 3 Which response in Exercise 2 does not allow someone to interrupt?



Focus on _ Me too/Me neither



 Look at the examples. Underline two expressions you can use to agree.

A: I really enjoy this class.

A: I don't like maths.

B: Me too.

B: Me neither.

- 2 Which expression do you use ...
 - a after a positive sentence?
 - b after a negative sentence?
- 3 Write *Me too* or *Me neither* after each statement below to agree.
 - a I didn't like that seminar. Me neither.
 - b 1 think that's an interesting idea.
 - c I don't think that's important.
 - d I really enjoyed that class.
 - e I hate exams!
 - f I didn't do very well in that exam.
 - g I really like languages.
 - h I don't enjoy sport.

Class bonus

Make a group of three or four. Discuss each statement (a-f) in Exercise 2. Give your opinion and ask your classmates for their opinion. Remember to interrupt, if necessary, when you want to make your point.

E tra practice

Turn to pages 98–99 and find recording 34 of the discussion in section C. Underline the language people use to exchange opinions. Listen and notice the way people use their voice to stress important information. Then choose one person and listen again; try to speak at the same time.

Can-do checklist

Tick what you can do.

I can ask for clarification, and explain what I mean.

I can agree and disagree with others.

I can give my opinion and ask for other people's opinions.

I can interrupt someone to make a point.

Can do

Need more practice

Umit16 I'll hand it in tomorrow



Get ready to listen and speak

- When did you start studying English?
- How often do you study English now? every day

once or twice a week

when I have time

go to Useful language p. 83

A Listening - Class schedules



- 1 Monika and Yuri are students at Westbrook International College. Listen to them talk about their new class schedules. How many classes is Monika taking this term?
- 2 See Listen again and complete Monika's weekly schedule.

W Westbrook International College

Weekly schedule Monika Wessel

Class	Time	Day(s)
Culture Studies	8:30am	& Thursdays
***************************************	10am	Tuesdays & Thursdays
Language Development	••••	
••••••	9:40am	••••••
Communication Studies		*******************************

Did you know ...?

A semester in American English is a term in British English, and a vacation in American English is a holiday in British English.

Focus on ... prepositions

Complete each sentence with at, in or on.

- a I've got Culture Studies on Tuesdays.
- b I have a class Social Change.
- c I'll see you eleven Room 351.
- d I don't study weekends.
- e I don't have any classes
- f I'm free _____ Friday afternoons.
- g I always have classes _____ the morning.
- h This class finishes _____ four o'clock.
- i My next class starts _____ten minutes.

B Speaking – Talking about your studies

Speaking strategy: Asking about schedules

- 1 Write the words in the correct order to complete these expressions.
 - a start? / When / course / the / does When does the course start?
 - b in? / room / Which / is / it
 - c classess / How many / there / are / a week?
 - d classes? / When / the / are
 - e the / course? / teaching / Who's

.....

Class benus

Write down your weekly class schedule. Ask and answer questions about your schedule with a partner.

Speak up!

2 Imagine you are studying at a language school in England. You want information about next month's course. Listen and use the ideas below to have a conversation with the secretary.

Example:

You hear: a

Hello. Can I help you?

You say: Yes. When does the next English course start?

- a when / next English course / start?
- b how many / classes / week?
- c when / classes?
- d which room?
- e who / teaching?
- 3 Now imagine you are talking to a friend. Use the notes below to tell your friend about the course.

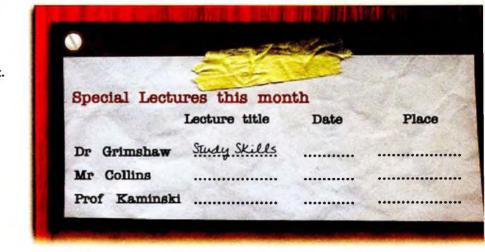
Example: a

You say: The course starts on Monday the fourth of September.



C Listening - Listening to announcements

- 1 (Listen to Mrs Havers, the Course Administrator, tell students about some special guest lectures this month. Complete the chart.
- 2 (Listen again. Who should go to ...
 - a Dr Grimshaw's lecture?
 - b Mr Collins' lecture?
 - c Prof Kaminski's lecture?



Learning tip

After you enswer a question it's a good idea to return it by saying *How about you? / What about you?* This helps to keep the conversation going, and shows you are interested.

Listening – Understanding instructions

- 1 Listen to these teachers give homework assignments. Write the number of each assignment (a-e) next to the correct topic.
 - The Future of the English Language
 - How to be a successful language learner
 - .a. Grammar and pronunciation
 - Language Development
 - Language and Culture
- 2 (M) Listen again and complete each assignment.
- 3 Listen once more and write the day or date when students must finish each assignment.


а	tomorrow afternoon
b	
C	
d	
e	

1	11.	1 1	1 1	1	1	1	1	1	ŧ	1				į	1	1
:					4	-										**
a	do so	ome g Orcises			r av	nd	ÞΓ	0/	un	cia	tic	n				
Ь	write	e a		•••••	••		es	50	y.							
c	read				(rt	icl	es								
d	prepa the E						,	01	1	he.	Fv7	tur	ec	F		
е	prepa				_		7	ta	K.							

E Listening - Making arrangements

Listen to Mike speak to his supervisor, Dr Gupta. Answer the questions.

- a What assignment can't he do on time? his mid-term report
- b Why can't he meet the deadline?
- c When will he start work?
- d What new deadline does Dr Gupta give?



Sound smarti Intonation to confirm

1 Listen to this extract from the conversation above. Notice how Mike's voice goes up when he confirms the date.

Dr Gupta: It will take you a bit of time to do all the reading. Well, what about next Friday?

Mike: You mean Friday 27th?

2 Listen and respond to these statements. Repeat the information making your voice go up. Example:

You hear: a

Please hand this in by Wednesday.

You say: By Wednesday?

F Speaking - Overcoming difficulties

Speaking strategy: Apologizing

1 Look at this extract from the conversation between Mike and Dr. Gupta. <u>Underline</u> the expression that Mike uses to apologize.

Mike: I'm sorry, but I don't think I can hand the mid-term

report in on time.

Dr Gupta: I see. Why not?

Mike: I've been ill this week and I couldn't do any work.

2 You can also use the expressions in bold to apologize.

I'm very sorry, but I haven't done the homework.

I'm really sorry, but I haven't finished the report yet.

I'm afraid that my assignment will be late.

Speak up!

3 Number each line of the conversation in order (1-6).

..... Yes, what is it?

..... Would Friday be OK?

1 Excuse me. Mr Gaffrey?

..... I'm very sorry but I haven't done the report yet.

Yes, that's all right. But no later than Friday, please.

..... I see. So when can you hand it in?

4 Imagine you have not finished your homework. Use the ideas below to apologize and ask permission to hand it in late. Use the expressions in Focus on ... to help you.

Example: a

You say: I'm sorry I haven't finished my essay. Could I hand it in on Thursday?

- a essay not finished / Thursday?
- b project not done / next Friday OK?
- c homework not done / tomorrow?
- d English project not finished / next week?
- e course work not quite finished / tomorrow?

Focus on ... asking for permission



- - a Could I hand my essay in tomorrow?
 - b Would next Friday be OK? ____
 - c Can I give it to you next week?____
- 2 Write the words in the correct order to make questions asking for permission.
 - a hand / report / my / I / Could / in / on / Tuesday

Could I hand my report in on Tuesday?

- b OK / Monday / be / Would
- c I / give / homework / to / you / my / Can / tomorrow
- d hand / in / project / Could / I / my / week / next

E tra practice

Make a note of your typical weekly schedule. Then imagine you are telling a friend. Talk about your schedule, and if possible record what you say. Listen to yourself afterwards. Can you identify any areas you could improve (for example, your grammar, pronunciation, etc.)?

Can-do checklist

Tick what you can do.

I can ask about and understand schedules (class times, days, etc.).

I can understand announcements about lectures (where, when, etc.).

I can understand instructions for homework.

I can apologize for delays.

Can do

Need more practice

Review2 Units 11-16



Section 1

Listen and reply to each statement you hear. Circle your answer.

l a b c	Can I take a message? How may I help you? Yes. Who's calling, please?
2 a b c	Yes, we do. Sorry, I'm afraid we don't. No, I'm afraid not.
b	Me neither. Me too. Yes, I do.
Ь	Really? Why not? I'm afraid not. That's OK.
5 a b c	I agree. Me too. Yes, they are.
6 a b c	
7 a b c	
	Yes, I know. Can I help you? Thank you very much.
9 a b c	
10 a	O Me too.

Section 2

Read each situation.	Then	listen	and	tick	1
the best answer.					

1	You answer a question and want to ask someone else's opinion. What do you say? a b c
2	You haven't done your homework and you need to apologize to your teacher. What do you say? a b c
3	You are in a seminar and want to ask the speaker to clarify something. What do you say? a b c
4	You arrive at a company and you want to know where the reception is. What do you say? a $\ \ \ \ \ \ \ \ \ \ \ \ \ $
5	A visitor to your company is standing at reception. The receptionist is not there. What do you say? a b c
6	A customer asks for a price list. What do you say? a b c
7	Your boss, Yolanda, is out of the office. You want to leave a message with her secretary. What do you say? a b c
8	You want to use the photocopier soon, so you want to ask your colleague not to use it. What do you say? a b c
9	The office photocopier is broken. You call an office supplies company. What do you say? a b c
10	Your boss asks you to copy a report. What do you say? a b c

b I thought it was great.c Sure, go ahead.

Section 3

Read each situation and circle your answer.

- 1 What should you do if you don't understand what someone is saying?
 - a Say Sorry, can you repeat that, please?
 - b Smile to show that you are listening.
 - c Try to change the subject.
- 2 When you make notes of things people ask you to do, should you ...
 - a write everything in complete sentences?
 - b note the important information only?
 - c try to remember and email them if you have a question?
- 3 Which of these expressions tells you a speaker is about to come to the end of their presentation?
 - a To give you an example ...
 - b To sum up, ...
 - c Next, I'll ...
- 4 What should you say if someone is speaking too quickly?
 - a Could you spell that for me?
 - b Sorry, but your accent is hard to understand.
 - c Can you speak a bit more slowly, please?
- 5 What can you say to introduce yourself on the telephone?
 - a Hello. This is ...
 - b Hello, I'm ...
 - c Hello. Here is ...
- 6 When you are listening to a presentation, should you ...
 - a close your eyes to listen more carefully?
 - b try to notice the speaker's body language?
 - c take lots of notes to look at later?
- 7 Which is the best way to say goodbye to a visitor?
 - a Bye for now.
 - b Have a safe journey.
 - c I have to go now.
- 8 In a seminar, what should you say if you want to interrupt someone?
 - a Excuse me, but can I make a point?
 - b Sorry, but can I finish what I'm saying?
 - c Sorry, I want to say something.
- 9 What's a good way to pass on a message?
 - a Mr Brown wants you to phone him.
 - b Phone Mr Brown.
 - c You have to phone Mr Brown.
- 10 Which sentence is most polite?
 - a Can you give me a catalogue, please?
 - b Could you give me a catalogue, please?
 - c Please give me a catalogue.

Section 4

Read each statement and write a possible reply.

1	Could you reduce the price, please?
2	Can you keep this until next Wednesday?
3	Do you need any help?
4	Can you deliver?
5	This box is really heavy.
6	What was the talk like?
7	I thought that meeting was a waste of time.
8	Do you mind if I interrupt?
9	
10	Can you finish the report by Friday?

Appendix1 Useful language



This appendix contains a list of expressions which are useful when carrying out the listening and speaking tasks in each unit. The expressions are divided into *Things* you can say and *Things* you might hear. All the expressions are recorded on the Audio CD.

You can use this appendix in the following ways.

Before you begin each unit:

- 1 Look at the expressions and use your dictionary to check the meaning of any words you do not understand.
- 2 Look at the expressions, but try to work out the meaning of any words you do not understand when you see or hear them in the unit. This is more challenging, but it is a very useful skill to practise.

After you complete each unit:

- 3 Look at the expressions and check that you understand. Try to think of different examples using the same key words. Find the key words and expressions in the Audioscript to see them in context.
- 4 Listen to the expressions, and notice the stress and rhythm of the speaker. You may want to mark sentence stress in a highlighter pen. Listen again and repeat each phrase, practising the stress and rhythm.
- 5 Listen again to the expressions and notice the pronunciation of any difficult words. You may want to mark word stress in a highlighter pen. Listen once more and repeat each word, practising the word stress.
- 6 Cover a column, then listen to each expression and repeat from memory. This helps to focus your listening.

Winds 1

Things you can say	Things you might hear	
Hello. My name's	What's your name?	
Hi. I'm	Where are you from?	
Nice to meet you.	Hi there. How's it going?	
I'm very well, thank you. And you?	How are you?	
How's work at the moment?	Nice to meet you, too.	
Do you live in?	How are things?	
It's a great place.	Where are you from?	
It's a beautiful city.	What do you do?	
You should visit sometime.	Where do you live?	
Do you have any children?	Are you married?	
Do you enjoy your job?	Bye for now.	
Do you have any plans for the weekend?	See you later.	
How about you? / What about you?	It was lovely to see you.	
	I hope you have a safe journey.	



Things you can say	Things you might hear
I'm just looking.	Do you need any help?
Excuse me. Can you help me, please?	It's in the sale.
How much is this hat?	They're half price.
What size is it?	What size do you want?
How much are those jeans?	Would you like to try it on?
What size are they?	The changing rooms are over there.
Can I try them on?	I'm afraid we don't accept cheques.
Do you have this shirt in medium?	It suits you.
I can't find the price.	It fits you perfectly.
Where can I pay?	The cash desk is over there.
I'll pay by credit card.	How would you like to pay?
OK. I'll take it.	, , , , , , , , , , , , , , , , , , , ,
I think I'll leave it.	

Umik3

Things you can say	Things you might hear
Do you have a set menu?	Would you like to see the menu?
Can I have the menu, please?	Can I get you anything to drink?
What specials do you have today?	Are you ready to order?
What do you recommend?	What would you like for starter?
I'll have the soup to start with, please.	And for your main course?
Excuse me. What's a Caesar Salad?	How would you like your steak?
What's in the Mexican Mixed Grill?	Who ordered the fish?
Can you tell me what the House Special is, please?	Is everything all right with your meal?
That sounds good.	Would you like a dessert?
How's your chicken?	Can I help you?
What's the soup like?	OK, so that's one double cheeseburger.
It's delicious.	Do you want a regular or large shake?
It's a bit too salty.	Do you want fries with that?
Is service included?	Eat in or take away?
Can I have the bill, please?	

Umi84

Things you can say	Things you might hear
	I'd like you to meet my husband.
Pleased to meet you.	Please call me Kevin.
Nice to meet you, too.	This is my daughter.
It's a big room with a view of the park.	How was your trip?
Is it OK if I watch TV?	Let me show you to your room.
Do you think I could make a cup of coffee?	On the left is the kitchen.
Would you mind if I invite a friend for dinner?	The dining room is on your right.
Is it OK if I turn up the heating?	The toilet is at the top of the stairs.
	Do you want to unpack?
	There's a pay phone at the end of the street.

Umf.5

Things you can say	Things you might hear
I'd like to open a bank account.	Can you fill in this form?
I need to order a new cheque book.	Please can you write your address on the back?
I'd like to check my balance, please.	We need proof of your identity.
I want to cash this cheque, please.	Can you show me your bank card, please?
I have to send some money abroad.	You'll get a bank statement every month.
Can I have ten first class stamps, please?	I'll weigh it for you.
I'd like to send this parcel by registered mail.	Normal airmail will be \$23.
How much is it to send this letter to?	That'll be €16.
Can I send this by airmail, please?	Is it urgent?
Can I change some dollars, please?	The commission is two per cent.
What's today's exchange rate?	We charge £3.50 commission.
Do you charge commission?	One euro will get you 67 pence.
That's fine.	3 ,
I'll think about it.	

Unit6

Things you can say	Things you might hear
I don't feel very well.	What's the matter?
I've got a stomachache / backache.	Oh, dear. I'm sorry to hear that.
I have earache / toothache.	Poor you! How awful.
I've got a terrible cough / sore throat / cold.	I hope you feel better soon.
I think I have a temperature.	Maybe you should see a doctor.
Have you got something for sunburn?	You shouldn't go to work.
What have you got for a headache?	I think you should go to bed.
How many tablets should I take?	You can try this cream. It's very good.
How much cream should I use?	You can see Doctor Brown at 10.30.
I'd like to make an appointment, please.	I'll give you a prescription for some tablets.
	Take two tablets, twice a day.
	Just stay in bed and take it easy.

Wm/07

Things you can say	Things you might hear
	Can I have your ticket and passport, please?
Yes, of course. Here you are.	How many bags are you checking in?
Here it is. / Here they are.	Did you pack your bags yourself?
Here you are. / Here you go.	Are there any sharp items in your hand luggage?
I'm taking this hand luggage.	Would you like an aisle seat or a window seat?
Where can I get a taxi / hire a car, please?	This is your boarding card.
Where can I find a bureau de change?	Where are you travelling from today?
Where's the bus station, please?	What's the purpose of your visit?
How can I get to the city centre?	Do you have anything to declare?
Can you recommend a good hotel?	Here. I'll take your bag.
Thanks very much for your help.	, ,
I'm exhausted!	

UmK8

Things you can say	Things you might hear
How much is a single room, please?	A standard single is €60 a night.
I'd like to book a double room.	When would you like to book it for?
Do you have any non-smoking rooms?	I'm afraid we're fully booked.
Are the rooms air-conditioned?	All our rooms are en-suite.
Is breakfast included?	Breakfast is £10 extra.
How far is it to the city centre?	Can I have your name, please?
Do you have a room with a view?	I hope you enjoy your stay.
Do you have internet access?	Here's your room key.
Can I have a wake-up call?	We have a fitness centre on the top floor.
Is room service available?	We have 24-hour room service.
Do you have a laundry service?	
When's the check-out time?	
I'm afraid that the air-conditioning doesn't work.	
Sorry to bother you, but the television doesn't work.	

Umike

Things you can say	Things you might hear	
Can I have a single to, please?	The next train's at 3.15.	
How long does it take?	The next train leaves at four thirty.	
What time's the next train?	There's a bus at 9.45.	
How much is it?	The train to Cambridge will depart from Platform 9.	
What platform does it leave from?	The 7.50 intercity service to is delayed.	
Excuse me. Where's the bus station, please?	Go along here and turn left.	
How do I get to the Art Museum?	The train station's on the right / on the corner.	
Can you tell me where the station is, please? Where's the Tourist Office, please?	The post office is just past the bank.	

Um#810

Things you can say	Things you might hear	
Are there any good markets here?	is very popular.	
What museums do you recommend?	is famous for markets.	
Where's the best place to go shopping?	It's not far from here.	
Are there any temples I can visit near here?	There's a guided walk starting soon.	
Is there a guided tour I can go on?	A tour bus leaves from just across the road.	
What shall we do?	That's fine with me.	
How about going to?	That's a good idea. / That sounds great.	
Why don't we go to?	It's up to you. / I don't mind.	
I'd rather not do that today.		
How beautiful! / It's fantastic!		

Umit11

Things you can say	Things you might hear
Do you need any help?	I'm here to see Mr/Mrs
May I help you?	I'm looking for / I'm trying to find
Let me show you the way.	Do you have a price list?
I'll give you a new catalogue.	Can you tell me where the sales office is, please?
I'll give you a hand.	What special offers have you got?
I'll do it straight away.	Do you know where [Charles] is?
Susan wants you to call her.	Can you ask him to call me when he gets in?
OK. I'll tell him.	Can you tell him to?
Sure. No problem.	Can you send an email to?
It was great to see you again.	Can you call and ask him to?
Have a safe journey.	Would you mind emailing at head office for me?
Thanks very much for coming.	Please can you make six copies?

Umit12

Things you can say	Things you might hear
Do you sell?	No, I'm afraid we don't.
I'm looking for	Yes, we do. We sell all the main brands.
Do you repair computers?	No, I'm afraid we don't do repairs.
Can you send someone to repair it?	We have a wide range of
Can you find out the price, please?	We can send someone this afternoon.
The price is a bit high.	That's the best price we can offer you.
Carı you give me a discount?	The next delivery will go out on Friday.
Do you charge for delivery?	We deliver free of charge.
When can you deliver?	Do you have an account with us?
It's very urgent.	Is that everything?
Could you send it by special delivery, please?	I'll keep it until 5pm on Wednesday.
Can you tell me when the order is ready?	
I think this one is better/lighter/cheaper.	

Umit13

Things you can say	Things you might hear
Can I have extension 726, please?	Who's calling please?
Can I speak to, please?	I'll put you through.
Can you ask him to call me back when he's free?	Sorry, the line's busy at the moment.
Can you say that I called?	Would you like to leave a message?
Can I leave a message?	Can you hold the line, please?
Can you put me through?	Could you call back later?
I'm afraid I didn't quite catch that.	He's on another call right now.
Can you repeat that, please?	I'm afraid he's out of the office at the moment.
How do you spell that?	Hello. Lisa speaking.
Can you speak a little more slowly, please?	This is George here.
Please call me as soon as you get this message.	You can reach me on my mobile.

Umik14

Things you can say	Things you might hear
I really enjoyed that presentation.	Hello everyone, and welcome.
What did you think of the presentation?	The purpose of this talk is to
Did you enjoy the talk?	Today I'm going to talk to you about
I think that it was very interesting.	To start with I'll talk about
I didn't enjoy it very much.	I'll begin by talking about
Why do you think that?	After that I'll / Then I'll / Finally, I'll
It was a bit boring.	A good example of this is
Really? I don't agree.	To give you another example,
	So, in conclusion / To sum up
	Would anyone like to ask a question?
	I couldn't agree more.
	I think you may be wrong about that.

Unit15

Things you can say	Things you might hear
Do you agree that?	What do you think of?
I think you're right.	Do you think that?
I agree completely.	I think you're right.
I'm not sure I agree.	That's a good point.
I don't agree at all.	Can you say a bit more about that?
What do you mean exactly?	That's a good point.
Can you explain that?	Carı you wait a moment while I finish?
Can I say something here?	Sure. Go ahead.
Sorry. Do you mind if I interrupt?	I'd like to ask you about

Umit16

Things you can say	Things you might hear
Have you got your schedule for this term?	I want to tell you about some special lectures this month.
When does the next course start?	I recommend that all new students attend this lecture.
Which room is it in?	That should be a very interesting talk.
How many classes are there a week?	For homework I want you to
When are the classes?	Give it to me first thing on Monday morning.
Who's teaching the course?	Please do this in time for the seminar.
Do you have the afternoon free?	Please hand this in by Wednesday.
What other classes do you have?	The deadline for this is Monday 21st.
I'm very sorry but I haven't done the homework.	Do you think you can finish it by the end of next week?
I don't think I can hand the report in on time.	When can you hand it in?

Appendix2 Pronunciation features



Sound smart

Sound smart gives additional guidance to help you develop your pronunciation skills. You will find a Sound smart in most units of this book. This appendix contains a list of the pronunciation areas covered in Sound smart at this level.

You can use this appendix in the following ways:

- 1 Choose a pronunciation focus you want to practise. Go to the unit where the *Sound smart* section appears and practise again.
- 2 Find a pronunciation focus that you think is especially useful. Practise once more, but this time record yourself and listen afterwards. Try to identify areas you can improve.
- 3 Practise again, but this time listen to a different recording. Look in the Audioscript first to find a suitable recording.

Practise each pronunciation focus in *Sound smart* several times. The more you practise, the better your pronunciation will become.

Unit 1	Intonation to show interest
Unit 2	Sentence stress
Unit 3	Intonation in questions
	Linking words together
	-
Unit 6	The schwa
Unit 7	-
Unit 8	The schwa /jə/ /djə/
Unit 9	Intonation
Unit 10	Using stress to respond to suggestions
Unit 11	-
Unit 12	Emphasizing alternatives
Unit 13	Spelling names Saying telephone numbers
Unit 14	Stress on important words
Unit 15	-
Unit 16	Intonation to confirm

Appendix3

Speaking strategies

Speaking strategies are useful techniques to help you communicate in a wide variety of situations. You will find Speaking strategies in each unit of this book. This appendix contains a list of the Speaking strategies covered at this level.

You can use this appendix in the following ways:

- 1 Choose a strategy you want to practise. Go to the unit where the strategy appears and practise again.
- 2 Find a strategy that you think is especially useful. Practise once more, but this time record yourself and listen afterwards. Try to identify areas you can improve. If possible, practise with an English-speaking friend.

Practise each strategy several times. The more you practise, the easier it will be to use the strategies when you need them in real life.

Unit 1	Starting a conversation Responding to information				
Unit 2	Showing you understand Asking a shop assistant for help				
Unit 3	Asking about dishes on a menu Asking for and expressing opinions Saying you don't understand				
Unit 4	Meeting people for the first time Asking for permission Expressing opinions				
Unit 5	Explaining what you want Asking about services Accepting or declining a service				
Unit 6	Showing sympathy Giving advice Asking about medication Checking important details				
Unit 7	Responding to requests Giving clear answers Asking for information				
Unit 8	Confirming details Making a complaint				
Unit 9	Buying a ticket Asking for and giving directions				
Unit 10	Making and responding to suggestions Reacting to what you see Describing places you know				

Unit 11	Offering help Passing on messages Asking someone not to do something Saying goodbye to visitors
Unit 12	Making requests Responding to requests Making comparisons
Unit 13	Making sure you understand Leaving a voicemail message
Unit 14	Saying what you think
Unit 15	Asking for clarification Agreeing and disagreeing Asking for and giving opinions
Unit 16	Asking about schedules Apologizing

Appendix4 Learning tips



Learning tips give additional guidance to help you develop your listening and speaking skills. You will find at least one Learning tip in each unit of this book. This appendix contains all the Learning tips from the book. Most Learning tips are useful in a wide variety of situations.

You can use this appendix in the following ways:

- 1 Read each tip carefully and make sure you understand. Go to the unit where the tip appears and practise again.
- 2 Find a tip for improving your listening. Choose one that you think is especially useful. Practise again, but this time listen to a different recording. Look in the Audioscript first to find a suitable recording.
- 3 Find a tip for improving your speaking. Choose one you like and practise again, on your own. Record yourself and listen afterwards to identify areas you can improve. If possible, practise with an English-speaking friend.
- 4 Practise the tips whenever and wherever possible. For example, make a habit of listening to the radio in English, or find a TV programme in English to watch regularly. Try to practise a different tip each time.
- 5 Use any additional help. For example, turn on the subtitle feature if available when watching a TV programme in English. Some radio stations have audioscripts of their programmes on the Internet. When you listen to songs in English, read the lyrics. If you watch a movie in English on DVD, use the subtitle feature to help you understand.

Take as many opportunities as you can to practise listening and speaking English and you will continue to improve.

WmM:

Learning tip

Remember to smile, and keep good eye contact when you are speaking to someone. This shows you are interested.

Wmiki2

Learning tip

Before you listen, always read the questions and make sure you know what information you are listening for (e.g. a date, a name, a price, etc.).

Wmfkt3

Learning tip

If possible, prepare yourself *before* you listen or speak in English. Think of the language that you might hear, and what you might need to say.

Learning tip

In a fast food restaurant, look at the pictures around you and the words on the menu board like *large*, regular and small.

Umb34

Learning tip

In English, people say *please* and *thank you* a lot. Always say *please* when you ask for permission, and remember to say *thank you*.

Umik 5

Learning tip

Listen for key words to help you identify each place. For example, if you hear *stamps*, then it must be a post office!

Umin6

Learning tip

Focus your listening. Listen only for the information you need. For example, listen for days, times, and names.

Unit?7

Learning tip

It is sometimes possible to guess what someone is going to say *before* they say it – especially in situations where people use the same language every time (e.g. checking in at an airport or hotel).

Umina

Learning tip

When you speak in English, don't worry about making mistakes. Keep talking! Don't stop to think or try to translate what to say in your head.

Unit 9

Learning tip

Try to *think* in English as much as possible. Whenever you have some free time, think of what you can say in different situations. For example, imagine a tourist stops you in the street and asks you a question. What could they ask? How could you answer?

UmM10

Learning tip

If possible, record yourself speaking. Then listen and think about things you can improve. Is your pronunciation clear? Can you hear any errors?

Umik11

Learning tip

When you listen and take a message, only note the important information. You don't need to write in complete sentences. Keep it short, and try to use abbreviations.

Umitt12

Learning tip

When you make a phone call to ask for something, make sure you have all the information you need. Keep the conversation short and say only what you need to say.

Unit13

Learning tip

Don't worry if you can't understand every word. Accept that you may sometimes need to ask someone to repeat or explain what they mean. The most important thing is that you must tell someone when you don't understand.

Umitt14

Learning tip

When you are listening to a presentation, listen for the words the speaker stresses. These are often the important words. Also notice how the speaker moves their voice up and down. This will help you to understand.

Umit 15

Learning tip

Before a seminar, always make notes of any important points you want to make, and any questions you want to ask. Preparing well in this way will help you participate actively in the seminar.

Umit16

Learning tip

After you answer a question it's a good idea to return it by saying *How about you? / What about you?* This helps to keep the conversation going, and shows you are interested.

Appendix5

Presentation evaluation



This appendix contains an evaluation form for assessing presentations, and a separate form for recording feedback on your own performance. You can photocopy these forms and use them in the following ways:

For self-study

Listen to a talk or presentation on the radio, or television. Consider each question on the *Presentation evaluation* form and give the speaker a grade. Note any areas you think are especially good, or weak, and give a final grade for your overall impression. Ask yourself how the speaker could improve.

In class

Listening to a presentation:

While you listen to a classmate give a presentation, consider each question on the *Presentation evaluation* form and give a grade. Give a final grade for your overall impression, and note any areas you think are especially good, or that need attention. Then tell your classmate your opinion, and add some suggestions to help them improve.

Giving a presentation:

After you have given a presentation, listen to your classmates' opinions of your performance and make a note of their grades on the My performance form. Note any strengths and weaknesses, and listen carefully to any suggestions for improvement. Study the feedback and try to improve on any areas of weakness.

Presentation evaluat	lion					
1 = excellent $2 = g$	$3 = \text{satisfactory} \qquad 4 = w$	<i>r</i> eak				
4 Were any visual aids	glish accurate? ice clear and easy to understand? well-presented and useful? ntain good eye contact?		4 			
Good points:		••••••	•••••			
Suggestions for improvement:						

		-				
My performance						
	Group's grades	Group's comments				
1 Organisation						
2 Language						
3 Pronunciation						
4 Use of visual aids						
5 Eye contact						
6 Overall impression						
My strengths:		******************************				
My weaknesses:	***************************************					
Group's suggestions for	improvement:	~~~~~~~~~~~~~~~~~~~~~~~~~~~~~~~~~~~~~~				

	· · · · · · · · · · · · · · · · · · ·			******************************		

Audioscript

These recordings are mostly in standard British English. Where a speaker has a different accent, it is noted in brackets.



CD1 Social and Travel

Umint

(Vladimir = Russian; Yoko = Japanese; Helen and Dan = American)

a Jake: Hi, I'm Jake.

Samantha: Hi, Jake. I'm Samantha. Nice to meet you.

Jake: Nice to meet you too. Are you a friend of Tim's?

Samantha: Yes, I am. We go to college

b Vladimir: Hello. My name is Vladimir

Yoko: Hello. Pleased to meet you. My name's Yoko Shirai.

Vladimir: Pleased to meet you too.

- c Hi, I'm Helen. Hi. I'm Dan.
- d My name's Jake Ward. Nice to meet you. Nice to meet you, too. My name's Yoko Shirai.
- e Hello. My name is Vladimir Petrov. I'm Helen Richards. Pleased to meet you. Pleased to meet you too.
- f Hello there. I'm Jake. What's your name? I'm Helen.

Nice to meet you, Helen.

- g Hi, I'm Samantha. Hi Samantha, I'm Vladimir,
- (Daniela = Italian; Joshua = Canadian; Shizuka = Japanese) Tom: So, Daniela. Where are you from?

Daniela: I'm from Italy.

Tom: Great. What do you do there?

Daniela: I'm a nurse.

Tom: Really? And where do you live? Daniela: In Rome, It's the capital.

Tom: Nice to meet you Joshua. So, where are you from?

Joshua: I'm from Canada.

Tom: Oh yes? What do you do there? Joshua: I'm a sales manager for a small computer company.

Tom: I see. And where do you live? Joshua: In Vancouver. It's a great place. You

should visit sometime.

Tom: Hello Shizuka. Are you from Thailand? Shizuka: No, actually I'm from Japan.

Tom: Oh, sorry. Japan. What do you do there?

Shizuka: I'm a teacher. I teach science. Tom: That's great. So do you live in Tokyo? Shizuka: Yes, that's right.

- a So you work with computers?
- What do you do?
- c I'm a science teacher in a high school.
- d Do you live in Manchester?
- I've never been to Portugal.
- So you've got two sisters and one brother?
- You're getting married next month!

(Teresa = Brazilian; Ang = Chinese) Teresa: It's a bit cold today, isn't it?

Ang: Yes, it is. I hope it gets better soon. I want to start playing golf.

Teresa: Oh, really? You play golf? Me too. Who is your favourite player?

Ang: Tiger Woods, for sure.

Teresa: Where do you play?

Ang: Near my home in Shanghai, there's a golf course.

Teresa: So, you live in Shanghai. That's interesting. It's an exciting place, isn't it?

Ang: Yes. There's so much happening there these days. It's amazing. What about you? Where are you from?

Teresa: I'm from Brazil. I live in Brasilia, the capital.

Ang: Oh yes. I've never went there* Teresa: You should go. It's a beautiful city.

O*Did you notice?

Ang says I've never went there. A native speaker would say I've never been there. [In American English, I never went there is also possible.]

6

- Where are you from?
- b What do you do?
- c Are you married?
- Do you have any children?
- Do you enjoy your job?
- Do you have any plans for the weekend?

(7)

- a I'm from Manchester.
- b I'm going on holiday next week.

- c I'm starting a new job on Monday.
- I like sport.
- I'm going to a football match tonight.
- My brother lives in New Zealand.

Umfi:2

(Carlos = Spanish)

Assistant: Excuse me. Do you need any help?

Carlos: No thank you. I am fine. I'm just looking.

Assistant: That shirt's in the sale. Today's the last day.

Carlos: Oh, right. Hmm. Well, I like the

Assistant: It's £20 in the sale. The normal price is forty.

Carlos: Oh, OK. That's quite good. Oh, that iacket is nice. How much is it?

Assistant: That's half price too - £120, It's leather, made in Italy. Would you like to try it on?

Carlos: Oh, yes. I like it a lot. It is too good.* Assistant: Mmm, yes. I think it suits you. Carlos: Really? Well, OK then. I'll take it. Assistant: And the shirt as well?

Carlos: Er. Well, what size it is?* Assistant: It's a medium. I'm sure it'll fit you, and it will go very nicely with the

Carlos: OK. I will take the shirt as well!

◇*Did you notice?

Carlos says It is too good. A native speaker would say It is really good. He also says Well, what size it is? A native speaker would say What size is it?

- a No, I'm sorry. We haven't got this T-shirt in
- Yes, here you are. We've got your size.
- c We've got this jacket in brown, but not in
- d I'm afraid we haven't got it in blue, but we've got it in green.
- e These jeans are in the sale. They're half
- f Yes. You're in luck. This is the last pair we've got, and they're in your size.

10

- a Do you need any help?
- b That jacket's in the sale.
- c What size do you want?
- d Thank you, I'll take it.
- e How much is this hat?
- f Are these shoes in the sale?
- g Where's the cash desk?
- h Can I pay by cheque?
- i Do you have this shirt in medium?
- Where are the changing rooms, please?

(Kumiko = Japanese)

Kumiko: Excuse me. How much is that

coat?

Stallholder: It's a hundred and twenty quid.

Do you want to try it on?

Kumiko: Oh, er ... yes please.

Stallholder: Here you are.

Kumiko: Thanks. Hmm.

Stallholder: It suits you. You look great.

Kumiko: Thank you.

Stallholder: That's 100% pure wool. From one of the top designers in Paris.

Kumiko: Oh, right. It's very nice, but it's a little expensive.

Stallholder: No it's not! It's a bargain. The normal price for that in the shops is three hundred quid.

Kumiko: Oh, OK. But I think maybe it's too big for me.

Stallholder: It fits you perfectly. Don't worry. Look, you can have it for a hundred. That's a special offer, only for you.

Kumiko: Hmm. £100. OK. I take it!* Can I

pay by credit card?

Stallholder: Sorry, dear. Cash only.

O*Did you notice?

Notice Kumiko says I take it! A native speaker would say I'll take it.

- (b, f = American)
- a thirteen pounds
- b forty dollars
- c fifty euros
- d sixteen pounds
- e seventy euros
- f eighteen dollars
- (b = American; d = Australian)
- a All the T-shirts on this rack are three pounds ninety-nine.
- b Those jeans are in the sale. They're nineteen dollars ninety.
- No, this jacket isn't in the sale, I'm afraid.
 It's a hundred and eighty-nine euros.

- d A: Is this shirt in the sale?
 - B: That shirt? Let me just find the price for you. Yes, it's seventeen dollars and fifty cents.
- e Let me have a look. Yes, these shoes are twenty-nine pounds ninety-five.
- f That black jumper? It's nineteen euros.

14

Customer: Excuse me. Can you help me, please?

Assistant: Yes, of course. How can I help?
Customer: How much are these trousers? I can't find the price.

Assistant: Er, let me have a look. Here it is. They're £35.

Customer: Oh, OK. Can I try them on? Assistant: Yes, of course. The changing rooms are over there.

Wmill3

115

- a Would you like to see the dessert menu?
- b Can I have the bill, please?
- c How would you like your steak?
- d Are you ready to order?
- e Excuse me? Can I have two coffees and a tea, please?
- f Is everything all right with your meal?
- g Could I have some more rice, please?
- h I'll have the soup to start with, please.
- i Can you tell me what the House Special is, please?

16

- a Can I get you anything to drink?
- b Are you ready to order?
- c What would you like for a starter?
- d And for your main course?
- e Would you like a dessert?

17

- a Do you want dessert?
- b Can I take your coat?
- c Where do you want to sit?
- d What would you like as a starter?

18

- a Could I have a menu, please?
- b What do you recommend?
- c Do you have a set menu?
- d What soft drinks do you have?
- e Can I have the bill, please?
- f Is service included?
- g What specials do you have today?
- h Where's the toilet, please?

- (speakers a and c = American)
- a Mmm. It's excellent. This meat's very tender, and these carrots and peas are really tasty.
- b Well, it's not very good, I'm afraid. It's a bit too salty. I can't really taste the tomato.
- c The chicken's a bit too spicy for me. I like hot food but this is too hot. The rice is good, though. Waiter! Can I have a glass of water, please?
- d It's delicious, and the fruit's all really fresh. Mmm. The pineapple's a bit too sweet for me, though.

20

- a What's your soup like?
- b How's your chicken?
- c What's the chocolate cake like?
- d Is your pizza nice?
- e How's the ice-cream?

(Customer = Russian; Assistant = American)

Customer: Oh, hello. Can I have a double

cheeseburger, please?

Assistant: Do you want fries with that?

Customer: Erm, yes please. Assistant: What size?

Customer: Sorry, what do you mean?

Assistant: Do you want small, medium or

large fries?

Customer: Oh, er medium, thanks. Sorry, I don't speak well English.*

Assistant: And a drink?

Customer: Erm. ves. A coffee, Small,

Assistant: OK, so that's one double cheeseburger with medium fries and a small coffee. Is that everything?

Customer: Yes, thank you. Assistant: That's \$4.98.

→*Did you notice?

The Russian man says I don't speak well English. This should be I don't speak English well.

Uml04

22

- a Mr Jacobs: Now, I'd like you to meet my wife, Carol.
- b Mrs Jacobs: Hello. Nice to meet you.Mr Jacobs: And this is my daughter, Lisa.Lisa: Hi. Nice to meet you.
- c Lisa: How was your trip?
- d Mr Jacobs: And over here is my son Martin. Martin? Come and say hello.

Martin: Hi there. Pleased to meet you.

Mr Jacobs: Now, let me show you to your room.

23

OK, so let me show you around. This is the hall, of course. On the left is the kitchen ... and on the right is the dining room. And then along here, if you follow me, on the right is the lounge. This is where we spend most of our time. OK, so that's the downstairs. Oh, I nearly forgot, there's a toilet here just at the bottom of the stairs. So, let's go upstairs now ... On the left is our room, that's my husband Kevin and me. And opposite is Abigail's room. This is your room, along here next to Abigail's. It's quite big. Oh, yes, and the bathroom is at the end. Right, I think that's everything ... Do you want to unpack?

24

- a The kitchen is downstairs, on the left.
- b The dining room is downstairs, on the
- c The lounge is next to the kitchen.
- d The toilet is at the top of the stairs.
- e Mr and Mrs Woods' room is at the top of the stairs, on the left.
- f Abigail's room is next to her parents' room.
- g The bathroom is at the end.
- h Paula's room is next to the bathroom.

25

- a This is the dining room and on the right is the lounge.
- b The kitchen is on the left.
- c My room is on the right.
- d It's a big room with a view of the park.
- e Teresa picked up the bag and took it upstairs.
- f We left our coats in the kitchen.
- g I'd like a cup of tea, please.

1 26

OK, so breakfast is from 7.30. Anytime is OK. You can have cereal and toast, and make yourself a cup of tea. We always have dinner at 6.30, though, so please don't be late. We don't have a bath, but you can have a shower every morning. The bathroom is busy, so please go in at seven and try to finish by twenty past. I won't clean your room, so you have to keep your room tidy, but I'll wash your towels and sheets once a week. You'll have clothes to wash, so you can do your washing on Sundays. You don't have to do it yourself. I can do it, but it's an extra €10 a week. Er, let me see. What else? Oh, you can use the phone for local calls but

not for international calls, OK? There's a pay phone at the end of the street. You can use that to phone home. Oh, and here's your key. You can keep it with you while you're here, but please come back home before midnight. We like to sleep well in this house! OK, I think that's everything. You can always ask if you're not sure ...

Umit(5

27

- a Can I have ten first class stamps, please?
- b I'd like to open a bank account.
- c How much is it to send this letter to Mexico?
- d I need to order a new cheque book.
- e I'd like to check my balance, please.
- f I'd like to send this parcel by registered mail.
- g 1'd like to send this letter special delivery, please.

(Bank clerk = Canadian)

We need proof of your identity, so that means your passport, of course, and one other form of ID such as your driving licence ... or, if you have one, an ID card is fine. We also need proof of where you live, so something official with your name and address on ... a telephone or electricity bill, for example, or if you rent, then your rental contract showing your name and address. Oh, also, if you are a student we need a letter from your school, or, if you have a job, then a letter from your employer.

(Bank clerk = Canadian)

Well, this is a basic bank account, so you will get a cash card to use when you want to withdraw money. You can deposit money, too, of course ... that's cash and cheques, free, but you can't have a cheque book or a credit card, I'm afraid, with this account, and there's no loan facility.

30

- a Customer: I'd like to open an account. Clerk: Certainly. Can you fill in this form? Our New Accounts Manager will see you shortly.
- b Customer: I want to cash this cheque, please.
 - Clerk: Please can you write your address on the back?
- c Customer: I need to transfer some money to my savings account.
 - Clerk: No problem. Can you show me your bank card, please?

31

- a Customer: Oh, er, hello. Er. Yes. Can I send this by airmail, please?
 - Clerk: One postcard? Where do you want to send it?
 - Customer: To France. Oh, I have three actually.
 - Clerk: Three postcards will be £1.50. Customer: OK. Thanks.
- b (Customer = Russian)
 - Customer: How much is it to send this parcel by airmail?
 - Clerk: Where's it going to?
 Customer: To Poland?
 - Clerk: How much does it weigh?
 - Customer: Sorry, I not know.*
 - Clerk: If you give it to me, please, I'll weigh it for you.
 - Customer: Oh, yes. Thank you.
 - Clerk: Let me see ... er, normal airmail
 - will be £11.70. Customer: OK. Thanks.

O*Did you notice?

The Russian man says I not know. A native speaker would say I don't know.

- c Customer: Can I send this letter by airmail, please?
 - Clerk: Of course. Where's it going to? Customer: To Japan. How much is it please?
 - Clerk: That's £3.
 - Customer: Ok, thanks. How long will it take?
 - Clerk: About five days.
 Customer: Ok. Thanks a lot.
- d (Customer = Australian)
 - Customer: Hello. I'd like to send this letter to Australia, please. It's quite urgent.
 - Clerk: OK. If it's urgent, you should probably send it by special delivery.
 - Customer: How much will that cost?
 - Clerk: That'll be £6. Customer: Thanks a lot.

32

- a How can I help you?
- b Is it urgent?
- Well, you'll probably want to send it by surface mail, then.
- d By surface mail? Usually four to six weeks.
- e Let me see. It weighs 1.4 kilos, so that will be £21 by airmail and £10.20 as a surface parcel.
- f Usually six to ten days.

33

- a Clerk: The commission is 2 per cent. Customer: That's fine. Can I change some dollars please?
- b Clerk: We charge £3.50 commission. Customer: Hmm. I'll think about it, thanks.
- Clerk: One euro will get you 67 pence.
 Customer: Yes, that's OK. Here's my passport.
- d Clerk: One US dollar is 109 Japanese yen.

Customer: I think I'll leave it, thank you.

134

- e Today's exchange rate from dollars to euros is .75.
- f Yes, we can change traveller's cheques, but we charge £4.50 commission.
- g No, we don't charge any commission.
- h The exchange rate from pounds to dollars isn't very good today, I'm afraid.
- Yes, a hundred euros will get you seventyfive pounds today.

Umitt6

35

- a (A and B = American)
 - A: What's the matter?
 - B: I don't feel very well. I've got a bad cough.
 - A: Oh, dear. I'm sorry to hear that.
- b (A and B = Australian)
 - A: What's wrong?
 - B: My back aches.
 - A: Ah, poor you!
- c A: Are you feeling OK?
 - B: Not really. I think I've got a cold.
 - A: I hope you feel better soon.

\$36

- a (b, d and f = American)
 I walked home last night in the rain, and now I have a really bad cold.
- b I've got a terrible cough. I think it's getting worse.
- Sorry, I can't play tennis tomorrow. I've got terrible backache.
- d I spent too much time outside yesterday, and now I've got sunburn!
- e I don't feel very well. I think I have a temperature.
- f I don't know why, but I've got a bad sore throat this morning.

(Chemist = Indian)

- a Chemist: Hello. Can I help you? Chemist: Yes, you can try this cream. It's very good.
 - Chemist: Just a small amount, twice a day.
- b Chemist: Hello. Can I help you? Chemist: Yes, you can try these throat

tablets. They're very good.

Chemist: Take one every four hours.

c Chemist: Can I help you?

Chemist: Take these tablets. They'll soon bring your temperature down.

Chemist: You can take two tablets twice a day.

- d Chemist: Hello. Can I help you?
 Chemist: This medicine is very good.
 Chemist: Take one spoonful three
 times a day.
- e Chemist: Can I help you?

Chemist: You could try this cream. It's very good for sunburn.

Chemist: You can use quite a lot. It's not very strong.

(Adli = Saudi Arabian; Fernando = Spanish)

Receptionist: Hello.

Adli: Oh, hello. I make an appointment please?*

Receptionist: Yes, of course. When would vou like?

Adli: Thursday is OK. In the morning if possible.

Receptionist: OK ... You can see Doctor Brown at 10.30. Is that all right?

Adli: Yes, that's OK.

Receptionist: And your name is...?

Adli: Adli Zaid. That's Z-A-I-D.

Receptionist: Thank you. That's fine.

Adli: So that's Doctor Brown on Thursday at 10.30.

Receptionist: That's right. Adli: OK. Thank you. Bye.

Receptionist: Hello.

Fernando: I'd like to make an appointment please.

Receptionist: Certainly. Who's your doctor? Fernando: Doctor Williams.

Receptionist: OK ... Er, Doctor Williams is busy all day today but Wednesday at 3pm is possible.

Fernando: Great.

Receptionist: And you are ...?
Fernando: Fernando Silva.
Receptionist: That's S-I-L-V-A?
Fernando: Yes, that's right.

Receptionist: OK. Thank you. I've put you in.

Fernando: So that's Wednesday at 3pm, with Doctor Williams.

Receptionist: Yes, that's fine. Fernando: Thanks a lot. Bye.

O*Did you notice?

Notice that Adli says I make an appointment, please? A native speaker would say Can I make an appointment, please? or I'd like to make an appointment, please.

(139)

- 1 doctor, water, pharmacy, tablet, sympathy
- 2 problem, important, conversation, patient, temperature
- 3 Have you got something for a headache? What have you got for a sore throat?
- 4 Take regular exercise.
 I was ill a week ago.
 Can I make an appointment, please?

440

- a Hello. Doctor Park's surgery.
- b When would you like to come?
- c Doctor Park can see you at 4:30 on Thursday. Would that be OK?
- d And what's your name please?
- e OK, that's fine.

Receptionist: Yes, that's right. We'll see you on Thursday. Goodbye.

(41)

- a Hmm. OK, well I think you have a very bad sore throat. I'll give you a prescription for some tablets. I want you to take two of these every day ... that's one in the morning and one at night. Oh, and drink lots of water as well. That will help.
- b (The doctor = Indian)
 Yes, well a problem like backache is always very hard to deal with ... there are so many reasons why people get backache. However, it's painful, so I'll give you some cream. Use it at night before you sleep, and see me again next week.
- c (The doctor = South African)
 Well, the good news is that I don't
 think it's the flu, but you do have a bad
 cold and cough. You don't need any
 medicine, just stay in bed and take it
 easy. Oh, and I wouldn't recommend
 going to work for three days or so.

Wmik?7

(Da-Ho = Chinese)

Check-in clerk: Can I have your ticket and

passport, please?

Da-Ho: Yes, of course. Here you are. Check-in clerk: Did you pack your bags yourself?

Da-Ho: Yes.

Check-in clerk: How many bags are you checking in?

checking in:

Da-Ho: Just one. I'm taking this hand

Check-in clerk: Are there any sharp items in your hand luggage?

Da-Ho: No, there aren't.

Check-in clerk: Would you like an aisle seat

or a window seat?

Da-Ho: A window seat if possible, please. Check-in clerk: OK. Here you go. This is your boarding card. The flight leaves at 1.20. Go to Gate 17 around 12.30. Have a nice flight.

Da-Ho: Thank you.

(43)

a Hello. Can I have your passport, please?

- b Thank you. Oh, and have you got your ticket?
- c Thank you. Did you pack your bags yourself?
- d How many bags are you checking in?
- e Are you taking any hand luggage on board?
- f Are there any sharp items in your hand luggage?
- g Would you like an aisle seat or a window seat?

Check-in: OK. Here you go. This is your boarding card. Your flight leaves at four o'clock. Enjoy your flight.

(Da-Ho = Chinese; Immigration

officer = American)

Immigration officer: Where are you travelling from today?

Da-Ho: From London.

Immigration officer: What's the purpose of your visit?

Da-Ho: Business, I'm afraid. I have a meeting tomorrow.

Immigration officer: Do you have anything to declare?

Da-Ho: No, nothing to declare.

Immigration officer: Where are you going to stay?

Da-Ho: At the Orlando Hotel.

Immigration officer: How long are you going to stay in the country?

Da-Ho: Just three days. I go* Beijing on Monday.

Immigration officer: OK, that's all. Thank you very much. Enjoy your stay in LA. Da-Ho: Thanks a lot.

O*Did you notice?

Notice that the Da-Ho says I go Bejing on Monday. A native speaker would say I go/ I'm going to Bejing on Monday.

(Immigration officer = American)

- a Where are you travelling from today?
- b What's the purpose of your visit?
- c Do you have anything to declare?
- d Where are you going to stay?
- e How long are you going to stay in the country?

OK, that's all. Thank you very much. Enjoy your stay in LA.

(Mrs Hatano = Japanese; Eduardo = Brazilian; John = American)

a Simon: Excuse me. Are you Mrs Hatano?

Mrs Hatano: Yes, I am.

Simon: Pleased to meet you. I'm from World Tours. I'm here to take you to your hotel.

Mrs Hatano: OK. Good.

Simon: How was your flight? Mrs Hatano: It was fine, thank you.

Simon: May I take your bags?
Mrs Hatano: Yes. Thank you very much.

Eduardo: Hi, John. Great to see you.
 John: Hi Eduardo.
 Eduardo: Here. I'll take your bag.
 John: Thanks. I'm exhausted!

Eduardo: Was the flight OK? John: Yeah, not bad, thanks.

Unika

47

- a Do you have a room with a view?
- b All our rooms are en-suite.
- c We'd like a double room, please.
- d I'm afraid we're fully booked.
- e Yes, we have a room available for those dates.
- f Does the price include breakfast?
- g Can I have your name please?
- h Yes, I've booked that for you now.

(Juan Carlos = Spanish)

Juan Carlos: Excuse me.

Receptionist: Yes, how can I help you?

Juan Carlos: How much is a single room,

please?

Receptionist: A standard single is sixty

euros a night.

Juan Carlos: I see. And do you have any non-smoking rooms?

Receptionist: Yes, we do. All our rooms are non-smoking.

Juan Carlos: Oh. Are the rooms airconditioned?

Receptionist: Yes, they are.

Juan Carlos: That's good. And is breakfast included?

Receptionist: No, breakfast is ten euros extra, but it's very good.

Juan Carlos: OK. Oh, and one last question. How far is it to the city centre from here?

Receptionist: Around two kilometres. It's a nice walk.

Juan Carlos: OK. Thank you very much for your help.

Receptionist: You're welcome.

(149)

Receptionist: Here's your room key. Your room is 254.

Guest: Thank you. It's a non-smoking room, isn't it?

Receptionist: Yes, that's correct. All our rooms are non-smoking.

Guest: Good. And breakfast starts at six thirty, doesn't it?

Receptionist: Yes, six thirty, that's right. Enjoy your stay.

(Aiko = Japanese; Ulrike = German; Rashid = from UAE; Marc = French)

Aiko: It's a really nice room, but it's a bit small. There's a mini-bar, though, which is great, and the TV has lots of movie channels.

Ulrike: Yes, the room's fine, thanks. It's pretty big and there's a nice balcony. There's also a hair dryer and an iron and ironing board, which is useful because a lot of my clothes need ironing.

Rashid: Yeah, it's good. I like it. It has a bath and shower, which is great because I always like to have a bath in the evening ... and there's a nice view over the park. I can make tea and coffee, too.

Marc: The bed's huge. It's the biggest I've ever seen! Oh, and the air-conditioning is really good, too. That's so important in hot weather.

(Receptionist = Brazilian)

You can have breakfast from 7 to 10 every morning in the café over there, next to the gift shop. There is an Italian restaurant on the third floor, and the bar is open until 2am. We have a fitness centre on the top floor, and there's a swimming pool up there too.

(Receptionist = Brazilian)

- Normally it's at 11, but you can have a late check-out until 2pm if you like.
- 2 Yes, we'll deliver it to your room. What paper would you like?
- 3 No problem. Just tell us the time you want us to call you.
- 4 Yes, it's a next day service. Put it in the bag and the maid'll collect it.
- 5 Yes, we have 24-hour room service.
- 6 We don't, I'm afraid, but there is an internet café around the comer.

53

Do you have internet access?
What time do you serve breakfast?
Do you have any non-smoking rooms?
What restaurants do you have?
Do you have a room with a view?

Walkey

(Clerk = Chinese)

Clerk: Next, please.

Stephan: Can I have a single to the city

centre, please?

Clerk: A single? Of course, here you are.

Stephen: Oh, how long does it take?

Clerk About thirty minutes.

Stephen: What time's the next train?

Clerk: The next train's at 3.15.

Stephen: Er, which platform does it leave

from?

Clerk: Platform 3. Over there.

Stephen: Thank you. Clerk: You're welcome.

658

- a Next, please.
- b A return? Of course, here you are.
- c That's £18.20, please.
- d About forty-five minutes.
- e The next train's at 1.15.

Clerk: Platform 9. Have a good journey.

(i = from New Zealand; j = South African)

a The 7.45 train to Edinburgh will leave from Platform 1. Platform 1 for the 7.45 to Edinburgh.

- b The 7.49 service to York will depart from Platform 3.
- c The train to Cambridge will depart from Platform 9 at 8.15. That's Platform 9 for the 8.15 service to Cambridge.
- d The 7.50 intercity service to Liverpool Lime Street is delayed. This train will now leave at 8.10, from Platform 7.
- e The 7.45 train to Belfast will leave from Platform 1. Platform 1 for the 7.45 to Belfast
- f The 5.49 service to Bristol will depart from Platform 3.
- g The train to Newcastle will depart from Platform 9 at 8.15. That's Platform 9 for the 8.15 service to Newcastle.
- h The 10.50 intercity service to Liverpool Lime Street is cancelled. We apologize for any inconvenience this may cause.
- i The 9.10 coach service to Wellington will leave from Bay 12. That's Bay 12 for the 9.10 service to Wellington.
- j Passengers waiting for the 3.05 service to Cape Town please go to Bay 3. That's Bay 3 for the 3.05 service to Cape Town.

(Stacey = South African)

I've got a really busy day today. At 8.30 I have a breakfast meeting with Mrs Jenson at ALC. Then I have to be back by ten for a meeting with Bob and Sean. Before lunch around quarter to twelve I'm seeing Helen to go through the sales report. Then it's off to lunch at one with Dan Chester. He's from Karanco. After lunch I've got to go to GEO International for another meeting. That's from 2.30 to around four. And finally it's back to collect Janet from school at 5.15. What a day!

58

- a (A = American)
- A: You go along Nether Street and turn right.
- B: OK.
- A: And the internet café is on your left.
- B: Thank you.
- b (B = American)
- A: Can you tell me where the subway is, please?
- B: Sure. You turn left and go past the bank. The subway's on the left.
- A: Thanks very much.
- c (A = American; B = Indian)
- A: So you go along Station Road and turn right onto Market Street.
- B: So, turn right onto Market Street.
- A: Yeah. And then go straight along Market Street and you'll see it on your left. It's on the corner of Northern Road.
- B: Thank you.

- d (A = American; B = Brazilian)
- A: Well, the quickest way is to go out onto Station Road and then turn right straight away onto Broadway.
- B: Broadway?
- A: Yes, that's right. Go along Broadway, and then turn right into North Passage. You'll see it on the left.
- B: Thanks very much.
- e (A = American)
- A: Oh, it's on the High Street, so from Station Road you want to turn right onto Nether Street, then take the second road on the left. That's High Street.
- B: OK? And is it far?
- A: Not really. Once you're on High Street you just follow the road until you get to the corner with Old Roman Way. Then you'll see it on the left.
- f (A = American)
- A: OK, the quickest way is to turn right onto Broadway, then turn left into Willow Way.
- B: OK
- A: Then go along Willow Way until you reach Oak Street?
- B: Oak Street?
- A: Yes, then turn left into Oak Street. Go along Oak Street, then straight over Ribbon Hill into Archway.
- B: So, straight over Ribbon Hill into Archway?
- A: Yes, go along Archway until you reach Museum Street, then you'll see it in front of you.
- B: Thank you very much.

(159)

- A: Go along here and turn left. The bus station is on the corner.
- B: On the comer?
- A: Yes.
- A: The post office is past the bank on the left
- B: OK, so past the bank on the left?
- A: Yes.

60

- a Go along here, and turn left. The train station's on the right.
- b The post office is just there, on the corner.
- c I think the police station is on Park Lane.
- d Go past the supermarket and the library's on the left.
- e The train leaves at 4.30.
- f There's a bus at 9.45.

- (speakers a, d and e = American)
- a Can you tell me where the subway is, please?
- b Where's the bus station, please?
- c Excuse me. How do I get to Henry's Wine Bar?
- d Can you tell me where the supermarket is, please?
- e Excuse me. How do I get to the Tourist Information Office?

Wmile 10

62

- a Are there any good markets here?
- b What museums do you recommend?
- c Where's the best place to go shopping?
- d Are there any temples I can visit near here?
- e Is there a guided tour I can go on?

(Assistant = Chinese)

- Yes, Wong Tai Sin temple is very popular.
 It's about five minutes from here.
- 2 Yes, there are lots. Hong Kong is famous for markets. Stanley market is very popular and there's a good night market in Temple Street, too.
- 3 Yes. A tour bus leaves from just across the road, every fifteen minutes.
- 4 You can find good shop everywhere*, but Central district and Causeway Bay are worth trying first.
- 5 There are many good ones. There's the Space Museum, the Science Museum, there's a very good art museum and the Horse Racing Museum is popular too.

→*Did you notice?

Notice that the Tourist Information Office assistant says *You can find good shop* everywhere. A native speaker would say *You can find good shops everywhere*.

184

Jim: So, this is our first day in New York. What shall we do?

Denise: Well, how about going to the Metropolitan Museum of Art? People say it's really good.

Jim: I'd rather not do that today. The weather's great. I want to be outside.

Denise: OK, well ... why don't we go to the Statue of Liberty?

Jim: That's a good idea. And afterwards what about going to Central Park?

Denise: Sure. That sounds great. Oh, and I want to go to Times Square as well.

Jim: That's fine with me. Let's go there first. It's not far from here.

(Giulia = Italian)

Bill: OK. So this is called The Rocks. The guidebook says this is where white people first arrived in 1788.

Giulia: Right, Let's look around ...

Bill: ... Well, here's Sydney Opera House. It says here it opened in 1973. What do you think?

Giulia: How amazing! It looks still very modern.*

Bill: Let's go in and have a look ...

Giulia: ... Here we are. The Botanic Gardens. Bill: How beautiful! There's a guided walk

starting soon. Shall we go on that? ...

Giulia: OK.

Giulia: Darling Harbour. The guidebook says there's a great view from here.

Bill: Yes, look! It's fantastic! Wait a minute, I want to take some photos of this ...

Giulia: ... Here it is. The Aquarium. Ah, it's huge!

Bill: Yes. It's one of the biggest in the world, apparently. Where's the entrance?

Giulia: Over there. But let's sit here for a minute. I'm exhausted! ...

O*Did you notice?

Notice that Giulia says It looks still very modern. A native speaker would say It still looks very modern.

66

That's a good idea.
That sounds great.
I don't really want to do that.
I'd rather do something else.
I don't mind.
It's up to you.
That's fine with me.
That sounds fun.

(The speaker = Spanish)

We are now in Placa Catalunya, at the centre of the city ... And to your left you can see the start of Las Ramblas, a long street of two kilometres, where you can find shops, bars, restaurants, markets, great theatres

... everything! You should walk down Las Ramblas while you are in Barcelona.

... Ladies and gentlemen, we are coming to one of the most famous sights of Barcelona, La Casa Batlló. It is an excellent example of modernist art. Antoni Gaudí designed the building, and everything inside, even the furniture ...

... Here on the right you can see Casa Milà, also called La Pedrera, which is perhaps the most famous of all his buildings. There is no straight line anywhere, and even the walls aren't straight, but like a wave. It was built

between 1905 and 1910 as an apartment block and office building ...

... And now we can see Sagrada Farnilia, the unfinished cathedral of Barcelona. Building began in 1882 and they are still working to finish it. Gaudí spent over 40 years working on this cathedral. On the right you can see ...

Review1

68

- 1 Do you need any help?
- 2 Are you ready to order?
- 3 Pleased to meet you.
- 4 Hello. How's it going?
- 5 How many stamps would you like?
- 6 Can I have your boarding card, please?
- 7 This is my husband, Miguel.
- 8 What do you think of the castle?
- 9 I'm going on holiday tomorrow.
- 10 Bye for now.

69

- 1 a Excuse me. Where's the cash desk?
 - b Sorry, how much are these?
 - c OK. I'll take it.
- 2 a I'll speak to you later.
 - b Please call me soon.
 - c Is it OK it I use your phone?
- 3 a You should take these tablets.
 - b Have you got something for a cough?
 - c Can I have a prescription, please?
- 4 a Pleased to meet you, too.
 - b Great music, isn't it?
 - c How about you?
- 5 a I think I'll leave it.
 - b I'll take these.
 - c How much are these?
- 6 a I'll have the soup and then a steak.
 - b Can I have the bill, please?
 - c Can I order now?
- 7 a Can you give me a cheque, please?
 - b Do you accept cheques?
 - c Can I pay this cheque in, please?
- 8 a Helen, I'd like you to meet some of my friends.
 - b Pleased to meet you, Helen.
 - c You don't know my friends, Helen.
- 9 a Where were these jeans made?
 - b What size are these jeans?
 - c How much are these jeans?
- 10 a Yes, that's fine.
 - b I'll think about it, thanks.
 - c Can I change this into euros, please?

CD2 Work and Study

Umik 11

(Rita and customer a = South African)

a Rita: Hello. Do you need any help? Customer: Yes, thanks. I'm here to see Mr Egbe. Erm, where's his office. please?

Rita: It's along here. Let me show you the way.

Customer: Oh, thank you very much.

b Rita: May I help you?

Customer: Er, yes. Do you have a price

list?

Rita: Yes, we do. Here you are. Customer: Thanks a lot.

Rita: I'll give you a new catalogue, too.

c Customer: Hello. Rita: Yes, can I help you?

> Customer: Thanks. I'm looking for a television. What special offers have you got?

Rita: We have a good one over here. Shall I show you?

Customer: Yes, please.

Rita: It's in the sale at the moment,

- a Excuse me. How much are these?
- b Sorry, but I don't know where I put my catalogue.
- c Can you tell me where the sales office is, please?
- d This pen is broken, I'm afraid.
- e This box is heavy!

(Rita and Chris = South African)

a Chris: Hello. Do you know where Charles is?

Rita: I think he's at lunch.

Chris: Oh, well. Can you ask him to call me when he gets in?

Rita: OK. I'll tell him.

b Judith: Is Cynthia there?

Rita: No, she isn't, I'm afraid.

Judith: Hmm. We've got a meeting this afternoon, but Meeting Room 1's busy so can you tell her we've changed it to Meeting Room 4?

Rita: OK. I'll tell her.

c Chris: Where's Kevin?

Rita: I don't know, I'm afraid.

Chris: Well, I need this month's sales report. Erm, can you tell him to email it as soon as possible? It's very important.

Rita: The sales report? Sure, no problem.

d Judith: I'm trying to find Sue. Have you seen her?

Rita: Not since this morning. I think she's with a client.

Judith: Well, we have a meeting at two o'clock. Remind her if you see her, will you?

Rita: Yes, OK, Judith. Two o'clock. I'll remind her when I see her.

e Chris: I can't find the key for the store cupboard. Do you know where it is? Rita: 1 think Joseph had it.

Chris: Ah, well, can you tell him I need it?

Rita: OK.

(Sue and Charles = American; Rita = South African)

1 Sue: Hi, Rita.

Rita: Oh, hi, Sue. Judith came in. She said don't forget the meeting at two o'clock

Sue: No, I won't forget.

2 Cynthia: Hi Rita, any messages for me? Rita: Yes. Judith said the meeting this afternoon is in Meeting Room 4, not 1, OK?

Rita: OK. Thanks.

3 Joseph: Hi, Rita.

Rita: Oh, hi, Joseph. Chris says have you got the key for the store cupboard?

Joseph: Oh, yes. It's in my pocket!

4 Charles: Right, I think that's everything. Rita: Oh, there's one more thing. Chris wants you to call him.

Charles: Oh, OK. Thanks.

5 Rita: Has Chris managed to contact you?

Kevin: No. why?

Rita: Oh, he wants you to email this month's sales report as soon as possible. He said it's very important.

Kevin: Oh no, I forgot! Thanks for telling me.

(John = American)

a Hello. It's Mr Brown. Can you tell David to call me when you see him?

b Hi, John here. Can you ask Chris to bring this week's business report to my office?

- c Hi. It's Anna. If you see Helen, please tell her to take the store key back to reception.
- d Hi, Martin here. We've got a meeting in Room 2 at three o'clock. Can you tell Lisa, please? I can't find her.
- e Hello. Mr Brown here again. Can you tell George that the report is for January the third, not the eighth? Thanks.

a Oh, and can you send an email to Helen? Tell her there's a meeting next Tuesday ... I'm not sure she knows.

b Can you call David Green and ask him to send the report? I don't know why I haven't got it yet.

c Great, so that's it. Oh, one more thing. Could you ask Bob if he can come at five? It's late but that's the only time I can

d Would you mind emailing John at head office for me? Ask him to come to next week's presentation.

Please can you make six copies of the Clarkson file? I need it by lunchtime.

8

a A: Well, I'd better go now.

B: Well, it was great to see you. Thanks very much for coming.

b A: I have to leave now, I'm afraid.

B: Well, I hope to see you again soon. Have a safe journey.

c I have to go now to catch my train.

d Well, it's time for me to go.

e I must go now. My taxi's waiting.

Well, I'd better go. It's been a very useful meeting.

Umlitt12

(8)

Assistant: Hello?

Customer: Hello. Do you sell office

furniture?

Assistant: Yes, we do.

Customer: I'm looking for a desk. Assistant: Oh, we have a wide range of

desks.

Customer: Great. Can you send me a catalogue so I can have a look?

Assistant: Hello, Hadley Office Supplies? Customer: Hi. Er, do you sell photocopiers?

Assistant: No, I'm afraid we don't.

Customer: Oh, OK. Thanks.

Assistant: Hello?

Customer: Hi. Do you have any printer

cartridges?

Assistant: Yes, we do. We sell all the main

brands

Customer: OK, thanks. I'll come in.

Assistant: All right. Bye.

Customer: Bye.

d

Assistant: Hello, can I help you?

Customer: Hi. I'm looking for some large A3 size envelopes. Do you have any?

Assistant: Yes, we do.

e

Assistant: Hello?

Customer: Hello. Do you sell computers? Assistant: No, I'm afraid we don't. Sorry.

Customer: That's OK. Bye.

(d = American)

- a Oh, hello. Yes, er... Do you repair computers?
- b The price is a bit high. Can you give me a discount?
- c Oh, and one more thing. Do you charge for delivery?
- d It's very urgent so could you send it by special delivery, please?
- e I need it quite soon. When can you deliver?

(Speaker = Indian)

- 1 It's free if you live locally, otherwise we charge £20.
- 2 The next delivery will go out on Friday. Is that OK?
- 3 Yes, of course. It'll be £15 extra, though.
- 4 Yes, we do. Bring it in and we'll take a look at it.
- 5 I'm sorry. That's the best price we can offer you.

12

Customer: Hello. Do you sell A3 paper? Assistant: Yes we do. We sell all sizes of paper.

paper.

Customer: I'd like to order three boxes of A3, please.

Assistant: Certainly, Three boxes, Anything else?

Customer: No, that's everything. Can you deliver?

Assistant: Yes, we deliver free of charge.

f-i = American

- a Can you deliver this next Wednesday?
- b Could you please reduce the price?
- c Could you send this by airmail?
- d Can you repair this computer?
- e Can you keep this for me until Tuesday?
- f Could you deliver this next Saturday?
- g Can you give me a discount?
- h Could you send this by airmail?
- i Can you repair this photocopier today?
- j Can you keep this for me until Wednesday?

(Nihar = Indian)

Assistant: Hello, Hadley Office Supplies.
Nihar: Hello. I'd like to order some office furniture, please?

Assistant: OK. Do you have an account with us?

Nihar: Yes. ABS Printers.

Assistant: Let me see ... ABS Printers. Yes, that's fine. Erm, what items did you want to order?

Nihar: Two large desks. I think the catalogue number is 3743.

Assistant: 3743 ... large desk ... That's right. They're £175 each. Two of those, you say?

Nihar: Yes. Thanks.

Assistant: Anything else?

Nihar: Yes, a chair. It's number 984a. Assistant: Just a moment ... 984a ... Ah yes. One executive chair, £78?

Nihar: That's right.

Assistant: OK. That's ordered for you. Is that everything?

Nihar: Yes, that's it.

Assistant: OK. So that will be £502.90, including VAT.

Nihar: Could you deliver on Friday? Assistant: Yes, no problem.

Nihar: Great. Thanks a lot.

(Emily and Tom = from New Zealand)

Emily: So, which one do you think is better, Tom?

Tom: Well, the T150's cheaper ...

Emily: Yes, but it's very big.

Tom: And the X80's quicker, isn't it?

Emily: Hmm. That's true. But it's the wrong colour. I don't like black.

Tom: So, which do you want to buy? Come on. Make your mind up!

Emily: OK. I think I'll get the T150.

118

- a Do you want the blue one or the black one?
- b Do you want to pay by cash or credit card?
- c Would you like the T150 or the X80?
- d Do you want to order one or two?
- e Is the delivery date the 5th or the 6th?

Umik:13

(Operator and Jennifer = American)
Operator: Thank you for calling Denco
Computing. Paul speaking. How may I
help you?

Jennifer: Hello. Hi, it's Jennifer Ratby here.

Can I speak to David Henshaw, please? Operator: Hold the line. I'll put you through.

David: Good afternoon. This is David Henshaw.

Jennifer: David? Hi, it's Jennifer Ratby here.
David: Oh, hello Jennifer. What can I do
for you?

Jennifer: It's about the contract. When do you think it will be ready?

David: I'll send it tomorrow. Is that OK with you?

Jennifer: Sure. Thanks a lot. Say, is Charles there? I need to talk to him about next year's prices.

David: I'm afraid he's out of the office at the moment.

Jennifer: How about Kevin? Is he in? I need to arrange a meeting.

David: Yes, but he's on another call right now. Would you like to leave a message?

Jennifer: Could you ask him to call me back when he's free?

David: No problem. Thanks for calling.

(a = Chinese; b = American;

d = South African)

- a Can you say that I called. My name's Shuang Liang.
- b And tell him I'll call on the seventeenth
- c So it's next Friday and not the one after that that I need the report by, you see.
- d This is Mr Pieterse speaking.
- e Please say the systems analysis is nearly finished.

118

- 1 /ei/ /i:/ /e/ /ai/ /ou/ /u:/ /a:/
- 2 abcdefghijklmnopqrstuvw xyz

20

- a My name's Henman. That's H-E-N-M-A-N.
- b My first name's Sophia. It's spelt S-O-P-H-I-A.
- c I'm Jonathon. That's spelt J-O-N-A-T-H-O-N.
- d This is Thomson here. That's T-H-O-M-S-O-N.
- e I'm Mary Anne. M-A-R-Y A-N-N-E.
- f B-R-A-D-S-H-A-W
- g N-A-V-Y-K-A-R-N
- h S-U-K-R-I-S-H-N-A
- i M-O-H-A-M-M-E-D
- j I-G-N-A-C-I-O

(Susan = American)

- a Hello, it's David Brown here. Um, I'm calling about the contract. I have a few questions and I think we should meet. I'm free on Friday so if you have time for lunch, let's say 12.45? Please call me to confirm. My number is 0207-9845-6109. Thanks. Bye.
- b Hello Geena? Are you there? It's Susan here from Accounts. Listen, I can't find your sales report for the Shelford project. Do you know where it is? I need it before the sales meeting at four this afternoon. Please call me as soon as you get this message. I'm on extension 790. Thanks!
- c Robert Macintyre here, that's M-A-C-I-N-T-Y-R-E, from Shell International. Richard Thomas suggested I speak to you about the new project you are working on for us. We need to talk about prices. Can you call me on 0190-456-0280 when you get this message? I'll be in the office until 3.15 this afternoon. Or you can reach me on my mobile after 6.30 this evening. The number is 07967-7635423. Thank you.

(b, d, g = American)

- a 020 7834 5633
- b 212-490-3021
- c 020-8934-0251
- d 212-691-4078
- e 0161-310-4639
- f 01482-886-291
- g 810-5390-2681
- h 020-7344-1920
- i 02-2964-4930
- i 512-034-763
- k 011-336-5621
- 1 07978-462-0988

(b = Indian; d = Italian)

- a This is the voicemail for Peter Bradshaw. Please leave a message.
- b Hi, this is Sagar. Please leave a message and I'll get back to you.
- c This is Hadley Office Supplies. I'm afraid there's no one free to take your call at the moment. Please leave a message.
- d This is the voicemail for Maria Vestri.
 Please leave a message.

Umlkt14

(Amy = Chinese)

a Hello everyone, and welcome. My name is George Anderson and the purpose of this talk is to explain our new website.

- b Hello. It's great to see you all here today. I'm Amy Lee, and in this presentation I want to show you our marketing strategy for this year.
- c Good morning, everyone. Today I'm going to talk to you about the new ordering system we have here.

25

To start with I'll talk about the new computer program we are using. Then I'll explain how to search for a product. After that I'll show you how to order, and finally I'll tell you how to contact us if you have a problem.

126

OK, so now I'm going to show you how to order. Well, thanks to our new ordering system, it's very easy. First, type in the customer's name and address here ... Second, choose the product the customer wants to order from this list ... Third, select the quantity the customer wants ... and lastly enter your sales number. There, that's it!

127

OK, so that's how the new ordering system will work. We started developing it three years ago, and I hope you'll agree there are many benefits to using a new computer system like this one. When the system is ready, it will save everybody a lot of time. The new system will also be more efficient, and there won't be so many mistakes. It should save us money, too. So, in conclusion, this new ordering system will make all of our lives a lot easier. Thanks for coming. I hope you have found the talk useful.

(Amy = Chinese)

To sum up, sales this year are good, and they should continue to grow. Thank you very much for listening.

29

- a Hmm. I'm not sure I agree.
- b That's a very good point.
- c I don't think that's exactly right.
- d I couldn't agree more.
- e I think you may be wrong about that.
- f I think you're right.

(30)

Anna: What did you think of the presentation?

James: I liked it. I think it was very interesting.

Anna: Really? I don't agree. I think it was a bit boring.

James: Oh dear. Why do you think that?

Anna: Because there was nothing new in it.

(31)

- a Did you enjoy the talk?
- b I thought that was very interesting. What do you think?
- c I really enjoyed that presentation. How about you?
- d What did you think of the talk?
- e That was interesting, wasn't it?
- f I didn't think that presentation was very good. How about you?

Umit15

(Ana = Brazilian)

Ana: ... Erm, but because of the United Nations EFA programme, the situation for kids has got a lot better recently.

Philip: Uh, sorry, can you say a bit more about that please, Ana?

Ana: Sure. The UN have a special programme called EFA, which stands for Education for All, and one of its goals is to make sure children everywhere have free primary education.

Philip: I see. So that programme is for all countries around the world?

Ana: Yes, but this latest report is for Africa and Asia. It says there are 20 million more children in primary schools than there were around ten years ago.

(33)

- The biggest cause is lack of funding by some governments.
- b I think poor management is the biggest problem facing primary education.
- And so these unrealistic promises create false hope.
- d Many college students decide to drop out before they finish their studies.
- e It's interesting that girls do better at secondary education than boys.

(Kate = American; Teresa = Italian)

Sam: ... So, to sum up then, computers will definitely become more important in both what we learn and how we study. Now, are there any questions?

Kate: Yes, Sam. I have a question.

Sam: Go ahead, Kate.

Kate: I'd like to ask you about computers in schools. Do you think that computers will one day replace teachers in the classroom?

Sam: Well, in my opinion, no. There are some things you can't learn from computers.

Kate: I don't agree. If you ask me, everyone will learn at home, on a computer. There won't be any schools anymore! What do you think, Teresa?

Teresa: The idea it's interesting*, Kate, but I'm not sure I agree. I can't imagine a world with no schools. Children need to learn from each other, as well as from a computer!

Sam: That's a good point, Teresa. I agree.
There will always be schools because ...

O*Did you notice?

Notice that Teresa says *The idea it's* interesting. A native speaker would probably say *It's* an interesting idea.



- a There are too many exams.
- b Teaching is a very hard job.
- Exams are a good way of testing students.
- d Governments shouldn't tell teachers what to teach.
- e All parents should pay for their children's education.
- f Children should start school at the age of four.

(36

- a Do you think that the government should spend more on education?
- b Do you agree that education should be free to everyone?
- c Do you think children have the right to a good education?
- d Do you think that children should learn about politics at school?
- e Do you agree that schools should teach religion?
- f Do you think poor families should get money to send their children to school?

(37)

- A: ... So I think that tourism, although it has its benefits, basically it ...
- B: Sorry, do you mind if I interrupt?
- A: Can you wait a minute while I finish? So while tourism has its benefits, in many parts of the world it creates a lot of problems for local communities and the local environment.
- C: Can I say something here?
- A: Sure, go ahead.
- C: I think tourism brings a lot of benefits to a local community. For example, there are a lot of people who make money from tourism.
- B: Sorry, but can I make a point?
- A: Yes, of course.

B: A lot of the money from tourism doesn't go to the local people. It goes to large hotels and tour companies.

Umit16

(Yuri = Russian; Monika = German)
Yuri: Have you got your schedule for this term, Monika?

Monika: Yes, Yuri, I have. It's going to be quite hard!

Yuri: Really? What subjects do you take?*
Monika: I've got Culture Studies, on
Tuesdays and Thursdays at 8.30.

Yuri: Oh, 8.30! That's early. Do you have any classes after that?

Monika: Yes. Straight after that at 10 I have a class on Social Change.

Yuri: That sounds OK. Do you have the afternoon free?

Monika: Yes, but only Tuesdays and Thursdays. On Mondays, Wednesdays and Fridays I've got Language Development, at two o'clock.

Yuri: That sounds interesting. What other classes do you have?

Monika: I've got Education on Monday morning, at 9.40, and Communication Studies on Wednesdays and Fridays at 10.

Yuri: Wow. That's a lot of classes.

Monika: I know. I hope they'll be good!

◇*Did you notice?

Notice that Yuri says What subjects do you take? A native speaker would say What subjects are you taking?

(39)

- a Hello. Can I help you?
- b It starts next Monday, that's the fourth of September.
- c There are five classes a week.
- d Classes are on Monday to Friday, from nine till twelve.
- e They're in room 2A.

Secretary: It's Mr Price. OK? Bye.

(The speaker = American)
OK, now before you go I want to tell you about some special lectures this month. Dr Grimshaw will give a lecture on Study Skills in Room 173 on the 12th. That's Tuesday 12th in Room 173. I recommend that all new students attend this lecture. Also, on the 23rd, we have a guest speaker. Mr Collins from the British Council will be here to talk about Life and Culture in the UK. That's of interest to everyone so I recommend you all go to the Lecture Hall for that ... and on

the 26th you can hear Professor Kaminski from Moscow State University talk on The Future of Computer Languages. That should be a very interesting talk for any Computer Science students, and that's in the Theatre. I'll put full details of these events and some others on the Student Noticeboard so ...

(a = American; e = Australian)

- a OK, so for homework I want you to do the grammar and pronunciation exercises on page 28. Do this tonight, please, because we'll look at the answers tomorrow afternoon.
- b Over the weekend I want you to write a 2,000 word essay on Language and Culture, and give it to me first thing on Monday morning.
- c OK, so this week I want you to read five articles on Language Development. Here is the reading list. Please do this in time for the seminar on Wednesday 17th.
- d Right, listen everyone. The details of this term's assignment are on my website. We'll discuss this more next week, but basically I want you to work in groups of three to prepare a presentation on The Future of the English Language. As I say, all the information is on my website. The deadline for this is Monday 21st.
- e Homework is to prepare a one-minute talk. The title of the talk is How to be a successful language learner. We'll have the presentations next Friday, so make sure you're ready by then.

(Dr Gupta = Indian)

Mike: Dr Gupta. Dr Gupta: Yes?

Mike: Er, I'm sorry, but I don't think I can hand the mid-term report in on time.

Dr Gupta: I see. Why not?

Mike: I've been ill this week and I couldn't do any work. But I'm better now.

Dr Gupta: OK, so when do you think you can do it?

Mike: Well, I'll start today. I have the reading list. I'll go to the library this afternoon after class.

Dr Gupta: It will take you a bit of time to do all the reading. Well, what about next Friday?

Mike: You mean Friday 27th?

Dr Gupta: Yes. Can you do it by then? Mike: That should be OK. Thanks a lot.

Audioscript

(Dr Gupta = Indian)

Dr Gupta: It will take you a bit of time to do all the reading. Well, what about next Friday?

Mike: You mean Friday 27th?

144

- a Please hand this in by Wednesday.
- b I want you to complete the report by Friday 3rd.
- c Do you think you can finish by the end of next week?
- d I'll need this from you on Monday 17th.
- e OK, can you do it before lunchtime tomorrow?

- 7 a Can you ask Yolanda to call me?
 - b Tell Yolanda to call me asap.
 - c Sorry, but I want Yolanda to call me.
- 8 a You can't use the photocopier. I need to use it.
 - b Stop using the photocopier. I need to use it.
 - Please don't use the photocopier. I need to use it.
- 9 a Repair this photocopier.
 - b Would you repair a photocopier?
 - c Do you repair photocopiers?
- 10 a Shall I help you?
 - b I'll do it straight away.
 - c Let me do that for you.

Review2

- (3, 5 and 7 = American; 6 = Russian)
 - 1 Hello. Can I speak to Miss Jenkins, please?
 - 2 Could you repair this, please?
 - 3 I think that presentation was really boring.
 - 4 I don't like my Cultural Studies class this term.
 - 5 In my opinion parents should be more responsible for their children's education.
 - 6 Can you say I phoned? My name is Yuri Borzakovsky.
 - 7 When can you deliver?
 - 8 Let me show you the way.
 - 9 Would you like to leave a message?
- 10 What did you think of the talk?

(5 = Spanish)

- 1 a How are you?
 - b How about you?
 - c How do you do?
- 2 a It's not a problem. I'll do it soon.
 - b I'm sorry, but I'm afraid I haven't done my homework.
 - c I'm sorry I'm late.
- 3 a What do you mean exactly?
 - b Can you speak more slowly, please?
 - c I'm not sure I agree.
- 4 a Sorry, I need some help.
 - b Show me to the reception, please.
 - c Excuse me. Can you tell me where the reception is, please?
- 5 a Who are you?
 - b Hi, I'm Miguel. What's your name?
 - c Can I help you?
- 6 a Certainly. I'll find one for you.
 - b Let me show you the way.
 - c Do you want any help?

Answerkey

Umili: 1

Get ready to listen and speak

Your own answers.

A

- 1 Conversation a picture 2, Conversation b picture 1
- 2 I'm Samantha. My name is Vladimir Petrov. My name's Yoko Shirai.
- 3 Conversation b is more formal.
- 4 d Formal e Formal f Informal g Informal

В

Daniela is from Italy. She's a nurse. She lives in Rome. Joshua is from Canada. He's a sales manager. He lives in Vancouver. Shizuka is from Japan. She's a science teacher. She lives in Tokyo.

Focus on saying hello

- 1 a Oh, not too bad, thanks.
 - b Hi there. How are **things? Fine**, thanks.
 - c Good morning. **How** are you? I'm very **well**, thank you.
- 2 Conversation c is formal.

Sound smart

2 c 1 d 1 e 2 f 2 g 2

C

- 1 b 1 c 3 d 2
- 2 Your own answers. Possible answers:
 - b I'm looking forward to the weekend.
 - c Excuse me. Is anyone sitting here?
 - d Lovely weather today, isn't it?

D

- 1 They talk about the weather, sport and their home towns.
- 2 b do c married d children e job f weekend
- 3 Your own answers. Possible answers:
 - b I'm a teacher. c No. d No. e Yes, I do. f No, not really.
- 4 ask the same question
- 5 Your own answers. Possible answers:
 - b I'm a teacher. What about you?
 - c No. How about you?
 - d No. How about you?
 - e Yes, I do. What about you?
 - f No, not really. What about you?

Ξ

1 Oh yes. Oh really? That's interesting.

- 2 Your own answers. Possible answers:
 - b Oh, really? Where are you going?
 - c That's good. What job is it?
 - d That's interesting. What sports do you like?
 - e Oh, really? Who's playing?
 - f How amazing! Does he like it?

Focus on saying goodbye

- 1 a See b Good c Bye
- 2 Conversation b is formal.

Umit(2

Get ready to listen and speak

- Your own answers.
- Your own answers.
- jeans h a jacket c a shirt f shoes i shorts a a suit d a sweater e trousers g

A

- 1 a shirt and a jacket
- 2 b £20 c Yes (it's half price) d leather e Italy
 - f no g medium h £140
- 3 b looking c much d try e take
- 4 b C c C d S e C

Focus on singular and plural

b are c is d are e Are f are g is h is

B

- 1 Carlos shows he understands the assistant by saying 'Oh, right' and 'Oh, OK'.
- 2 b 1 c 4 d 2 e 3
- 3 a I'll take it. b I'll leave it.
- 4 Your own answers. Possible answers:
 - b Oh, right. OK, I'll take it. c Oh, OK. I'll leave it, thanks.
 - d Oh, right. I'll leave it, thanks. e Oh, right. I'll take them, then.
 - f Oh. OK. Good. I'll take them.

Sound smart

- 2 e How much is this hat?
 - f Are these shoes in the sale?
 - g Where's the cash desk?
 - h Can I pay by cheque?
 - i Do you have this shirt in medium?
 - j Where are the changing rooms, please?

Answer key

C

- b False (it costs £120) c False (it's made of wool)
- d True (from Paris) e False (Kumiko says 'It's a little expensive')
- f False (The stallholder says 'the normal price for that in the shops is three hundred quid') g True h False (The stallholder says 'cash only')

D

- 1 b 6 c 5 d 3 e 1 f 2
- 2 b \$40 c €50 d £16 e €70 f \$18
- 3 b \$19.90 c €189 d \$17.50 e £29.95 f €19

E

- 1 b Excuse me. Could you help me, please?
 - c Do you think you could help me?
- 2 5 Oh, OK. Can I try them on?
 - 1 Excuse me. Can you help me, please?
 - 4 Er, let me have a look. Here it is. They're £35.
 - 2 Yes, of course. How can I help?
 - 3 How much are these trousers? I can't find the price.
 - 6 Yes, of course. The changing rooms are over there.
- 4 Your own answers. Possible answers:
 - b Excuse me. Can you help me, please? What size is this skirt?
 - c Excuse me. Do you think you could help me? Have you got these in medium?
 - d Excuse me. Could you help me, please? Where are the changing rooms?
 - e Excuse me. Could you help me, please? Is this jacket in the sale?

Umlik 3

Get ready to listen and speak

- Your own answers.
- Your own answers.

A

- 1 b Customer c Waiter d Waiter e Customer f Waiter
 - g Customer h Customer i Customer
- 2 b 5 c 1 d 3 e 2
- 4 Your own answers. Possible answers:
 - b Yes, I am. Thank you.
 - c I'll have a green salad, please.
 - d I'll have fish and chips, please.
 - e Yes, please. I'll have the chocolate cake.

R

- 2 Your own answers. Possible answers:
 - b Can you tell me what Spaghetti Carbonara is, please?
 - c What's in the Mexican Chicken?
 - d Excuse me. What's Summer Fruits Pudding?

Sound smart

- 2 a UP b DOWN
- 3 b down c up d down e up f up g down
 - h down

C

- b Tomato soup c Chicken curry with rice d Fruit salad
- 2 b not very good, a bit too salty
 - c a bit too spicy, too hot, the rice is good
 - d delicious, fresh, a bit too sweet

Focus on words describing food

- 1 b soft c salty d tough
- 2 @ delicious, excellent, really tasty
 - @ all right, OK @ awful, not very good

D

- 2 Your own answers. Possible answers:
 - b How's your steak?
 - c Is the chicken nice? d What's the salad like?
 - e Is your spaghetti nice?
- 3 Your own answers. Possible answers:
 - b It's delicious! It's very tender, and quite spicy. The chips are really tasty, too.
 - c It's not very good, I'm afraid. It's a bit too sweet for me.
 - d It's all right. e It's excellent. It's really sweet and creamy.

E

- 1 a double cheeseburger with medium fries and a small coffee.
- 2 \$4.98.

Want4

Get ready to listen and speak

- Your own answers.
- Your own answers.
- Your own answers.

A

- 2 a I'd like you to meet, This is ...
 - b Nice to meet you. Pleased to meet you.
 - c Nice to meet you, too.
 - d Please call me ...
- 3 b Nice to meet you, too.
 - c Fine, thank you.
 - d Pleased to meet you, too.

В

- 1 b 2 c 5 d 7 e 6 f 1 g 3
- 2 2 h 3 c 4 b 5 d 6 e 7 g 8 a
- 5 b True c False (The lounge is opposite the kitchen.) d False (The toilet is at the bottom of the stairs.) e True f False (Abigail's room is opposite her parents' room.) g True h True

Sound smart

- 2 d It's a big room with a view of the park.
 - e Teresa picked up the bag and took it upstairs.
 - f We left our coats in the kitchen.
 - g I'd like a cup of tea, please.

Focus on modal verbs

- 1 b 1 c 4 d 2
- 2 b don't have to c have to d can't e can / have to f don't have to

C

- 1 2 bathroom 3 Paula's room 4 washing clothes
 - 5 using the phone 6 house key
- 2 a T (Anytime is OK.)
 - b T (Please go in at seven.)
 - c T (I'll wash your towels and sheets once a week.)
 - d F (You can do your washing on Sundays.)
 - F (You can use the phone for local calls but not international calls.)
 - f T (Please come back before midnight.)

D

- 2 Your own answers. Possible answers:
 - Is it OK if I turn up the heating?

Do you think I could go out with some friends tonight? Would you mind if I have a bath?

is it OK if I use the washing machine?

Do you think I could make a cup of tea?

- 3 Your own answers. Possible answers:
 - b Do you think I could have a shower?
 - c Would you mind if I make a cup of coffee?
 - d Is it OK if I turn up the heating?
 - e Do you think I could use the phone?

E

- 1 a great, fantastic, very friendly, really helpful, good fun
 - b quite good, OK
 - c terrible, not very kind, a bit boring
- 2 Your own answers. Possible answers:
 - b Meals with the family are great and really good fun.
 - c The family is very friendly and really helpful.
 - d The weather is fantastic!
 - e The school is OK. The classes are quite good.

Wmht25

Get ready to listen and speak

- Your own answers.
- Your own answers.
- b 5 c 7 d 8 e 2 f 6 g 1 h 3

A

- 1 In a post office: a, c, f, g In a bank: b, d, e
- 2 b bank account
 - c letter to Mexico
 - d cheque book
 - e balance
 - f parcel by registered mail
 - g letter by special delivery

B

- Proof of identity: passport, driving licence, ID card Proof of address: telephone or electricity bill, rental contract Other documents: letter from school/employer
- 2 take out money, pay in cash/cheques, have a cash card
- 3 b cash a cheque
 - c transfer some money to his savings account
- 4 b write her address on the back of the cheque c show his bank card

Focus on money

- 1 b send c order d cash e exchange f check
- 2 b 3 c 4 d 2 e 1

C

- 1 I'd like to a I need to c I want to b
- 2 b I'd like to withdraw \$400.
 - c. I have to send some money abroad.
 - d I'd like to open an account.
- 3 Your own answers. Possible answers:
 - b 1'd like to take out €200.
 - c I want to deposit \$400.
 - d I need to transfer £1000 to a bank account in Mexico.
 - e I want to open an account, please.

D

- 1 a send three postcards to France by airmail
 - b send a parcel to Poland by airmail
 - c send a letter to Japan
 - d send a letter to Australia by special delivery
- 2 a £1.50 b £11.70 c £3 d £6

Е

- 1 Customer c says Can I send this letter by airmail please? Customer b says How much is it to send this parcel by airmail? Customer c says How long will it take?
- 2 Your own answers. Possible answers:
 - b I'd like seven 72 pence stamps, please.
 - c How much will it cost to send three postcards to Italy?
 - d How much will it cost to send this parcel to South Africa by surface mail?
 - e I'd like to send this letter to Portugal by airmail. How long will it take?
 - f Can you weigh this for me, please? I need to send it to Canada. How much will it cost to send it by airmail?
- 3 Your own answers. Possible answers:
 - b No, it's not urgent.
 - c How long will it take by surface mail?
 - d OK. How much will it cost by airmail?
 - e How long will it take by airmail?
 - f OK. I'll send it by airmail.

F

- 2 a That's fine. Yes, that's OK.
 - b I'll think about it, thanks. I think I'll leave it, thank you.
- **3** Your own answers. Possible answers:
 - f I think I'll leave it, thank you.
 - g Yes, that's OK. Can I change £200 into dollars, please?
 - h OK. I'll think about it, thanks.
 - i That's fine. I'd like to change €200 into pounds.

Umitt6

Get ready to listen and speak

- Your own answers.
- Your own answers.
- b 5 c 7 d 8 e 2 f 6 g 1 h 3

A

- 1 a I don't feel very well. I've got a bad cough. Oh, dear. I'm sorry to hear that.
 - b What's wrong? My back aches. Ah, poor you!
 - c Are you feeling OK?

 Not really. I think I've got a cold.

 I hope you feel better soon.
- 2 asking about someone's health: What's the matter?, What's wrong?, Are you feeling OK? explaining a health problem: I've got a ..., My ... aches, showing sympathy: Oh dear. I'm sorry to hear that., Ah, poor you!, I hope you feel better soon.

\mathbf{B}

2 Your own answers. Possible answers to all questions:
Oh dear. I'm sorry to hear that.
I hope you feel better soon.
Oh dear. How awful.
Oh dear. Poor you!

Focus on giving advice

When you feel very ill you ... should see a doctor. should take some medicine. shouldn't continue to work. should go home and rest. To keep healthy you ... should drink lots of water. shouldn't smoke. should eat fresh fruit and vegetables.

should exercise regularly. shouldn't eat a lot of fried food.

C

- 2 Your own answers. Possible answers:
 - b What have you got for a headache?
 - c Have you got something for sunburn?
 - d What have you got for a cough?
 - e Have you got something for a cold?
- 3 Your own answers. Possible answers:
 - b Have you got something for a sore throat? OK. How many should I take?
 - c Yes. What have you got for a temperature? How often should I take them?
 - d Yes. Have you got something for a cough? OK, great. How much should I take?
 - e Yes. What have you got for sunburn? OK. How much should I use?

D

- Adli Zaid: Thursday, 10.30, Dr Brown Fernando Silva: Wednesday, 3pm, Dr Williams
- 2 I'd like to make an appointment, please.

Sound smart

- 2 problem important conversation patient temperature
- 4 Take regular exercise. I was ill a week ago. Can I make an appointment, please?

E

- 1 The expression they both use is So that's...
- 2 Your own answers. Possible answers:
 - b On Thursday afternoon if possible.
 - c Yes, that's fine.
 - d Your own name
 - e OK. So that's 4:30 on Thursday, with Doctor Park.

Focus on imperatives

- To make the positive imperative, you use the base form of the verb.
 - To make the negative imperative, you use *Don't* + base form of the verb
- 2 a Take b Don't go c Stay d Don't drink
 - e Use f Try g Don't work

F

- a 1 F 2 F (you should take one tablet twice a day) 3 T
- **b** 1 T 2 F (use it at night) 3 F (you should go again next week)
- c 1 F (the doctor doesn't think it's the flu) 2 T 3 T

Umi87

Get ready to listen and speak

- a 4 b 2 c 6 d 5 e 1 f 3
- b 3 c 4 d 1 e 2

A

- 2 a passport b pack your bags c checking d hand luggage e window
- 3 b Gate 17 c around 12.30

R

- 1 Da-Ho says *Here you are* and the check-in assistant says *Here you go*.
- 2 Your own answers. Possible answers:
 - b Yes, here you are.
 - c Yes, I did.
 - d I've got two bags.
 - e Yes, I've got one piece of hand luggage.
 - f No
 - g I'd like a window seat, please.

C

- 1 4 Where are you going to stay?
 - 2 What's the purpose of your visit?
 - 1 Where are you travelling from today?
 - 5 How long are you going to stay in the country?
 - 3 Do you have anything to declare?
- 2 a False (He's there on business.) b True c True
 - d False (He's going to stay at the Orlando Hotel.)
 - e False (He's going to stay for three days.)

D

- 1 a NO b YES c YES
- 2 Your own answers. Possible answers:
 - b Business.
 - c No, nothing to declare.
 - d At the Hilton Hotel.
 - e For two weeks.

E

- 1 Where can I hire a car?
 - Where can I find a bureau de change?
 - Where's the bus station, please?
 - How can I get to the city centre?
 - Can you recommend a good hotel?
- 2 Your own answers. Possible answers:
 - b Where can I find a bureau de change? / Where can I change some money?
 - c Where's the bus station, please?
 - d Where can I hire a car?
 - e Can you recommend a good hotel in the city centre?
 - f Where can I get a taxi, please?

Focus on locations

b 4 c 1 d 6 e 5 f 2

F

- 1 a 2 b 1
- 2 a Pleased to meet you. / May I take your bag? / Thank you very much.
 - b Hi. Great to see you. / I'll take your bag. / Thanks.
- 3 Conversation a is formal and conversation b is informal.

Get ready to listen and speak

- Your own answers.
- Your own answers.

A

- 1 b Receptionist c Guest d Receptionist
 - e Receptionist f Guest g Receptionist h Receptionist
- 2 b non-smoking rooms
 - c air-conditioned d breakfast e city centre
- 3 a €60 b Yes (all rooms are non-smoking) c Yes
- d No (it's €10 extra) e about two kilometres

B

- 2 Thank you. It's a non-smoking room, isn't it?
 - 4 Good. And breakfast starts at six thirty, doesn't it?
 - 5 Yes, six thirty, that's right. Enjoy your stay.
 - 3 Yes, that's correct. All our rooms are non-smoking.
 - 1 Here's your room key. Your room is 254.
- 4 Your own answers, Possible answers:
 - b Breakfast is included, isn't it?
 - c It's on the first floor, isn't it?
 - d Dinner starts at eight, doesn't it?
 - e It's a single room, isn't it?
 - f It's got a shower, hasn't it?

Focus on making statements into questions

- b hasn't it? c isn't it? d isn't it?
- e hasn't it? f isn't it? g hasn't it?

C

- 1 a 2 b 4 c 1 d 3
- 2 Aiko: b, e, i Ulrike: j, c Rashid: a, d, h Marc: g, f

D

- The receptionist mentions: café, gift shop, restaurant, bar, fitness centre and swimming pool.
- 2 a False (it's from seven to ten) b True c False (it's on the third floor) d True e False (it's on the top floor)
- 3 2 f 3 b 4 e 5 c 6 a

Э

- 2 Your own answers. Possible answers:
 - b Sorry to bother you, but I asked for a room with a view, but this room has no view.
 - c I'm afraid that the air-conditioning in here doesn't work. I'm too hot.
 - d Sorry to bother you, but there's no tea or coffee in my room.
- 3 Your own answers. Possible answers:
 - a Sorry to bother you, but there's no hot water in my bathroom.
 - b Sorry, but I asked for a room with a bath and there is only a shower in this room.
 - c I'm afraid that the television doesn't work.
 - d Sorry, but the bathroom is dirty and the toilet won't flush.
 - Sorry, but I ordered a meal from room service an hour ago and I'm still waiting.

Uming

Get ready to listen and speak...

- Your own answers.
- o a 7 b 2 c 5 d 3 e 4 f 6 g 8 h 1

A

- 1 b How long does it take?
 - c What time's the next train?
 - d Which platform does it leave from?
- 3 b How much is it?
 - c How long does it take?
 - d What time's the next train?
 - e Which platform does it leave from?

B

- 1 a Edinburgh: 7.45, Platform 1 b York: 7.49, Platform 3
 - c Cambridge: 8.15, Platform 9 d Liverpool: 8.10, Platform 7
- 2 e 2 f 4 g 6 h 3 i 1 j 5
- **3** b 10.00am c 11.45am d 1.00pm e 2.30pm-4.00pm f 5.15pm

Focus on understanding the time

22 e 3 a 4 c 5 g 6 d 7 b 8 f

Answer key

C

- 1 a turn right
 - b You turn left and go past the bank. The subway's on the left.
- 2 d Tourist Information Office
 - e Cinema
 - f Modern Art Museum

Focus on giving directions

b Turn c past d on e far f miss

Sound smart 3 a On the right? c On Park Lane? e At four thirty? b On the corner? d On the left? f At nine forty-five?

D

- 1 Excuse me. I'm lost. <u>How do I get to</u> the Art Museum? <u>Can you tell me where the</u> Beach Hotel <u>is</u>, please?
- 2 b How do I get to the city centre?
 - c Where's the Tourist Information Office, please?
 - d Can you tell me where the hospital is, please?
- 3 Your own answers. Possible answers:
 - b Excuse me. How do I get to the train station?
 - c Where's the internet cafe, please?
 - d Can you tell me where the nearest supermarket is, please?
 - e Excuse me. Where's the Tourist Information Office?
- 4 Your own answers, Possible answers:
 - b You turn right into Broadway. You go along Broadway until you get to Hazel Street. Turn right into Hazel Street, then left into Bay Way. Then turn left again into Old Roman Way.
 - c You go along Station Road and turn right into Nether Street. Turn left into Oak Street and then turn right into Westway. Henry's Wine Bar is on the right.
 - d Yes. It's on the High Street. Go along Station Road and turn right into Market Street. Then turn left into Merton Street. That joins the High Street. Turn right onto the High Street. The supermarket is on the left, at the end of the High Street.
 - e From Station Road, you turn right into Broadway. Go along Broadway, then turn right into North Passage. You'll see the Tourist Information Office on the left.

Umi@10

Get ready to listen and speak

- b 3 c 6 d 5 e 4 f 1
- Your own answers.
- 0 b 3 c 4 d 1 e 2

A

- b museums c go shopping d temples e guided tour
- 2 2 a 3 e 4 c 5 b

Focus on there is/there are

- b There's a c Are there any d There are e Is there a
- f There are g Are there any h There's a

F

- 1 They mention: the Statue of Liberty, the Metropolitan Museum of Art, Central Park, Times Square
- 2 They decide to go to the Statue of Liberty, Central Park, and Times Square.

C

- 1 How about going to the Metropolitan Museum of Art? What about going to Central Park? Let's go there first.
- 2 1 c 2 b 3 a
- **3** Jim and Denise say: I'd rather not do that today. That's a good idea. That sounds great. That's fine with me.
- 4 Your own answers. Possible answers:
 - b Let's go to the Guggenheim Museum.
 - c What about seeing the Empire State Building?
 - d Let's go to the Metropolitan Museum of Art.
 - e How about looking round Central Park?
 - f Why don't we go to Times Square?

D

- 1 1 The Rocks 2 Sydney Opera House 3 the Botanic Gardens 4 Darling Harbour 5 the Aquarium
- 2 a 1 b 4 c 2 d 3 e 5
- **3** Bill and Julie say: How amazing! How beautiful! It's fantastic! It's huge!

Focus on adjectives

beautiful-ugly cheap-expensive quiet-crowded relaxing-stressful clean-dirty safe-dangerous lively-boring

2 Positive: wonderful fantastic marvellous great amazing Negative: terrible awful disappointing dreadful disgusting

E

- 1 The bus takes route C.
- 2 b False (He designed the building, and everything inside.)
 - c False (It was built as an apartment block and office building.)
 - d False (It was built between 1905 and 1910.)
 - e True
 - f True (It is still unfinished.)

F

- 2 Your own answers. Possible answers:
 - b The people are wonderful. They're very friendly.
 - c The night life is great. It's very lively.
 - d It's quite expensive.
 - e The hotel is a bit disappointing. It's quite dirty.
 - f There's a lot to see. It's a very interesting place.
 - g The beach is fantastic. It's very clean.
- 3 Your own answers. Possible answers:

Rome is really beautiful. The people are very friendly and there's a lot to see. The buildings are very old. The food is wonderful, and it's quite cheap. It's quite crowded and a little bit dirty, but it's a very interesting place. I love it!

Rowiew

Section 1

1 a 2 b 3 c 4 b 5 a 6 c 7 a 8 c 9 a 10 a Section 2

1 a 2 c 3 b 4 b 5 a 6 b 7 c 8 a 9 b 10 b Section 3

1 b 2 a 3 a 4 a 5 b 6 c 7 a 8 b 9 c 10 c Section 4

Your own answers. Possible answers:

- 1 That's a good idea. / That sounds great. / I'd rather not do that today. / I don't really want to do that.
- 2 OK. I'll pay by credit card.
- 3 I'll have steak, please. / I'll have the chicken, please.
- 4 It was fine, thanks. / It was great. / It was busy/boring.
- 5 Oh dear. Poor you! / I hope you feel better soon. / I'm sorry to hear that. How awful. / Perhaps you should see a doctor.
- 6 Yes, that's right. / That's correct.
- 7 Go along here and turn right/left. It's on the corner/opposite the train station.
- 8 How amazing! It's huge! It's fantastic! It's wonderful!
- 9 Oh really? Why's that? / Have you got any plans? / Are you doing anything special?
- 10 I'm here on business / holiday.

Umit11

Get ready to listen and speak

Your own answers. Possible answers.

The man might be saying Do you have a brochure? Have you got details?

The woman might be saying Here's a brochure. / Have you seen our brochure?

The man might be saying I've got a meeting with ... Where do I go?

The woman might be saying Follow me. Please come this way. The man might be saying How much is it? What features does it have?

The woman might be saying This is a popular model. / It's on special offer.

Δ

1 a 2 b 1 c 3

2 a / b / c x d /

3 b I'll c Shall I

B

- 1 |<u>'|</u>| give you a hand. Shall I help you?
- 2 Your own answers. Possible answers:
 - b Don't worry. Let me find another one for you.
 - c Yes, of course. It's over there. Shall I show you the way?
 - d That's OK. I'll get another one for you.
 - e Let me help you. Shall I take it to your car?

C

- b Meeting Room 4 c sales report d meeting at two o'clock e the key
- 2 2 b 3 e 4 a 5 c

- 3 b Chris bring this week's business report to John's office.
 - c Helen take store key to reception.
 - d Lisa meeting in Room 2 at three o'clock.
 - e George report is for Jan 3rd not 8th.

D

- 2 Your own answers. Possible answers:
 - b George wants you to send the sales figures to him.
 - c Mikael in the sales department wants you to phone him. He said it's urgent.
 - d Mr Lee wants you to meet him in the conference room at two o'clock. He said it's important.
 - e The production manager wants you to prepare a report for her.

E

- 1 a send an email to Helen. Tell her there's a meeting next Tuesday ...
 - b call David Green. Ask him to send the report
 - c ask Bob if he can come at five
 - d email John at head office. Ask him to come to next week's presentation.
 - e make six copies of the Clarkson file by lunchtime
- 2 b x c / d x e /

F

- 1 a Thanks very much for coming.
 - b Well, I hope to see you again soon. Have a safe journey.
- 2 Your own answers. Possible answers:
 - d OK. It was great to see you again. Thanks very much for coming.
 - e OK. I hope to see you again soon. Have a safe journey.
 - f Yes. Thanks very much for coming.

Unit12

Get ready to listen and speak

Your own answers.



- The callers mention: desks, photocopiers, printer cartridges, envelopes, and computers.
- 2 The company does not sell photocopiers or computers.
- 3 b discount c charge d special e deliver
- 4 2 e 3 d 4 a 5 b

Focus on some/any

b some c some d any e some

В

- 1 <u>Can you</u> find out the price, please? <u>Could you</u> call me when the order is ready?
- 2 5 No, that's everything. Can you deliver?
 - 2 Yes, we do. We sell all sizes of paper.
 - 6 Yes, we deliver free of charge.
 - 3 I'd like to order three boxes of A3, please.
 - 1 Hello. Do you sell A3 paper?
 - 4 Certainly. Three boxes. Anything else?

Answer kev

- Your own answers. Possible answers:
 - b Do you sell computers? Can you give me a discount?
 - c Do you charge for delivery? Could you deliver on Tuesday?
 - d Do you have any large envelopes? Can you send my order special delivery?
 - e Do you sell desks? Could you find out the price for me?
- 5 Your own answers, Possible answers:
 - b Hello. Can you give me some information about your prices. please?
 - c Hello. Can you come early today please? The office is very dirty.
 - d Could you book a room for Mr Matsumoto? He's coming tonight. Thanks a lot.
 - e Hello. We need some office furniture urgently. When can you deliver?

C

- 1 b Positive c Negative d Positive
- 2 b 4 c 3 d 1 e 2
- Your own answers. Possible answers:
 - g No, I'm afraid not. That's our best price.
 - h Sure. No problem. But it'll cost €12 extra.
 - Sorry, I'm afraid I can't. I can repair it tomorrow though.
 - Yes, that's fine. I'll keep it until 5pm.

large desk Quantity: 2 Catalogue no.: 3743 Price: £175 Executive chair Quantity: 1 Catalogue no.: 984a Price: £78 Total: 502.90 (incl. VAT)

Focus on adjectives

- 1 b small c expensive d inefficient e badly-made
- 2 large-larger-largest cheap-cheaper-cheapest easy-easier-easiest reliable-more reliable-most reliable efficient-more efficient-most efficient difficult-more difficult-most difficult

- 1 Emily buys the T150 (the bigger printer, on the left).
- 2 T150: Advantage: cheaper Disadvantage: very big X80: Advantage: quicker Disadvantage: the wrong colour

2 Your own answers. Possible answers:

3 Emily says: I think I'll get the T150.

The TriStar is more expensive than the Maxi. The screen is also smaller.

The Maxi's got a bigger screen than the TriStar, but the TriStar has more memory. The Maxi is quicker.

Umitt13

Get ready to listen and speak

- Your own answers
- Your own answers.

- 1 David c Kevin a. Charles b
- 2 a Paul is the receptionist. b tomorrow.
 - c He's out of the office. d He's on another call.
 - e. She asks him to call her when he's free.

Focus on telephoning

- 2 b calling c leave d hold e speak f put
 - g busy h call

B

- 1 b I'm afraid I didn't quite catch that.
 - c Sorry. How do you spell that?
 - d Can you speak a bit more slowly, please?
- 2 2 d 3 b 4 a
- 3 Your own answers. Possible answers:
 - b I'm afraid I didn't quite catch that. / Sorry. Can you repeat that,
 - c Can you speak a bit more slowly, please?
 - d Sorry. How do you spell that?
 - e I'm afraid I didn't quite catch that. / Sorry. Can you repeat that, please?

Sound smart

- 2 /ci/ a, j, k, h /i:/ b, c, d, e, g, p, t, v /e/ f, l, m, n, s, x, z /ai/ i, y /ou/ o /u:/ q, u, w /a:/ r
- 3 b Sophia c Jonathon d Thomson e Mary Anne

- 1 a 2 b 3 c 1
- 2 David Brown

wants to meet on Friday at 12.45 pm

Call 0207-9845-6109

Susan from Accounts

can't find my sales report (needs it before 4pm)

Call asap. Extension 790

Robert Macintyre from Shell International

Office: 0190-456-0280 (before 3.15 pm)

Mobile: 07967-7635423 (after 6.30 pm)

Sound smart

2 d 212-691-4078 e 0161-310-4639 f 01482-886-291 g 810-5390-2681

- 1 2 b, h 3 f, j 4 d, g 5 c, i
- 2 Your own answers. Possible answers:
 - b Hi. This is I'm phoning because we need to arrange a meeting. Please ring me back. My number is 0465-013-645. Talk to you later. Bye for now.

- c Hello. My name is I'm phoning to ask about your prices. Could you send me a brochure, please? My address is 45 Green Street, Manchester, MN1 6TR. Thank you. Goodbye.
- d Hello. It's I'm calling to tell you that I've finished the report. Please ring me back on my cell phone. The number is 07960 235648. Thanks a lot. Bye.

Umik14

Corready to listen and speak

- Your own answers.
- Your own answers.
- 1 Welcome 2 Introduction 3 Main section
 - 4 Conclusion 5 Questions and answers

A

- 1 George 2, Amy 3, Ben 1
- 2 b marketing strategy (for this year)
 - c new ordering system
- 3 b presentation
 - c talk

В

- 1 3 show you how to order.
 - 1 talk about the new computer program.
 - 4 tell you how to contact us.
 - 2 explain how to search for a product.
- 2 The signposts Mike uses are: To start with / Then / After that / Finally

Sound smart

2 After that I'll show you how to order, and finally I'll tell you how to contact us if you have a problem.

C

- 1 a First b Second c Third d lastly
- 2 a address b product / order c quantity d sales number

D

- 1 b False (when the system is ready, it will save ...)
 - c False (there won't be so many mistakes)
 - d True (it should save us money)
- 2 In conclusion ... Thanks for coming.
- 3 To sum up ... Thank you very much for listening.

E

- 1 b Agrees c Disagrees d Agrees e Disagrees f Agrees
- 2 b good point c don't think d agree e wrong f right.

Focus on giving opinions

- ⊗ a bit boring / not that good
- OK / all right
- @ really good / very interesting

F

- 1 b 1 c 1 d 2 e 2
- 2 4 Oh dear. Why do you think that?
 - 2 I liked it. I think it was very interesting.
 - 1 What did you think of the presentation?
 - 3 Really? I don't agree. I think it was a bit boring.
 - 5 Because there was nothing new in it.
- 4 You own answers. Possible answers:
 - b I think it was OK. c Yes, it was really good.
 - d I didn't enjoy it very much.
 - e Yes, it was very interesting. f Yes, I agree. It was a bit boring.

Umlik15

Got ready to listen and speak

- Your own answers.
- Your own answers.

A

- 1 The topic of the seminar is education.
- 2 a True b False (it stands for Education for All)
 - c True d True e False (there are around 20 million more)

B

- 2 In the seminar we hear: Can you say a bit more about that, please?
- 3 Your own answers. Possible answers:
 - b Could you go into more detail on that, please?
 - c Can you explain that, please?
 - d What do you mean exactly?
 - e Can you say a bit more about that, please?

C

- 1 Sam: b, e Teresa: d Kate: a, c
- 2 lagree.
- I don't agree.
 - I'm not sure I agree.

D

- 1 a Lagree completely. b Ldon't agree at all.
- 2 b 1 c 3 d 5 e 6 f 2
- 3 Your own answers. Possible answers:
 - b No, I don't agree. c Yes, I agree completely.
 - d No, I'm not sure I agree. e Yes, I think you're right.
 - f No. I don't agree at all.
- 4 Your own answers.

E.

- 1 a 1 b 2 c 1 d 2
- 2 Your own answers. Possible answers:
 - b Do you agree that education should be free to everyone?
 - c Do you think children have the right to a good education?
 - d Do you think that children should learn about politics at school?
 - e Do you agree that schools should teach religion?
 - f Do you think poor families should get money to send their children to school?

Answer key

- 3 Your own answers. Possible answers:
 - b Yes, I think it should. / No, I think people should pay.
 - Yes, in my opinion everyone has the right to a good education.
 No, I don't agree.
 - d Yes, I think they should. / No, in my opinion they shouldn't.
 - e Yes, I think schools should teach religion. / No, in my opinion they shouldn't.
 - f Yes, in my opinion they should. / No, in my opinion they shouldn't.

F.

- 1 a mind b something c point
- 2 a wait a minute b ahead. c course
- 3 b

Focus on Me too/Me neither

- 1 Me too. Me neither.
- 2 a After a positive sentence, you use Me too.
 - b After a negative sentence, you use Me neither.
- 3 b Me too. c Me neither. d Me too. e Me too.
 - f Me neither. g Me too. h Me neither.

Umit 16

Get ready to listen and speak

- Your own answers.
- Your own answers.

A

- 1 Monika is taking five classes this term.
- 2 Culture Studies / 8.30am / Tuesdays and Thursdays Social Change / 10am / Tuesdays and Thursdays Language Development / 2pm / Mondays, Wednesdays and Fridays

Education / 9.40am / Mondays

Communication Studies / 10am / Wednesdays and Fridays

Focus on prepositions

bon cat/in dat eat fon gin hat i in

В

- 1 b Which room is it in?
 - c How many classes are there a week?
 - d When are the classes?
 - e Who's teaching the course?
- 2 Your own answers. Possible answers:
 - b How many classes are there a week?
 - c When are the classes?
 - d Which room are they in?
 - e Who's teaching the course?
- 3 Your own answers, Possible answers:

The course starts on Monday the fourth of September. I've got five classes a week. They're on Monday to Friday, from nine till twelve. They're in room 2A, and Mr Price is teaching the course.

C

- 1 Dr Grimshaw / Study Skills / 12th / Room 173 Mr Collins / Life and Culture in the UK / 23rd / Lecture Hall Prof Kaminski / The Future of Computer Languages / 26th / Theatre
- 2 b Everyone should go to Mr Collins' lecture.
 - c Computer Science students should go to Prof Kaminski's lecture.

D

- 1 b Language and Culture
 - c Language Development d The Future of the English Language e How to be a successful language learner
- 2 b 2000 word c five d presentation e one-minute
- 5 b Monday morning c Wednesday 17th d Monday 21st e next Friday

E

b He's been ill c today d next Friday (the 27th)

Sound smart

- 2 You should make sure your voice goes up at the end of each phrase.
 - a By Wednesday? b By Friday 3rd?
 - c By the end of next week? d On Monday 17th?
 - e Before lunchtime tomorrow?

F

- 1 Mike says I'm sorry, but ... to apologize.
- 3 2 Yes, what is it?
 - 5 Would Friday be OK?
 - 1 Excuse me. Mr. Gaffrey?
 - 3 I'm very sorry but I haven't done the report yet.
 - 6 Yes, that's all right. But no later than Friday, please.
 - 4 I see. So when can you hand it in?
- 4 Your own answers. Possible answers:
 - b I'm really sorry, but I haven't done my project. Can I give it to you next Friday?
 - c I'm afraid I haven't done my homework. Would tomorrow be OK?
 - d I'm sorry, but I haven't finished my English project. Could I hand it in next week?
 - e I'm afraid I haven't quite finished my course work. Can I give it to you tomorrow?

Focus on asking for permission

- 1 b
- 2 b Would Monday be OK?
 - c Can I give my homework to you tomorrow?
 - d Could I hand in my project next week?

Review2

Section 1

1 c 2 c 3 b 4 a 5 a 6 c 7 b 8 c 9 b 10 b Section 2

1 b 2 b 3 a 4 c 5 c 6 a 7 a 8 c 9 c 10 b Section 3

1 a 2 b 3 b 4 c 5 a 6 b 7 b 8 a 9 a 10 b

Section 4

Possible answers:

- Sorry, that's the best price we can offer you. / Yes, we can give an extra 5% off.
- 2 OK, but only until then. / Yes, no problem.
- 3 Yes, thanks. That's very kind of you. / No thanks. I'm all right.
- **4** Yes, we deliver free of charge. / No, I'm sorry we can't. / Yes, we can deliver but we charge £10.
- 5 I'll give you a hand. / Let me help you. / Shall I help you?
- 6 It was a bit boring. / It was great.
- 7 Me too. / Really? I thought it was useful.
- 8 Sure, go ahead. / Yes, that's OK. / Can you wait while I finish? / Can I finish what I'm saying first?
- 9 Oh really? Why not? / I thought it was OK. / Me neither.
- 10 Yes, I'll try. / I think so. / I'm not sure. / No, I'm afraid not. Would next Monday be OK?



Listening & Speaking 1

with answers for self-study

Do you feel unprepared for everyday life in an English-speaking world? Then Real Listening & Speaking is just what you need.

You can develop the skills you need to feel confident while travelling, studying, at work or just chatting with English-speaking friends. Activities based around the themes of *Social and Travel* and *Work and Study* cover a range of everyday situations and really help you to feel sure of the English you're using in your daily life.

- Feel more confident speaking English and be sure of what you hear
 A range of tasks and learning tips based on real-life situations and texts will give you confidence in any situation.
- Check your progress
 A unit-by-unit checklist, based on the ALTE Can-do statements, lets you see what you have learned and feel proud of it!

This book also gives you:

- cultural notes, helping you to feel comfortable in the English-speaking world
- the chance to take your learning off the page and into your daily life, through extra 'real world' practice tasks
- extra tasks for pair and group work, giving you even more opportunities to get it right!

Teachers can visit the dedicated website at www.cambridge.org/englishskills to access complete teaching notes.

Cambridge English Skills series is specially designed for learners wanting to communicate confidently in English, and offers the flexibility to be used either in the classroom or for self-study.

Also available:

Real Listening & Speaking 1 without answers

Discover the other skills ...





You could also try:







